SEAMICO

รายงานประจำปี

Annual Report

Seamico Securities Public Company Limited บริษัทกลักกรัพย์ ซีมิโก้ จำกัด (มหาชน)



"The investor can find more information of the Company from Annual Report (Form56-1) from www.sec.or.th."



S.Wm

Suthep Wongvorazathe Chairman

Chaipatr Srivisarvacha Chief Executive Officer

ZMICO's 2015 Performance

Year 2015 was a very difficult year both in terms of stock brokerage business and direct investments. Our largest investment holding, KT ZMICO which is our brokerage and investment banking arm in joint venture with Krungthai Bank, generated a third lower profit facing a very intense competition landscape. In addition, our investment in Beacon which is our only exposure in the energy industry, suffered badly due to the big drop in oil prices. The company is undergoing a restructuring plan and will eventually emerge a much stronger and leaner company. Nevertheless, we took the advice of our auditor and made a full provision for this investment in 2015. Consequently, our consolidated net profit in 2015 dropped to Baht 59.62 million from Baht 158.14 million in 2014.

Fortunately, our asset management arm, Solaris, managed to turn the best performance on record in 2015 as it continues to penetrate its market niche against much larger rivals which are owned by big banks. In addition, we were able to successfully sell our Phuket land at a reasonable profit.

Our investment in Thanh Cong Securities J.S.C ("TCSC") in Vietnam continues to earn us meager profit and return due mainly to too many stock brokers for the current market volume. We will continue to find ways to change this. TCSC earned a profit of Baht 16.89 million in 2015 which is much higher than Baht 8.81 million in 2014, but still a very low rate of return.

In this year, we started to utilize our balance sheet by leveraging and investing these proceeds into short term investments to gain additional spread and improve our returns. We also invested in Advance Finance PLC who is one of the few companies in Thailand with finance license, and who is expected to get a listing soon in the SET.

Given the current weak economic condition in Thailand and a general rise in banks' non-performing loans, the board decided to set up the Lumpini Asset Management Company which is to operate in distressed



asset management businesses. We will focus mainly on acquiring retail NPLs with mortgages, and will work with strategic partners to manage these distressed assets. We expect to gain proper licenses and start operating in year 2016.

KT ZMICO

The securities industry in 2015 faced intense competition with additional new online brokers who started very large discounts for stock trading. Although this year's average market trading volume was not much different than year 2014, but the price pressure has negatively affected all brokers' revenue and ultimately their profits. Worse yet, the SET was moving mostly sideway and ended the year in negative territory which did not yield much opportunity for us to profit from our trading investments. Fortunately, we were able to float many IPOs before the market started to move south in the final quarter.

Our stock brokerage business ended the year with market share of 2.80% at average commission rate of 0.167% (industry average was 0.14%) which reflected the increasing competition from both new and established brokers. Interestingly, due to our high commission rates, we generated more brokerage income than many brokers who had significantly higher market share due to heavy discounting. We also underwritten over Baht 7,390 million of IPOs and sold over Baht 39,600 million of debt instruments. KT ZMICO ended the year 2015 with a net profit of Baht 208 million which was a drop of Baht 99 million, or 32% from Baht 307 million in 2014. Considering the fierce competition in 2015, this result was reasonable when many of our competitors were losing money. At the end of 2015, we managed over Baht 135,637 million of clients' assets.

Significant milestone for KT ZMICO for this year included the successful opening of our representative office in Ho Chi Min, Vietnam, and our joint venture company, KTZRH, being granted full securities licenses including stock brokerage and underwriting licenses for the Yangoon Stock Exchange in Myanmar.

SOLARIS

Solaris Asset Management grew its revenue to Baht 110.2 million in 2015 which was an increase of 91% from Baht 57.64 million in the previous year. Net profit correspondingly increased to Baht 36.69 million which is over 150% growth. We were able to come out with higher yielding income products which were very receptive by the market. Our AUMs increased to Baht 28,239 million from Baht 16,303 million which was a growth of over 73%.

Good Corporate Governance and CSR

The Company and its Board of Directors realize the importance of Good Corporate Governance and are committed to conducting all its businesses in compliance with good governance principles and guidelines. In 2015, we have won an "Excellent" rating for the AGM 2015 assessed by the Thai Investors Association. We also earned a "Very Good" rating for the Corporate Governance 2015 assessed by the Thai Institute of Director (IOD). We remain committed to keep our strong corporate value and to strive success in all our business units.

Our company and all our subsidiaries are highly focused on Corporate Social Responsibility throughout the year. In 2015, our activities include supporting the anti-corruption organization, providing financial support for the education and health of the under privileged, and promoting of meditation and well being.

We would like to express our sincere gratitude to all our hard working and dedicated employees and our shareholders for supporting us. We look forward to improving our successes in the near future and provide better returns to our shareholders.

Report of the Board of Directors' Responsibilities for Financial Statements

Seamico Securities Public Company Limited and its subsidiaries

The Board of Directors is responsible for the financial statements and the consolidated financial statements of the Company and its subsidiaries, which are reported in conformity with the generally accepted accounting principles of Thailand. These financial statements were prepared based on appropriate accounting policy with consistency, with adequate disclosures provided in the notes to the financial statements.

The Board of Directors has appointed an Audit and Risk Management Committee, which comprises of Independent Directors, to oversee the sufficiency and credibility of financial reports and evaluating the effectiveness of internal control and internal audit functions to ensure accurate, complete, adequate financial information and timeliness and prevention of frauds or any significant irregularities.

The Committee has expressed its opinions with regard to the stated matters in the Report of Audit and Risk Management Committee, which is presented in the annual report.

The Board of Directors is of the opinion that the internal control system of the Company is adequate and appropriate, and thus provides an assurance that the financial statements and consolidated financial statements of the Company and its subsidiaries including financial information for the year ended 31st December 2015 are reasonably reliable.

Chaipatr Srivisarvacha Vice Chairman and Chief Executive Officer

Audit and Risk Management Committee Report present in Annual Report 2015

Seamico Securities Public Company Limited

The Board of Directors of Seamico Securities Public Company Limited appointed an Audit and Risk Management Committee, which comprises of 3 independent directors as follows:-

- 1. Mr. Peter Emil Romhild Chairman
- 2. Ms. Phornpun Phornprapha Member
- 3. Dr. Tanasak Wahawisan Member

The Committee has the important responsibility to review the Company's financial reports in order to ensure their accuracy and that they comply with accounting standards and the sufficiency of disclosure, to review the appropriateness and effectiveness of the internal control and audit systems, to review the transparency of management and their compliance with the Company's policies and all applicable laws and regulations, as well as to provide advice concerning the appointment of the Company's auditor and the proposed audit fee.

The Audit and Risk Management Committee held 4 meetings with the management, the head of Accounting and Finance department, the head of Compliance and Internal Audit department and the Company's external auditor to review the quarterly and annual financial statements for 2015 and the disclosure of financial reports and notes to the financial reports, regular discussions and recommendations concerning problems that might result in a violation of the applicable laws and regulations, as well as the sufficiency of the internal control system.

Based upon the information provided to us, the Audit and Risk Management Committee is unaware of any instance which would lead us to believe that the financial reports have not been prepared in accordance with established accounting standards and fairly presented in all material respects.Connected transactions is undertaken with careful consideration of appropriateness and benefit to the Company.Furthermore, the Committee is of the opinion that the internal audit function, control system and risk management are satisfactory. We are unaware that significant laws and regulations have not been complied with in all material respects.

For 2016, the Audit and Risk Management Committee has proposed to the Board of Directors that Mr. Chavala Tienpasertkij, Mr. Permsak Wongpatcharapakorn, Dr. Kiatniyom Kuntisook, Mrs. Nisakorn Songmanee of Deloitte Touche Tohmatsu Jaiyos Audit Company Limited be nominated as the Company's auditors at the annual general meeting of shareholders.

On behalf of the Audit and Risk Management Committee,

(Mr. Peter Emil Romhild) Chairman, Audit and Risk Management Committee

Financial Highlights

SEAMICO

2015 2014 2013 **Total Assets** 3,500.71 2,639.53 2,606.00 Paid-up Share Capital 653.87 653.87 653.87 Total Shareholders' Equity 2,335.76 2,408.49 2,374.35 Securities Business Income 128.83 103.35 27.37 Securities Business Expenses 40.45 20.98 6.31 Net Income (Loss) 59.62 158.14 134.44 **Profitability Ratio** Gross Profit Margin (%) 68.60 79.70 76.94 Net Profit Margin (%) 23.96 62.09 67.17 6.70 Return on Equity (%) 2.49 6.57 **Efficiency Ratio** Return on Total Assets (%) 6.18 6.01 1.96 0.04 Asset Turnover (Times) 0.05 0.01 **Financial Policy Ratio** N/A* N/A* Liquid Assets to Borrowing (Times) 1.84 Earning Assets to Borrowing (Times) N/A* N/A* 3.09 Liquid Assets to Total Assets (%) 50.88 29.47 32.74 Earning Assets to Total Assets (%) 85.49 78.73 70.12 Debt to Equity (Times) 0.50 0.10 0.10 Payout Ratio (%) 70.14 87.70 99.55 **Others Ratio** Investment in Securities to Total Asset (%) 44.99 19.18 15.73 Net Capital Rule (NCR) (%) NA** NA** N/A** Per Share Book Value (Baht) 1.79 1.84 1.82 Earning Per Share (Baht) 0.046 0.121 0.120 Dividend Per Share (Baht) 0.09 0.05 0.09 Par Value (Baht) 0.50 0.50 0.50

Million Baht

* In year 2013 and 2014, The Company has no borrowing

** Since May 1, 2009, The Company has approved to temporary cease its operation on securities and derivatives business from the Securities and Exchange Commission, therefore the Company is not required to maintain its net liquid capital.

Board of Directors

		 6 Mrs. Phornpun Phornprapha Independent Director • Mamber of Audit and Risk • Management Committee
9	3 Mr. Pinit Puapan Authorized Director • Managing Director • Member of Investment Committee •	7 Dr. Tanasak Wahawisan Independent Director • Mamber of Audit and Risk • Management Committee
1Mr. Suthep Wongvorazathe Authorized Director • Chairman •Chairman of Investment Committee • Chairman of Nominating and • Compensation Committee	4 Asst. Prof. Pimol Srivikorn Director • Member of Investment Committee • Chairman of Corporate • Governance Committee	8 Mr. Peter J. Embin Independent Director • Mamber of Investment Committee • Member of Nominating and • Compensation Committee
2 Mr. Chaipatr Srivisarvacha Authorized Director • Vice Chairman • Chief Executive Officer • Member of Investment Committee •	5 Mr. Peter E. Romhild Independent Director • Chairman of Audit and Risk • Management Committee • Member of Nominating and • Compensation Committee	9 Mr. Jesadavat Priebjrivat Independent Director • Mamber of Corporate Governance • Committee

General Information

Name	Seamico Securities Public Company Limited
Address	287 Liberty Square Building, 18 th Floor, Silom Road, Bangrak, Bangkok 10500.
	 Type of Business Seamico Securities incorporated and resident in Thailand to do business in accordance with the Securities and Exchange Act B.E.2535. The Company converted the status to be a Public Limited Company in accordance with the Public Limited Companies Act on August 8, 1994 and was listed on the Stock Exchange of Thailand on March 17, 1995. The Company has developed securities business through KT ZMICO Securities Co., Ltd. (registered the change of its name from "KTB Securities Co., Ltd." on April 1, 2009) with Krung Thai Bank Plc. by transferring its business, operation system, staff and assets to KT ZMICO Securities Co., Ltd. and start operation under the name of KT ZMICO
	Securities Co., Ltd. since May 4, 2009. Such business transferred had been approved by the extraordinary shareholders' meeting No.2/2009 on March 20, 2009.
	The status of the Company after the transfer of business and margin loan accounts is to continue as a listed securities company which most business will be related to investment and have activity in securities business which is not competitive with KT ZMICO Securities Co., Ltd.
	The Company has temporarily ceased its operation on securities and derivative contracts business since May 1, 2009 which was approved by the Office of the Securities and Exchange Commission No. SEC.Thor. 701/2552.
Registration No	0107537002460
Home page	www.seamico.com.
Telephone	+66 2 624 6399
Fax	+66 2 624 6398

Number and type of paid-up shares

Paid-up shares	:	1,307,736,926 shares
Par value	:	Baht 0.50 each
Type of shares	:	Ordinary share

JURISTIC PERSONS IN WHICH THE COMPANY HOLDS SHARES EQUAL TO OR IN EXCESS OF 10%

Company Name	Address	Type of Business	Type of Share	No. of Issued Shares	No. of Shares Held	Investment Value (million baht)	Shareholding Percentage
<u>Subsidiary</u> Solaris Asset Management Company Limited	8 th Floor, 287 Liberty Square Building, Silom Road, Bangrak, Bangkok 10500 Tel. 0-2624-6300 Fax. 0-2624-6330	Mutual Fund Management	Ordinary	22,800,000	22,800,000	173.05	100
Lumpini Asset Management Company Limited	18 th Floor, 287 Liberty Square Building, Silom Road, Bangrak, Bangkok 10500	Purchasing or taking transfer of non- performing assets of financial institutions	Ordinary	2,500,000	2,500,000	25.00	100
Associate Company KT ZMICO Securities Company Limited *	16 th Floor, 287 Liberty Square Building, Silom Road, Bangrak, Bangkok 10500 Tel. 0-2695-5000 Fax. 0-2631-1709	Securities	Ordinary	259,127,200	128,801,600	1,244.10	49.71
Beacon Offshore Ltd.**	789/128 Moo 1, Nongkham, Sriracha, Chonburi 20230 Tel. 038-348-080 Fax.038-348-088	Marine and Subsea Intervention Service	Ordinary	14,806,000	2,768,206	69.99	18.70
Other Thanh Cong Securities Joint Stock Company	3 rd & 5 th Floor - Centec tower, 72-74 Nguyen Thi Minh Khai St., Ward 6, District 3, HCMC, Vietnam	Securities	Ordinary	36,000,000	6,796,500	156.02	18.88
BCEL Krungthai Securities Company Limited (invested by KT ZMICO Securities Company Limited)	7 th Floor, Stock Market Building, Khampaengmouang Road, Xaysettha District, Vientiane Capital, Lao PDR	Securities	Ordinary	1,000,000	300,000	115.52	30

Note: * In 2015, the Company purchased shares from another shareholder in the amount of Baht 4.69 million, the shareholding of the Company has increased to 49.71% (from 49.64% shareholding)

** In 2015, the associated company has increased share capital of Baht 43.06 million and the Company purchased additional shares of Baht 9.99 million from capital increased. As a result, the shareholding of the Company has decreased to 18.70% (from 19.05% shareholding)

OTHER REFERENCES

(a) Share Registrar Thailand Securities Depository Company Limited 93 Ratchadaphisek Road, Dindaeng, Dindaeng Bangkok 10400, Thailand Tel: +66 2 009 9000 Fax: 66 2 009 9991

(b) Auditor

- Mr. Chavala Tienpasertkit
 Certified Public Accountant (Thailand) No. 4301 and/or
- Mr. Permsak Wongpatcharapakorn Certified Public Accountant (Thailand) No. 3427 and/or
- Mr. Niti Jungnitnirundr

Certified Public Accountant (Thailand) No. 3809 and/or

Mrs. Nisakorn Songmanee Certified Public Accountant (Thailand) No. 5035

Deloitte Touche Tohmatsu Jaiyos Audit Co., Ltd. Rajanakarn Bldg., 25th, 26th, 28th Floor 3 South Sathorn Road, Yannawa Sathorn, Bangkok 10120 Telephone: +66 2 676 5700 Fax: +66 2 676 5757

(c) Legal Advisor

- Siam Premier International Law Office Limited 26th Floor of the Offices at Central World, No. 999/9 Rama I Road, Khwaeng Pathumwan, Khet Pathumwan, Bangkok 10330 Telephone: +66 2 646 1888 Fax: +66 2 646 1919
- Patanasith Law Office
 550/36 Soi Po-pun, Asoke-Dindaeng Road, Dindaeng, Bangkok 10310
 Telephone: +66 2 246 6061 Fax: 66 2 641 8267

Business Policy & Overview

In 2009, Seamico Securities Public Company Limited ("The Company") formed a strategic partnership with Krung Thai Bank Public Company Limited ("KTB") to jointly develop securities business under the name "KTZMICO Securities Company Limited" ("KTZMICO"). The Company acquired shares of KTZMICO since September 2008 for 48.81% of paid-up capital at Baht 864 million. The Company agreed to transfer its securities business, operating assets and employees, including the refinancing of accounts receivable credit balance to KTZMICO in May 2009. The Company has temporarily ceased its operation on securities and derivatives businesses from May 1, 2009 to December 31, 2011which was approved by the Office of the Securities and Exchange Commission as the letter No.SEC.Thor 701/2552. Subsequently, the Company was granted by the Office of the Securities and Exchange Commission to extend the suspension period for securities and derivative business operation until April 30, 2013. Consequently, the Company applied the approval system work flow of Investment Advisory Service under the existing securities business license to the Office of the Securities and Exchange Commission. The Company was granted by The Stock Exchange of Thailand to extend the recommencing its securities brokerage business operation to December 31, 2016 according to the letter No. BorSorChor.0020/2558 dated October 12, 2015.

Currently, the major businesses of the Company are related to investment on local and foreign securities businesses. And also, Greater Mekong Subregion (GMS) has been operated under controlling of associated companies as follows:

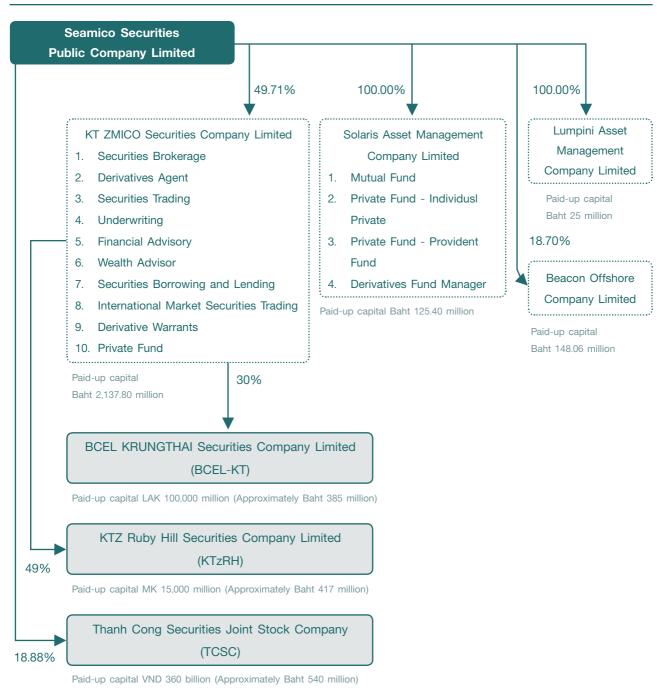
- Expand securities business in Vietnam by holding Thanh Cong Securities Joint Stock Company's shares as 18.88% of outstanding shares.
- Expand securities business in Greater Mekong Subregion (GMS)
 - Laos through accompanying KTZMICO with Banque Pour Le Commerce Exterrieur Lao Public to establish BCEL KRUNGTHAI (BCEL-KT); 30% of KTZMICO holding.
 - o Myanmar through accompanying KTZMICO with Ruby Hill Finance Company to establish KTZ Ruby Hill Securities (KTzRH); 49% of KTZMICO holding.
- Expand asset management business by holding 100% of Solaris Asset Management Company as of December 31, 2015.
- Expand investment in other business by holding
 - o 100.00% of Lumpini Asset Management Company which purchased, transferred, and managed foreclosed asset or non-performing asset (NPA) from other financial institution.
 - o 18.70% of Beacon Offshore Limited which services sale equipment for marine & offshore industries

Business Overview

Business operations of the Company and its subsidiary, and associate company are as follows:

- 1) Investment Advisory Business under Seamico Securities Public Company Limited.
- Securities Business under KTZMICO Securities Company Limited, BCEL KRUNGTHAI Securities Company Limited (BCEL-KT), KTZ Ruby Hill Securities Company Limited, and Thanh Cong Securities Joint Stock Company (TCSC).
- 3) Asset Management Business under Solaris Asset Management Co., Ltd.
- 4) Others

InvestmentSecurities BusinessAsset ManagementAdvisory Business



Others

Nature of Business

Consolidated Revenue Structure

	201	15	201	4	2013	
	Million Baht	%	Million Baht	%	Million Baht	%
Fees and Services Income						
Financial Advisory	-	-	-	-	-	-
Asset Management	108.94	43.78	56.29	22.10	14.12	7.06
Gain (Loss) on Securities Trading	8.29	3.33	37.21	14.61	6.87	3.43
Interest and Dividend Income	11.59	4.66	9.84	3.86	6.38	3.19
Share of Profit (Loss) in Associate	89.57	36.00	144.61	56.78	163.12	81.50
Gain on Asset Transferred to Associate	0.06	0.02	1.73	0.68	5.91	2.95
Other Income	30.39	12.21	5.00	1.96	3.75	1.87
Total Income	248.84	100.00	254.69	100.00	200.16	100.00

Type of Business

The Company restructured itself main business groups:

1) Investment Advisory Business

Focus on direct investment in Thailand and Greater Mekong Subregion to achieve a target return-on-investment.

2) Securities Business

Provide securities business under KTZMICO since May 1, 2009. KTZMICO was granted license by the Ministry of Finance and the Securities and Exchange Commission of Thailand (SEC) to engage in business activities related to the securities industry. As at December 31, 2015, KTZMICO encompasses 19 branches, with 8 branches in Bangkok and 11 branches in upcountry.

The Company has expanded its securities business to Laos through BCEL Krungthai Securities (BCEL-KT), BCEL-KT, a joint venture between BCEL bank and KTZMICO.

KTZMICO is definitely positioning to be "Gateway to Greater Mekong Subregion" and plans to offer financial service coverage into Vietnam, Laos, Myanmar and Cambodia. KTZMICO can penetrate the market and makes a relationship with Greater Mekong Subregion countries. It makes KTZMICO specialized in this region and has network in almost all countries.

In December 2015, the company has expanded its securities business to Myanmar through KTZ Ruby Hill Securities Company Limited ("KTzRH"), a joint venture between Ruby Hill Finance Company and KTZMICO.









3) Fund Management Business

Solaris Asset Management ("S-Funds") provides fund management services for clients both public and individual. As end of 31 December 2015, S-Funds have 68 funds under management including fixed income fund (20 funds), balanced fund (2 fund), taxes saving fund (3 funds) and private fund (43 funds), with total asset under management (AUM) of Baht 28,237 million.

4) Asset Management Business

The core business of the asset management company is purchasing or accepting transfer of non performing assets including their collaterals from financial institutions for the purposes of managing or reselling. At December 31, 2015, the Company is on the process of preparing the registration form to ask for the permission from Bank of Thailand to operate this business.



1. Investment Business

After transferring the securities business to KTZMICO, the Company transformed into a holding company and focused on direct investment business. Additionally, the Company's plan is as follows:

- Expand fund management and securities businesses into neighboring countries to capture the surging capital inflows into Greater Mekong Subregion. In addition to the Company's investment in Thanh Cong Securities Joint Stock Company (TCSC) in Vietnam in 2009, the Company expanded its securities business to Laos under BCEL-KT, a joint venture between KTZMICO and BCEL. As of December 31, 2010, KTZMICO held 30% of share capital (1 million registered shares, paid-up 30%, par at 100,000 kip) with an initial investment of Baht 33.93 million from paid-up capital of Baht 113.10 million. In November 2011, KTZMICO paid the remaining 70% of unpaid-up capital, making the total investment increase to Baht 115.52 million. BCEL-KT is one of the first two securities companies in Laos. In addition, in 2015, KTZMICO expanded its securities business to Myanmar through KTZ Ruby Hill Securities Company Limited ("KTzRH") holding by the portion of 49%, total investment cost of Baht 204.15 million. The Yangon stock exchange is planned to operate mid of 2016.
- Enhance the competitiveness and management efficiency of asset management business by purchasing all of the S-Funds's shares back from other shareholders. As a result, the Company holds 100% stake in S-Funds. In terms of business management, S-Funds initiated mutual funds business by selling high-yield financial instruments issued by high growth potential companies causing the total asset under management (AUM) to increase from Baht 16,303 million as of

December 31, 2014 to Baht 28,237 million as of December 31, 2015, equivalent to an increase of 73.20 percent from last year. As a result, S-Funds generated a profit of around Baht 36.82 million. In the future, the company has plans to increase its management efficiency higher than the past year.

Increase returns by seeking opportunities to co-invest in high growth potential business. The Company has created an investment committee, comprising of committee members who have well-knowledge in joint venture, to scrutinize and impose investment policies through investment division which searches for business opportunities and possibility of co-investment aiming to get the highest return with the lowest risk. The Company also diversifies the business risk by making a joint venture in a company whose management team has more than 20 years of experiences.

2. Securities Business

After the merger, KTZMICO's securities business can be divided into the following categories: Securities Brokerage

KTZMICO provides a comprehensive range of quality services to local and foreign clients both individual and institutional investors by highly experienced marketing officers and research teams giving investment advices on both fundamental and technical basis.

The types of services offered include:

- 1. Cash Accounts and Cash Balance Accounts.
- 2. Credit Balance Accounts.
- 3. Internet Accounts Securities trading via internet

KTZMICO provides useful information on its website, www.ktzmico.com, to help clients with their decision-making. KTZMICO developed many trading programs for investors such as Znet Xpress, Streaming and i2Trade. The trading programs enable clients to trade securities via Notebook, Tablet and Smartphone and supports Android, IOS and JAVA Phone operating systems. KTZMICO is also developing web base trading platform as an analysis tools such as Stock Simulation Program.

KTZMICO has been recognized as a market leader in providing institutions with broker-assisted, online, and direct market access trading of securities.

KTZMICO and Krung Thai Bank have continually participated in The Stock Exchange of Thailand (SET) campaign "One for All - A simple way to trade online via banks," which aimed at increasing convenience for internet banking. The campaign was a huge success, enabling KTB-investors to trade via www.ktb.com.

KTZMICO continually provides loan for clients which contribute to the increasing of KTZMICO's trading volume. As at end of 2015, KTZMICO's outstanding credit balance loan was Baht 3.6 billion decreased from Baht 4.2 billion as at end of 2014. This business of providing loans to clients has been financed by KTB, a major shareholder.

KTZMICO manages risks by reviewing credit lines in accordance with Risk Management's protocols. KTZMICO has a high level of quality control made possible by closely monitoring clients' trading transactions, limiting investment proportions and reviewing whether the clients should be called for more collateral. In case of a default payment, the operation services department will follow up so that payments are made in full.

Market Share

Million Baht	2015	2014	2013
SET & MAI Market Turnover	10,765,469	11,139,291	12,330,669
SET & MAI Market Turnover (exclude Proprietary Trading)	9,774,699	10,172,620	10,775,616
KTZMICO's Trading Volume	546,712	603,126	847,056
KTZMICO's Market Share (exclude Proprietary Trading)	2.80%	2.96%	3.93%
Rank	14	13	12

Market Turnover for 2015 was Baht 9,774,699 million; trading volume of KTZMICO was Baht 546,712 million, accounting for 2.80% market share.

Securities' trading volume and the percentage of the top 10 clients is shown below:

	2015		201	4	2013	
	Million Baht	%	Million Baht	%	Million Baht	%
Top 10 Securities Trading Clients	83,061	15.20	65,283	10.83	149,851	17.70

The majority of KTZMICO's clients are local retail investors who trade on cash basis. The proportion of client types is shown in the table below:

Clients Proportion	2015	2014	2013
Retail : Institution	92 : 8	92 : 8	86 : 14
Local : Foreign	95 : 5	95 : 5	88 : 12
Cash Account : Credit Balance Account	83:17	87:13	86:14

Policy on opening new accounts

KTZMICO has established a policy regarding to the opening of new accounts based on our "Know Your Client" principle. This involves providing significant and adequate information required from an applicant in terms of investment objective, investment risk knowledge, experience and investment history. In order to assess whether to approve a credit line, a client's financial status as well as settlement ability is examined in order to prevent or limit any loss that might occur. KTZMICO have delegated employees with the authority to approve loans subjected to a credit line's risk level. KTZMICO has also established a procedure to review credit lines on a regular basis to keep track of a client's trading and settlement history and to ensure that client data is kept up to date.

Derivatives Agent Business

After the merger in May 2009, KTZMICO started operating as a derivatives agent and offer all exchanged-traded derivatives products, namely,SET50 Index Futures, SET50 Index Options, Single Stock Futures, 50 Baht Gold Futures, 10 Baht Gold Futures, Sector Index Futures, Silver Futures, Crude Oil Futures including USD Futures.

	2015	2014	2013
No. of Contracts - TFEX	48,538,899	36,021,150	16,664,126
No. of Contracts - Company	3,972,358	4,245,819	1,779,260
Market Share	4.09%	5.89%	5.34%
Rank	9	4	5

In 2015, trading volume of KTZMICO was 3,972,358 contracts, accounting for 4.09% market share.

As KTZMICO emphasizes on expanding its investor base in the derivatives market, "Derivatives Department" was formed to educate investors. It provides variety of training courses related to derivatives instruments to its clients, employees and general investors and also regularly takes part as an educator in seminar events and conferences organized by TFEX. Moreover, KTZMICO also started publicizing its daily derivatives research papers for both fundamental and technical research.

Securities Borrowing and Lending

Securities Borrowing and Lending (SBL) has been growing in demand with the development of the securities market. KTZMICO provides the service as an alternative investment and also for clients to hedge against market fluctuations. KTZMICO serves as a principal for securities listed in the SET100 Index. In 2015, KTZMICO still plans to continually expand its KTB's customer base.

<u>Derivative Warrants (DW)</u>

KTZMICO began offering Derivative Warrants (DW) for the first time in December 2010. KTZMICO offered a total of 21 Derivative Warrants for 2015. As of February 29, 2015, there are 10 outstanding Derivative Warrants as the following:

Ticker	Total Issuance	Underlying	Last Trading Date	Exercise Price (Baht per	Conversion Ratio (unit of
	(units)		2410	share)	DW per
					Underlying)
CPAL18C1605A	20,000,000	CPALL	31 May 2016	46.00	16.00
DTAC18C1605A	20,000,000	DTAC	31 May 2016	63.251	24.32616
PTTE18C1605A	20,000,000	PTTEP	31 May 2016	67.617	24.14894
PTTG18C1605A	20,000,000	PTTGC	31 May 2016	50.787	19.53363
TPIP18C1605A	20,000,000	TPIPL	31 May 2016	2.30	1.25
AOT18C1609A	20,000,000	AOT	26 Sep 2016	320.00	100.00
BH18C1609A	20,000,000	BH	26 Sep 2016	205.00	67.00
KCE18C1609A	20,000,000	KCE	26 Sep 2016	70.00	22.00
MINT18C1609A	20,000,000	MINT	26 Sep 2016	30.00	9.00
TCAP18C1609A	20,000,000	TCAP	26 Sep 2016	34.00	9.50

Securities Trading

SEAMICO

KTZMICO invests and trades in securities with the objective of generating additional income and has a policy of investing in high-return securities. KTZMICO defines its policy in compliance with the SEC regulations, which cover important policies as follows:

- Policy concerning authorized persons for securities dealing.
- Policy on risk management.
- Policy on preventing conflicts of interest.
- Policy on compliance.
- Policy on proper capital allocation to each security.
- Policy on the investment objectives and expected return targets compared with benchmark returns.

In 2015, investments in securities were classified into three categories:

- Investments in equity securities including listed securities and unit trust to support securities business expansion, and hedging portfolio.
- 2) Investments in debt securities which have optimum returns issuance by Government and Corporate with a credit rating of BBB or higher in the short-term period (less than 6 months) as approved by the Executive Committee.
- 3) Investment in Private Fund to boost higher income.
- Underwriting Business

KTZMICO offers a full range of financial advisory services, including the sale of securities products. KTZMICO acts as a financial advisor and subsequently adopts the role of underwriter. KTZMICO joins with financial institutions and other securities companies in offering a variety of securities products, including government bonds, state enterprise bonds, common shares, preferred shares, debentures and convertible debentures. KTZMICO is actively engaged in the underwriting business and has extensive experience in the role of lead and co-underwriter, underwriter and selling agent.

Revenue from underwriting business as the following:

	2015	2014	2013
No. of clients	21	23	10
Underwriting Value (Million Baht)	7,389.87	9,053.45	1,866.95
Fee Charged (Million Baht)	102.24	124.27	19.15

Financial Advisory Business

KTZMICO offers a number of financial advisory services, including issuing equity instruments through initial public offerings, private placements, convertible debentures, rights issues and debentures with warrants, new listings on the SET and the MAI, mergers and acquisitions services, firm valuation, source of fund providing, business restructuring and other financial advisory services.



KTZMICO has been a member of M&A International Inc., the world's leading international M&A network with over 40 member firms worldwide, to broaden investment banking business. Currently, KTZMICO acts as a financial advisor in several M&A deals.

KTZMICO is positioning itself as the gateway to Greater Mekong Subregion. It already expanded its business to Laos through BCEL Krungthai Securities (BCEL-KT), a joint venture between BCEL bank and KTZMICO. It acts as the financial advisor to BCEL-KT and underwriter of EDL Generation, the first initial public offering in Laos. KTZMICO is confident that being able to establish a strong foothold in Laos marks the first step in realizing its goal as the gateway to Greater Mekong Subregion.

In addition, KTZMICO has received a securities license in Myanmar from the Government of Myanmar ("GOM"). KTZMICO was the only securities company from Thailand to win a brokering license and competed with one another on the basis of service. The company is being issued ahead of the launch of the Yangon Stock Exchange. It has expanded its securities business to Myanmar through KTZ Ruby Hill Securities company Limited ("KTzRH") holding by the portion of 49%, the joint venture of locally-owned Ruby Hill Finance Company

Revenue from financial advisory services is shown below:

Million Baht	2015	2014	2013	
Revenue	61.04	18.70	17.00	

Wealth Advisor

KTZMICO established wealth advisory services to serve clients in terms of wealth creation, wealth accumulation, wealth preservation and wealth distribution according to their financial objectives, status and expected return with an acceptable risk. KTZMICO provides one stop service to fulfill clients' financial goals through variety of financial products such as Equities, Fixed Income, Derivatives and Offshore Investments to ensure a diversified portfolio, with either direct investments or mutual funds. KTZMICO was a unit trust selling agent, before being approved by the SEC to be a selling agent for omnibus account.It currently covers 17 Asset Management Companies. At the end of December 2015, Asset under management was Baht 3,988 million. Moreover, KTZMICO continues acted as a participating dealer in ETF Fund.

Private Fund

In 2012, KTZMICO was approved by the Securities and Exchange Commission to operate private fund. With the cooperation and supports of KTB, a major shareholder, the business starts operating since the late of year 2012. At the end of December 2015, net asset value of private fund was Baht 214 million.

International Market Securities Trading

KTZMICO provides service on international market securities trading (offshore) with the objectives of seeking a better return than investing in the domestic market and to diversify risks. Currently, KTZMICO offers securities trading in several major securities markets such as the U.S., Hong Kong, and Singapore. In the past year, investors' response to the Lao Securities Exchange (LSX), and Vietnam's Stock

Exchange that is Hochiminh Stock Exchange (HOSE) and Hanoi Stock Exchange (HNX) has been overwhelming.

In addition to KTZMICO's efficient trading systems, KTZMICO also ensures the reliability and efficiency in the international settlements by appointing highly reputable global institutions as agent. This is to assure clients of KTZMICO's settlement capabilities that are on par with international practice providing high efficiency and security in offshore trading.

INDUSTRY OUTLOOK AND COMPETITION

Overall market in 2015 and 2016 outlook

The Thai capital and securities market remained tepid in 2015. The SET Index closed at 1,288.02 points at the end of 2015, down by 14% from 1,497.67 points at the end of 2014. The capital market was pressured by foreign sell-offs that continued from 2014. In 2015, foreign investors reduced their holdings of Thai bonds by Baht 108,050 million and heavily net sold in the Thai stock market as well as the MAI by Baht 155,631 million. The subdued market was caused by a slower-than-expected Thai economic recovery due to the drought, fragile exports following weak economies in the countries of trading partners, and lower commodity-related prices. Meanwhile, the anticipation of a Fed rate hike and the global economic slowdown were other factors causing continued capital outflows from emerging markets in 2015.

In 2016, the market may increase to a certain degree but market fluctuations will continue. The market should be driven by an expected domestic economic recovery and increasing state investment. However, SET Index gains may be rather limited given that the current index level is close to the long-term average and the Thai economic growth should come at a gradual pace. Meanwhile, the earnings projections for SET-listed companies are likely to be revised downward continuously. Major negatives to be watched in 2016 include: i) more severe than expected impacts of the drought compared to 2015; ii) sustained low and volatile commodity-related prices, especially in the case of oil prices; iii) the Chinese economic slowdown; iv) emergence of new risk in regard to the banking system in Europe, and v) concerns over global terrorism.

	Average market capitalization (Bt mn)	Growth rate YoY (%)	Total market turnover (Bt mn)	Growth rate YoY (%)	Average daily market turnover (Bt mn)
2006	5,251,270	11%	3,983,676	-2%	16,394
2007	5,897,591	12%	4,271,820	7%	17,436
2008	5,427,176	-8%	3,981,230	-7%	16,118
2009	4,684,108	-14%	4,428,979	11%	18,226
2010	6,901,687	47%	7,033,947	59%	29,066
2011	8,429,008	22%	7,191,481	2%	29,473
2012	10,102,932	20%	7,914,567	10%	32,304
2013	12,790,231	27%	12,330,669	56%	50,329
2014	13,401,318	5%	11,139,291	-10%	45,466
2015	14,125,607	5%	10,765,470	-3%	44,302

Market capitalization and market turnover

Source: Stock Exchange of Thailand (SET), The Securities and Exchange Commission (SEC), KTZMICO

The SET's average daily turnover stood at Baht 44,302 million in 2015, down 3% from Baht 45,466 million in 2014. Looking toward 2016, we expect the average daily turnover to be close to the level in 2015, with an anticipated range of Baht 43-47 billion as the economic recovery may continue at a gradual pace, with projected GDP growth of around 3.0% in 2016 vs. 2.8% in 2015. Drivers in 2016 may include short-term stimulus from the government as well as progress in regard to investment in megaprojects and strong growth in the tourism sector. Meanwhile, the export sector may continue to hinder economic growth. Exports are expected to show a contraction for the fourth consecutive year amid several external risks that are shaking investors' confidence, e.g., the Chinese economic slowdown, low crude oil prices and commodity-related prices, concerns over default risks in emerging markets and European financial institutions, geopolitical risks, etc.

There were 36 initial public offerings (IPOs) through the capital market in 2015 (i.e., 23 IPOs in the SET and 13 IPOs in MAI) vs. 37 IPOs in 2014 and 28 IPOs in 2013. For 2016, the number of IPOs may remain close to the figure in 2015 as the economy is projected to recover gradually.

In 2015, the investor mix in the SET remained quite close to what was seen in 2014, with retail investors constituting the biggest share at 59% of the total turnover vs. 62% in 2014. Meanwhile, the portions of brokerage firms' portfolios and domestic institutional investors remained unchanged at 9% each. On the contrary, the portion of foreign investors increased slightly to 22% from 20% in 2014. Finally, internet trading in 2015 continued to increase to 38% of total market turnover vs. 37% and 32% in 2014 and 2013, respectively, and we expect internet trading to continue growing.

Key market statistics

	2015	2014	2013
SET Index	1,288.02	1,497.67	1,298.71
Total market turnover (Million Baht)	10,765,470	11,139,291	12,330,669
SET	9,997,372	10,193,179	11,777,210
MAI	768,098	946,112	553,459
Average daily market turnover (Million Baht)	44,302	45,466	50,329
SET	41,141	41,605	48,070
MAI	3,161	3,862	2,259
Average daily market turnover (exclude proprietary trading)			
(Million Baht)	40,225	41,521	43,982
Average daily market turnover of proprietary trading			
(Million Baht)	4,077	3,946	6,347
Number of newly listed companies (IPOs)	36	37	28
SET	23	17	13
MAI	13	20	15
Internet trading value (Million Baht)	4,076,975	4,147,508	3,898,039
Internet trading/ total merket turnover (%)	38%	37%	32%
No. of brokerage firms offering internet trading	31	29	27
Total brokerage firms	37	34	33
Investor breakdown by types			
Retail investors	59%	62%	57%
Domestic institutional investors	10%	9%	8%
Proprietary Trading	9%	9%	13%
Foreign investors	22%	20%	22%
Total	100%	100%	100%

Source: Stock Exchange of Thailand (SET), The Securities and Exchange Commission (SEC), KTZMICO

Industry overview and competition

The overall market environment in 2015 indicated a big change in the industry as competition heightened, especially in terms of price competition. Two new brokerage firms opened during the year, namely ASL Plc or ASL (commencing operations in May 2015) and SBI Thai Online Co., Ltd (SBITO) (commencing operations in October 2015). The two new firms clearly positioned themselves as discount brokers employing low-commission fees and price cuts as their main strategies in a bid to lure client bases away from the current players. Note that in 2014, there was just one new brokerage firm called Land and House Securities Plc. and in 2013 three new players, namely AEC Securities, Asia Wealth Securities and Apple Wealth Securities, entered the market.

SBITO uses a very aggressive pricing strategy. With very low commission fee charges, the new firm presents itself as a 100% online broker highlighting the same standard as Japanese brokers. The firm benefits from significantly lower costs when compared with other brokerage firms as it employs no marketing and

research personnel. SBITO is a joint venture between the SBI Group (a leading Japanese financial firm holding the biggest market share in online securities and derivatives trading in Japan) and Finansia Syrus Securities and partners, with holding portions of 55% and 45%, respectively.

The competition in the market remained intense in 2015 and the competitive trend is likely to continue through 2016, especially with new players having adopted aggressive business strategies to attract clients from existing players as mentioned previously. Consequently, the market shares of most existing players dropped from the prior year. Meanwhile, brokerage firms' ability to broaden client bases and increase the number of new investors remained limited. It should be noted that over the past three to five years the expansion of brokers' revenue bases has occurred at a slow pace, with the largest portion of revenue continuing to come from brokerage fees (at 67% of total revenue in 2015 vs. the average of 70% in the past five years).

Performance of brokerage firms

In 2015, brokerage firms reported a combined net profit of Baht 8,638 million, down by 19% from the net profit of Baht 10,716 million in 2014. The earnings decline can be blamed mainly on the following factors. The first factor is that most brokerage firms booked big losses from investments in equity instruments in 2015 (vs. the large gain in 2014) as the capital market was very volatile and the SET Index was down by 14% year-on-year. Another reason is that total brokerage fees declined by 8% in 2015 as the daily market turnover dropped by 3% to Baht 44,302 million vs. Baht 45,466 million in 2014. Finally, the average commission rate (exclusive of brokerage firms' portfolios) decreased from 0.15% to 0.14%. While fee and service revenue in 2015 increased by 9% and derivatives income rose by 14%, these positive factors were insufficient to offset the aforementioned drawbacks.

The sector's average commission rate (exclusive of brokerage firms' portfolios) for 2015 dropped slightly to 0.14% from 0.15% in 2014 due in part to the increase in the portion of internet trading (i.e., from 32% of the total trading volume in 2013 and 37% in 2014 to 38% in 2015). The rate was also impacted by the intense competition, especially after the entrance of the two new brokers in 2015 as mentioned earlier. We believe the average commission rate will remain in a downtrend due to fiercer competition as well as the likelihood of continuing increases in the internet trading proportion in the long term.

Key financial ratios (%)	2015	2014	2013
Net profit (loss) (Million Baht)	8,638	10,716	14,630
Net profit growth (YoY)	-19%	-27%	73%
Net profit margin	20%	24%	29%
Return on equity (ROE)	9%	12%	18%
Average commission rate (excluding brokers' portfolios)	0.14%	0.15%	0.17%
Total operating costs to total revenue	74%	70%	63%
Operating costs to total revenue	60%	57%	51%
Personnel costs to total revenue	40%	38%	35%

Operating performance and key financial ratios

Source: The Securities and Exchange Commission (SEC) and KTZMICO

Brokerage firms' revenue structure	2015	2014	2013
Brokerage fees	67%	68%	71%
Investment banking fees and other fees	9%	7%	7%
Gain (loss) from investment and derivatives	6%	8%	8%
Interest and dividend income	8%	7%	6%
Interest income from margin loans	8%	7%	6%
Other income	3%	3%	2%
Total	100%	100%	100%

Source: The Securities and Exchange Commission (SEC) and KTZMICO

Provision of product or services

1. Source of Fund

Most of the Company's source of fund is from shareholders, Board of Directors' approved to issue bill of exchange at a maximum of Baht 1,500 million.

KTZMICO is granted loans of Baht 3,000 million in addition to other lending facilities from KTB, a major shareholder, to support credit balance. Also KTB supports call loan and bank overdraft. Moreover, the Board of Directors' approved to issue bill of exchange at a maximum of Baht 4,000 million and corporate bond at maximum of Baht 1,000 million. KTZMICO incorporates asset, liability and capital market risk factors in order to appropriately allocate capital in a way that is most beneficial to shareholders.

2. Financing Fund from Persons related to Management or Major Shareholders

The Company has no fund provided by persons related to Management or major shareholders.

3. Net Capital Rule (NCR)

The Company is not required to maintain Net Liquid Capital and NCR since the Company temporarily discontinued operating securities business.

For KTZMICO, its policy is to keep its NCR well above Securities and Exchange Commission's requirements. The SEC requires all securities companies to maintain the shareholders' equity at a minimum of Baht 100 million, along with maintaining a minimum net liquid capital of Baht 25 million in addition to the 7% net capital ratio. As at the end of 2015, KTZMICO had Net Liquid Capital of Baht 1,018 million with NCR ratio at 26% and total shareholders' equity of Baht 2,318 million.

3. Fund Management Business

Solaris Asset Management (S-Funds) currently holds 4 fund management licenses as follows:

1. Mutual Fund

S-Funds was granted a mutual fund management license under the securities and exchange act B.E. 2535 since January 8, 2007 (License No. 0009/2549) for managing all type of mutual funds under supervision of the Securities and Exchange Commission. The company had officially started up this business since May 10, 2007.

Mutual fund is an investment vehicle made up of a pool of funds collected from many investors for the purpose of investing in financial assets such as stocks, bonds, fund market instruments and similar assets. Mutual funds are operated by fund managers, who invest the fund's capital and attempt to produce capital gains and income for the fund's investors. A mutual fund's portfolio is structured and maintained to match the investment objectives stated in its prospectus. Mutual fund also requires having custodian or trustee in order to monitor and enforce the fund manager to act on behalf of unit holders and to follow the fund prospectus. Mutual fund is the juristic person that segregates from the fund management company, therefore, the company earnings and creditability may not reflect the investment performance or the creditability of the fund.

2. Private Fund: Individual Private Fund

S-Funds was granted a private fund management license (individual private fund) under the securities and exchange act B.E. 2535 since August 14, 2007 (License No. 0008/2550) for managing all type of private fund under supervision of the Securities and Exchange Commission. The company had officially started up this business since December 3, 2007.

Private fund is another investment vehicle that is made up by fund of individual or group of small investors for the purpose of investing in financial assets such as stocks, bonds, money market instruments and similar assets. Fund manager will be authorized to manage the fund on behalf of client and attempt to produce capital gains and income under the regulation by the S.E.C. and the fund investment policy.

3. Private Fund: Provident Fund

S-Funds was granted a private fund management license (provident fund) under the securities and exchange act B.E. 2535 since February 22, 2010 (License No. 0001/2555) for managing all types of provident fund under supervision of the Securities and Exchange Commission. S-Funds had officially started up this business since February 22, 2010. As of December 31, 2015, S-Funds has none of provident fund under management.

The provident funds are come from contribution gathering from employees and employers. The fund from employees called "savings" while the fund from employers called "contributions". The concept of provident fund is that the employers have to pay the contributions equal or greater than employees' savings. The provident fund is another kind of social welfare insurance for employees who have been employed by private sector and also regulated under the provident fund act.

4. Derivatives Fund Manager

S-Funds was granted a derivatives fund manager license under the derivatives act B.E. 2546 since July 13, 2007 (License No. 0009/2550) for being a fund manager to invest in derivatives instruments. However, S-Funds has not operated this kind of business yet.

In 2015, due to the low deposit rates, investors look for various choices of investment. At the same time, mutual fund industry has been developing its products and services to respond to the needs of investors. As a result, the industries' growth rate is high. As of December 31, 2015, mutual fund industry has asset under management (AUM) of Baht 4.65 trillion (an increase of Baht 0.38 trillion or 8.90% from last year). S-Funds has also grown substantially from last year. S-Funds' asset under management (AUM) has increased from Baht 16,303 million at the end of 2014, account for 0.38% of industry market share, to Baht 28,237 million at the end of 2015, account for 0.61% of industry market share. This is equivalent to an increase of 73.20% from last year.

	Mutual Fund Magement Fund Company	A	AUM (THB Million)		
		2015	2014	Change (%)	
1	SCB Asset Management	1,045,435.62	899,146.04	16.27	
2	Kasikorn Asset Management	993,751.42	948,066.48	4.82	
3	Krung Thai Asset Management Plc.	554,207.07	538,217.76	2.97	
4	BBL Asset Management	548,144.32	444,947.98	23.19	
5	Krungsri Asset Management	294,013.81	256,009.06	14.85	
6	MFC Asset Management Plc.	221,645.23	276,517.04	(19.84)	
7	TMB Asset Management .	216,698.64	195,194.27	11.02	
8	UOB Asset Management	206,565.90	190,314.86	8.54	
9	Thanachart Fund Management	154,793.11	152,679.99	1.38	
10	ONE Asset Management	73,060.54	85,243.36	(14.29)	
11	TISCO Asset Management	59,916.46	59,349.92	0.95	
12	Cimb-Principal Asset Management	54,086.64	27,306.21	98.07	
13	Land and House Fund Management	49,858.06	40,978.62	21.67	
14	Phatra Asset Management	45,259.44	35,727.22	26.68	
15	Aberdeen Asset Management	44,197.09	44,376.00	(0.40)	
16	Asset Plus Fund Management	37,502.71	30,967.00	21.11	
17	SOLARIS Asset Management	28,236.70	16,302.53	73.20	
18	MANULIFE Asset Management	8,861.63	8,992.13	(1.45)	
19	Bangkok Capital Asset Management	8,829.48	-	100.00	
20	Phiilip Asset Management	2,723.41	1,422.58	91.44	
21	Merchant Partners Asset Management	1,685.79	-	100.00	
22	Maybank Asset Management	817.73	759.22	7.71	
23	Siam Knight Fund Management	591.01	-	100.00	
24	Finansa Asset Management	-	21,292.21	(100.00)	
	Total	4,650,881.82	4,273,810.48	8.82	

Asset management industry comprises of 24 asset management companies, 12 companies are commercial banks' subsidiary, 6 companies are Securities Company's subsidiary and 6 companies are other financial institution's subsidiary. Notably, bank's subsidiary asset management companies gather 90.79% market share.

S-Funds sees the objections and limit ability to compete with bank's subsidiary competitors; therefore, we attempt to differentiate our business model from other asset management companies in general by positioning ourselves as fast-response to clients' needs, active fund management style and a leader in offering new mutual fund products. In 2014-2015, S-Funds delivered a very successful outcome by offering the high yield fixed income rollover fund for accredited investors (S.E.C. defined) with the name of "Privilege". Thus, we are proud to be part of the improved and expanded bill of exchange (BE) market, which is the crucial source of fund to support growth of

prime enterprises. For 2016, S-Funds will focus on finding investment opportunities by selecting high growth potential companies; hence, S-Funds can be part to further improve the bond market in the future.

For the distribution channel, S-Funds mainly sells our products through selling agents. As end of 2015, S-Funds has 27 selling agents consisting of 3 commercial banks (Land and House Bank and Kiatnakin Bank and ICBC (Thai)), 20 securities firms (KTZMICO Securities, Phatra Securities, AEC Securities, Capital Nomura Securities, Bualuang Securities, CIMB International Securities (Thailand), Asia Wealth Securities, KGI Securities (Thailand), Phillip Securities (Thailand), Krungsri Securities, Finansia Syrus Securities, AIRA Securities, Maybank Kim Eng Securities (Thailand), Finansia Syrus securities (Thailand), KTB Securities and Merchant Partners Securities and 4 licensed agents (LBDU: Limited broker, dealer and underwriter) (Wealth Magik Mutual Fund Brokerage Company, Hua Seng Heng Gold Futures Company), Advance Life Assurance and Infiniti Unit Investment Securities.

Provision of products or services

As end of 2015, S-Funds has 29 full-time employees including 3 fund managers, 7 marketing officers and other 19 functional employees. All of them are knowledgeable, competence and highly experience people in asset management field.

S-Funds has a careful investment process for all funds under management as fiduciary duty, in order to maximize return to our clients. Our investment decision making process is very systematic and reliable, i.e. top-down analysis including global and domestic economies, securities fundamental and technical analysis, company visits, management discussions as well as other regular investment researches by top tier securities houses.

Additionally, S-Funds has also set up the investment committee to cover securities selection and keep updating the quality of any securities in portfolio continuously, together with, the risk management committee who monitors all risks. S-Funds is also regulated by the SEC., so investors can do assure that we operate all business with the strictly corporate governance mind at all time.

4. Asset Management Business

Lumpini Asset Management Co., Ltd. is established for registration as an asset management to Bank of Thailand complied with the Emergency Decree on Asset Management Company B.E. 2541 and amendment.

1. Managing non performing loan transferred from the other financial institutions

The Company pays attention to debt restructuring with the customer in order to take the reasonable benefit to the Company and Debtors to help the honest debtors return to regular debtors.

2. Disposal of non performing asset

The company shall provide the effective system to dispose the non performing asset to treat the debtors fairly with the reasonable price and conditions to ease the debtors' burden and the maintaining cost of the company. For un-saleable NPA, the company also may lease to the other persons.

Market and Competition

The core business of the asset management company is purchasing or accepting transfer of non performing assets including their collaterals from financial institutions for the purposes of managing or reselling. So, Market and competition in this business also depends on the characteristics and the quantities of NPL.

At present, there are 35 asset management companies and can divided into 3 types.

- 1. The Government is major shareholder
- 2. The Bank is major shareholder
- 3. The independent company

Lumpini Asset Management Co., Ltd. is classified into type 3.

Because there are various types of NPL, Each asset management company limited may focus on the each NPLs they have competences and focus on only the NPLs of parent companies.

Provision of products or services

The company will acquiring non-performing loans (NPLs) from other financial institutions by auction and manage them through the process of debt restructuring negotiations to transform them to be regular assets for a short time and take advantage of this opportunity to benefit the economic system by considering the possibility of bidding, expected profit margin, possibility of debt collection, sources of fund and liquidity, the value of non performing asset and the value of collateral.

Main products or services of the company are consisted of

- Debt restructuring process is the voluntary agreements between debtors and creditors to determine new debt agreement such as;
 - 1.1 Lessening the payment condition such as reducing its debts, interest amount, interest rate or revising a payment plan.
 - 1.2 Converting debt-to-equity the company may converts a loan amount into equity shares and the company gets an equity position in exchange for cancellation of the debt.
 - 1.3 Selling the debtor's asset to the bidding market to reduce its' debt and to prevent the impairment of that asset.
 - 1.4 Other approaches: asset swap, loan to debtor.
- 2. Non performing asset's management

The company can sell the non performing asset to settle its debt or to complete its unfinished projects to improve the quality of assets and enhance its value including distribution channels to enhance the opportunity to sell these assets.

Risk Factors

Risk from subsidiaries

The Company has invested in three subsidiaries consisting of KT-ZMICO Securities Company Limited providing securities brokerage service, Solaris Asset Management Company Limited providing fund management services and Lumpini Asset Management Company Limited providing asset management services. Therefore, there were three principal risk factors of concern are

1. KT-ZMICO Securities Company Limited

The Company has core business in brokerage in securities and derivatives, securities and derivatives trading, debt trading and investment banking business. Consequently, its core revenues had been influenced by ability to manage strategic business to be achievement. In addition, external factors become essential such as economic fluctuations, political uncertainties, and money market and capital market movements as well as changes in regulation rules.

The Company has planned the strategies for expanding customer base, the transaction types and new investments to maintain our competitiveness and to stabilize the company income in the long term are the following:

- The company has expanded its investment banking business to foreign countries. The company was a financial advisor of BCEL-KT Securities Company Limited at Lao PDR and the company will expand the new business to Indochina in 2016 such as opening broker in the Yangon Stock Exchange from joint- venture with Myanmar partner.
- Cooperation between the company and KTB, the company has succeeded in expanding customer base and increasing income continuously.
- The company has issued Derivatives Warrants DW, which were listed on the Stock Exchange since the end of 2010 and arbitrage trading between financial instrument in the SET and TFEX. Including the development of the primary and the secondary bond market has enabled the company to expand income base in new business.
- The company has expanded to provide high net worth clients through transactions Private Fund Management which started business in 2013 from existing customer base of the company and KTB's customer.

2. Solaris Asset Management Company Limited

As a fund management company, the company derives its core revenues from mutual fund and private fund management. Hence, the main risk factors will impact on major income contributed by external factors such as market risk, interest rate risk, and foreign exchange risk related to changes in the economic situation and financial markets. Also, these factors may cause the net asset value under fund management will decrease and adversely affect the company's operating results.

Moreover, with facing an intensifying competition may affect the positioning of new Asset Management Company. Therefore, the Company plans to expand full coverage of distribution management and to provide new investment fund strategies in order to increase client satisfaction and align with acceptable risk management.

3. Lumpini Asset Management Company Limited

The company has the relavant risk relating to liquidity .Because in this business, Asset Management Company is required to pay the money after finish the bidding of NPL and after that the Company will manage its asset to maintain cash flow all the project's time. The problems relating to liquidity and operation's result may occur if the Company fail to manage the relevant procedures such as the due diligence process, bidding process, debt restructuring process, debt collection process, complain process and NPA management.

Shareholders

MAJOR SHAREHOLDERS (as at 30th December 2015)

	Name	No. of Shares Held	% of Paid-up Capital
1.	Thai NVDR Company Limited	103,955,446	7.95
2.	Mr. Suthep Wongvorazathe	100,000,000	7.65
3.	Quam Securities Company Limited A/C Client	51,632,154	3.95
4.	Ms. Sunsanee Wongvorazathe	50,043,100	3.83
5.	DBS Bank Ltd	50,000,000	3.82
6.	Mr. Chakrit Sakunkrit	43,131,200	3.30
7.	Mr. Prasart Mahagitsiri	39,749,800	3.04
8.	Khonburi Capital Co., Ltd.	33,600,000	2.57
9.	The Hongkong and Shanghai Banking Corporation Limited,	31,764,567	2.43
	Singapore Branch		
10.	Asst. Prof. Pimol Srivikorn	31,373,300	2.40
	Other	772,487,359	59.07
	Total	1,307,736,926	100.00

MAJOR SHAREHOLDER GROUP

No major shareholder group has significant influence over the Company's policy and management.

DIVIDEND POLICY

The dividend payment will be considered on the basis of the Company's profitability and liquidity and approval from the shareholders' meeting.

The Board of Directors will determine dividend policy of subsidiaries.

Management Structure (as at 31st December 2015)

1. BOARD OF DIRECTORS

	Name	Position
1.	Mr. Suthep Wongvorazathe	Authorized Director
		• Chairman
		Chairman of Investment Committee
		Chairman of Nominating and Compensation Committee
2.	Mr. Chaipatr Srivisarvacha	Authorized Director
		Chief Executive Officer
		Vice Chairman
		Member of Investment Committee
3.	Mr. Pinit Puapan	Authorized Director
		Managing Director
		Member of Investment Committee
4.	Asst. Prof. Pimol Srivikorn	Director
		Member of Investment Committee
		Chairman of Corporate Governance Committee
5.	Mrs. Phornpun Phornprapha	Independent Director
		Member of Audit and Risk Management Committee
6.	Mr. Peter J. Emblin	Independent Director
		Member of Investment Committee
		Member of Nominating and Compensation Committee
7.	Mr. Peter E. Romhild	Independent Director
		Chairman of Audit and Risk Management Committee
		Member of Nominating and Compensation Committee
8.	Mr. Jesadavat Priebjrivat	Independent Director
		Member of Corporate Governance Committee
9.	Dr. Tanasak Wahawisan	Independent Director
		Member of Audit and Risk Management Committee
	Mr. Somporn Sasiroj	Company Secretary
		Secretary to the Board of Directors
		Secretary to Investment Committee

SCOPE OF DUTIES AND RESPONSIBILITIES OF THE BOARD OF DIRECTORS

The Board of Directors shall perform their duties and carry on the business of the Company in accordance with the laws, the Company's objectives and the Articles of Association as well as the resolutions of shareholders' meetings, and shall also be authorized to engage in any activities as prescribed in the Memorandum or those related thereto.

The Board of Directors may assign one or more persons to carry out any activities on behalf of the Board of Directors. No authorization shall entitle the grantee to consider and approve transactions that may cause a conflict of interest between the grantee or any related person or interested person.

Directors Authorization and Limitation thereof

Mr. Suthep Wongvorazathe, Mr. Chaipatr Srivisarvacha, Mr. Pinit Puapan any two of these three directors signing together with the Company's seal being affixed.

ATTENDANCE RECORD IN 2015

In 2015, the Board of Directors met 5 times. Details of the attendance are as follows:

	Name	Meeting Attended
1.	Mr. Suthep Wongvorazathe	5/5
2.	Mr. Chaipatr Srivisarvacha	5/5
3.	Mr. Pinit Puapan	3/5
4.	Asst. Prof. Pimol Srivikorn	2/5
5.	Mrs. Phornpun Phornprapha	3/5
6.	Mr. Peter J. Emblin	5/5
7.	Mr. Peter E. Romhild	5/5
8.	Mr. Jesadavat Priebjrivat	5/5
9.	Dr. Tanasak Wahawisan	5/5

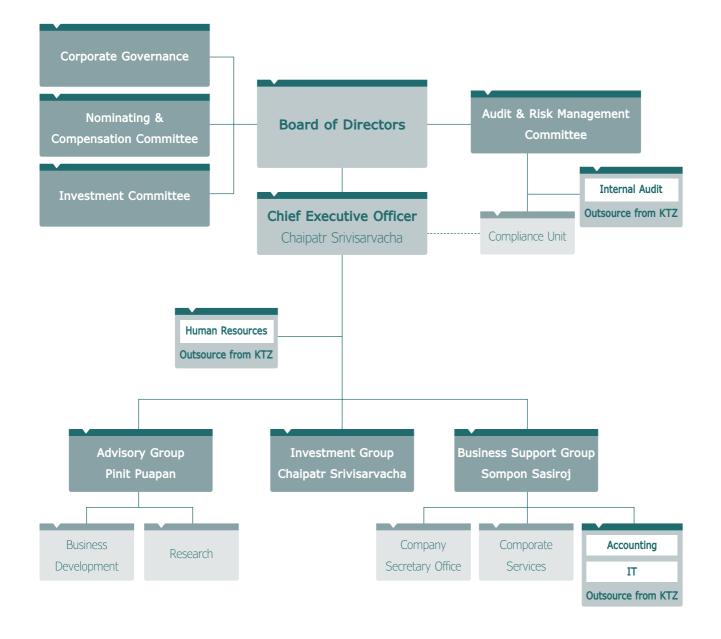
MANAGEMENT

1.	Mr. Chaipatr Srivisarvacha	- Authorized Director
		- Chief Executive Officer
		- Vice Chairman
		- Member of Investment Committee
2.	Mr. Pinit Puapan	- Authorized Director
		- Managing Director
		- Member of Investment Committee
3.	Mr. Somporn Sasiroj	- Company Secretary
		- Secretary to the Board of Directors
		- Secretary to Investment Committee
4.	Mrs. Banchit Chittanusart	- Chief Financial Officer
		Finance Control and Treasury Department
		KT ZMICO Securities Co., Ltd.
		(According to Service Agreement between Seamico Securities Plc.
		and KT ZMICO Securities Co., Ltd.)

2. COMPANY SECRETARY

Mr. Somporn Sasiroj has been appointed as the Company Secretary by resolution of the Board of Directors Meeting No. 8/2013 dated 23rd August 2013.

ORGANIZATION CHART (as at 31st December 2015)



DIRECTORS AND MANAGEMENT PROFILES

Mr. Suthep Wongvorazathe	
Position	- Authorized Director
	- Chairman
	- Chairman of Investment Committee
	- Chairman of Nominating and Compensation Committee
Age	67 Years
Date of Appointment	20 September 2013
Education	MBA, University of Wisconsin, U.S.A. (1971)
Training	Director Accreditation Program (DAP) (2005)
% of Shareholding	7.65%
Experience	
Company Group	
20 September 2013 - Present	- Chairman, Seamico Securities Plc.
8 November 2013 - Present	- Chairman of Investment Committee, Seamico Securities Plc.
12 February 2014 - Present	- Chairman of Nominating and Compensation Committee
	Seamico Securities Plc.
14 May 2014 - Present	- Executive Chairman, KT ZMICO Securities Co., Ltd.
22 August 2014 - Present	- Authorized Director, KT ZMICO Securities Co., Ltd.
26 February 2014 - 21 August 2014	- Non-authorized Director, KT ZMICO Securities Co., Ltd.
Other Listed Companies in the SET	
March 2003 - Present	- Chairman of Audit Committee and Independent Director
	Chumporn Palm Oil Industry Plc.
February 2007 - Present	- Chairman, Khonburi Sugar Plc.
October 2012 - Present	- Independent Director, The Bangchak Petroleum Plc.
15 June 2015 - Present	- Chairman, Executive Chairman, M.K. Real Estate Development Plc.
Other Companies	
24 June 2015 - Present	- Director, Banthat Thong Co., Ltd.
2011 - Present	- Authorized Director, New Corp Co., Ltd.
2009 - Present	- Authorized Director, Asia Kangnam Co., Ltd.
Other Past Experience	
2013 - 2015	- Authorized Director, The Mall Group
2010 - 2011	- Chairman of Executive Board, Export-Import Bank of Thailand
2009 - 2011	- Director, The Board of Investment of Thailand
2007 - 2010	- Chairman, Pacific Assets Plc.

Mr. Chaipatr Srivisarvacha

Position	- Authorized Director
	- Vice Chairman
	- Chief Executive Officer
	- Member of Investment Committee
Age	56 Years
Date of Appointment	18 April 2007
Education	MBA (Finance), Illinois Benedictine College (1984)
Training	- Director Certification Program (DCP) (2003)
	- Corporate Governance for Capital Market Intermediaries (CGI) (2015)
% of Shareholding	0%
Experience	
Company Group	
28 May 2007 - Present	- Chief Executive Officer, Vice Chairman, Seamico Securities Plc.
25 June 2007 - 8 November 2013	- Executive Chairman, Seamico Securities Plc.
8 November 2013 - Present	- Member of Investment Committee, Seamico Securities Plc.
1 May 2009 - Present	- Chief Executive Officer, KT ZMICO Securities Co., Ltd.
29 November 2011 - Present	- Director, Solaris Asset Management Co., Ltd.
August 2009 - Present	- Chairman of the Board and Executive Chairman, Thanh Cong Securities J.S
Other Listed Companies in the SET	
14 March 2011 - Present	- Independent Director, Precious Shipping Plc.
28 December 2015 - Present	- Chairman of the Board of Directors, Thaifoods Group Plc.
Other Companies	
28 May 2015 - Present	- Governor, The Stock Exchange of Thailand
Other Past Experience	
28 May 2012 - 27 May 2014	- Governor, The Stock Exchange of Thailand
19 June 2013 - 27 May 2014	- Member of Audit Committee, The Stock Exchange of Thailand
20 June 2012 - 19 June 2013	- Director, Thailand Futures Exchange Plc.
1 January 2013 - 19 June 2013	- Chairman, Derivatives Investor Protection Fund Committee
	Thailand Futures Exchange Plc.
2003 - 16 May 2013	- Independent Director and Audit Committee Member, Brooker Group Plo
11 November 2010 - 31 July 2012	- Independent Director, Evolution Capital Plc.
8 September 2010 - 3 November 2011	 Independent Director and Chairman of Audit Committee, Dhanarak Asse Development Co., Ltd.
31 January 2011 - 3 November 2011	- Chairman, DAD SPV Co., Ltd.
2004 - April 2009	- Independent Director, G Steel Plc.
3 July 2001 - 18 April 2007	- Independent Director and Audit Committee Member, Thanachart Bank F
1999 - 2003	- Independent Director, Pacific Assets Plc.
1999	- Director and Executive Director, Krung Thai Bank Pcl.

Mr. Pinit Puapan	
Position	- Authorized Director
	- Managing Director
	- Member of Investment Committee
Age	49 Years
Date of Appointment	30 January 2009
Education	- Advanced Management Program, Harvard Business School (2006)
	- MSC, Economics, London School of Economics (1990)
	- BA, Economics & Political Science, Tufts University (1989)
	- Certificate, Leader Program, Capital Market Academy (CMA 11) (2010)
	- Certificate, Advanced Security Management Program,
	The Association National Defense College of Thailand (ASMP 5) (2014)
Training	- Audit Committee Program (2004)
	- Director Accreditation Program (DAP) (2004)
	- Corporate Governance for Capital Market Intermediaries (CGI) (2015)
% of Shareholding	0%
Experience	
Company Group	
2 March 2009 - Present	- Authorized Director, Seamico Securities Plc.
3 July 2007 - Present	- Managing Director, Seamico Securities Plc.
8 November 2013 - Present	- Member of Investment Committee, Seamico Securities Plc.
28 May 2007 - 8 November 2013	- Member of the Executive Committee, Seamico Securities Plc.
21 May 2007 - 21 October 2008	- Authorized Director, Seamico Securities Plc.
28 October 2008 - Present	- Authorized Director, KT ZMICO Securities Co., Ltd.
28 October 2008 - 31 December 2014	- Managing Director, KT ZMICO Securities Co., Ltd.
28 April 2009 - Present	- Director, Solaris Asset Management Co., Ltd.
August 2009 - 29 March 2013	- Director, Thanh Cong Securities J.S.C.
2010 - 31 January 2012	- Director, BCEL-KT Securities Co., Ltd.
Other Listed Companies in the SET	
2002 - Present	- Audit Committee and Independent Director, Charn Issara Development Plc.
8 June 2015 - Present	- Non-authorized Director, CAT Telecom Plc.
22 December 2015 - Present	- Non-authorized Director, Srisawad Power 1979 Plc.
Other Companies	
2002 - Present	- Director, Thai Dairy Industry Co., Ltd.
2008 - Present	- Director, Ideas 1606 Co., Ltd.
2013 - Present	- Authorized Director, Veyla Cha Am Residences Co., Ltd
Present	- Authorized Director, Talon Holdings Co., Ltd.
2014 - Present	- Authorized Director, Mali Group 1962 Co., Ltd.

Mrs. Phornpun Phornprapha

Position	- Independent Director
	- Member of Audit and Risk Management Committee
Age	63 Years
Date of Appointment	18 April 2007
Education	Marry Mount College, U.S.A.
Training	Audit Committee Program (2008)
% of Shareholding	0.01%
Experience	
Company Group	
21 May 2007 - Present	- Independent Director, Seamico Securities Plc.
28 May 2007 - Present	- Audit and Risk Management Committee, Seamico Securities Plc.
Other Listed Companies in the SET	- None
Other Companies	
1977 - Present	- Director, Siam Motors Co., Ltd.
1979 - Present	- Managing Director, Thaworn Holding Co., Ltd.
1979 - Present	- Managing Director, Thaworn Estate Co., Ltd.
1980 - Present	- Managing Director, Thong Thaworn Pattana Co., Ltd.

Mr. Peter John Emblin	
Position	 Independent Director Member of Investment Committee Member of Nominating and Compensation Committee
Age	57 Years
Date of Appointment	26 February 2010
Education	- B. Bus., Fellow of the Financial Services Institute of Australasia
	- Fellow of the Thai Institute of Directors
Training	- Director Certification Program (DCP 153/2011) (2011)
	- Corporate Governance for Capital Market Intermediaries (CGI 9/2015) (2015)
	- Chartered Director Class (CDC 10/2015) (2015)
	- Diploma Director Certification Program (2012)
% of Shareholding	0%
Experience	
Company Group	
20 September 2013 - Present	- Independent Director, Seamico Securities Plc.
	- Member of Nominating and Compensation Committee,
	Seamico Securities Plc.
8 November 2013 - Present	- Member of Investment Committee, Seamico Securities Plc.
20 September 2013 - 13 November 2014	- Member of Corporate Governance Committee, Seamico Securities Plc.
18 March 2010 - 19 September 2013	- Director, Seamico Securities Plc.
11 November 2010 - 8 November 2013	- Member of Executive Committee, Seamico Securities Plc.
Other Listed Companies in the SET	- None
Other Companies	
April 2014 - Present	- Advisor, MBMG Corporate Solutions Co., Ltd.
Other Past Experience	
November 2008 - 31 December 2013	- Executive, Thai Strategic Capital Management Co., Ltd.

Mr. Peter Emil Romhild

Position	- Independent Director
	- Chairman of Audit and Risk Management Committee
	- Member of Nominating and Compensation Committee
Age	64 Years
Date of Appointment	27 April 2012
Education	EAC's Internal School, Copenhagen
Training	- Directors Accreditation Program (DAP) (2011)
	- Director Certification Program (DCP) (2012)
	- 3rd National Director Conference 2014 under topic "Improving Corporate
	Governance : Key to Advancing Thailand (2014)
	- Corporate Governance for Capital Market Intermediaries (CGI) (2015)
% of Shareholding	0%
Experience	
Company Group	
10 May 2012 - Present	- Independent Director, Seamico Securities Plc.
	- Member of Nominating and Compensation Committee,
0 March 0014 Descent	Seamico Securities Plc.
9 May 2014 - Present	- Chairman of Audit and Risk Management Committee,
10 May 2010 - 9 May 2014	Seamico Securities Plc.
10 May 2012 - 8 May 2014	 Member of Audit and Risk Management Committee, Seamico Securities Plc.
10 May 2012 - 20 November 2013	 Member of Corporate Governance Committee, Seamico Securities Plc.
10 May 2012 - 20 November 2013	- Member of Corporate Governance Committee, Seamico Securities Fic.
Other Listed Companies in the SET	- None
Other Companies	
April 2012 - Present	- Vice Chairman, ECCO (Thailand) Co. Ltd.
October 2013 - Present	- Executive Board Director, ECCO Tannery (Thailand) Co., Ltd.
	- Executive Board Director, PT ECCO Indonesia
	- Executive Board Director, PT ECCO Tannery Indonesia
Other Past Experience	
January - March 2012	- Advisor, Berli Jucker Pcl.
January 2007 - December 2011	- Sr. Executive Vice President, Berli Jucker Pcl.
January 2001 - December 2007	- Executive Vice President, Berli Jucker Pcl.

Mr. Jesadavat Priebjrivat	
Position	- Independent Director
	- Member of Corporate Governance Committee
Age	59 Years
Date of Appointment	10 May 2013
Education	- MBA, New York University, U.S.A. (1984)
	- MEA, George Washington University, U.S.A. (1980)
Training	- Role of the Chairman Program (ROCP) V. 2 (2011)
	- Corporate Good Governance for the Director & Executives of Enterprise &
	Public Organization V. 4 (2010)
	- Director Certification Program (DCP) V. 115 (2009)
	- Audit Committee Program (ACP) V. 1 (2009)
	- Change Management for Top Executive Program (GRID Thailand)
% of Shareholding	0%
Experience	
Company Group	
10 May 2013 - Present	- Independent Director, Seamico Securities Plc.
20 September 2013 - Present	- Member of Corporate Governance Committee, Seamico Securities Plc.
Other Listed Companies in the SET	
May 2011 - Present	- Chairman of Audit Committee, Trang Seafood Products Plc.
June 2010 - Present	- Chairman, Gratitude Infinite Plc.
May 2008 - Present	- Chairman of Audit Committee, Sansiri Plc.
Other Past Experience	
June 2010 - 2012	- Chief Financial Officer, CAT Telecom Plc.

Seamico Securities Public Company Limited

Assistant Professor Pimol Srivikorn

Position	- Non-authorized Director
	- Chairman of Corporate Governance Committee
	- Member of Investment Committee
Age	52 Years
Date of Appointment	20 September 2013
Education	- MBA, University of California at Los Angeles John E. Anderson, U.S.A. (1989)
Training	 Preparing to participate in training programs
% of Shareholding	2.40%
	2.1070
Experience	
Company Group	
20 September 2013 - Present	- Non-authorized Director, Seamico Securities Plc.
	- Chairman of Corporate Governance Committee, Seamico Securities Plc.
8 November 2013 - Present	- Member of Investment Committee, Seamico Securities Plc.
Other Listed Companies in the SET	
January 2013 - Present	- Independent Director and Chairman of Audit Committee, Nok Airlines Plc.
May 1993 - Present	- Chairman, Thailand Carpet Manufacturing Plc.
Other Companies	
January 1989 - Present	- Director, President Hotel and Tower Co., Ltd.
March 2007 - Present	- President, Taekwondo Association of Thailand
December 2011 - Present	- License Holder and School Director,
	Srivikorn School - Srivikorn Business School
January 2012 - Present	- Executive Director, Srivikorn Group Holding Co., Ltd.
March 2015-Present	- Chief Executive Officer, Scomadi Thailand Co., Ltd.

Dr. Tanasak Wahawisan	
Position	- Independent Director
	- Member of Audit and Risk Management Committee
Age	58 Years
Date of Appointment	28 April 2014
Education	- Graduate School of International Studies, University of Denver
	Ph.D. International Studies (1986-1988)
	- Graduate School of International Studies, University of Denver
	M.A. International Studies (1985-1986)
	- Department of Political Science, The Ohio State University
	M.A. Political Science (1980-1981)
	- Faculty of Political Science, Chulalongkorn University
	B.A. Political Science (International Relations) (1976-1979)
Training	- Directors Certification Program
	- Corporate Governance for Capital Market Intermediaries (CGI) (2015)
% of Shareholding	0%
Experience	
Company Group	
28 April 2014 - Present	- Independent Director, Seamico Securities Plc.
28 August 2014 - Present	- Member of Audit and Risk Management Committee, Seamico Securities Plc.
Other Listed Companies in the SET	- None
Other Companies	
16 April 2014 - Present	- Director, Advance Finance Plc.
2000 - Present	- Director and General Manager, Apollo (Thailand) Co., Ltd.
2006 - Present	- Founding Member and Lecturer
	Institute of Diplomacy and International Studies, Rangsit university

Mr. Somporn Sasiroj

Position	- Executive Vice President
Position	
	- Company Secretary
	- Secretary to the Board of Directors
	- Secretary to Investment Committee
Age	60 Years
Education	- MBA, University of Northern Washington, U.S.A.
	- MBA, Siam University
Training	- Directors Certification Program (2014) (DCP 186/2014)
	- BRP 11/2013 (2013)
	- CRP 6/2 (2013)
% of Shareholding	0%
Experience	
Company Group	
2011 - Present	- Authorized Director, Solaris Asset Management Co., Ltd.
2015 - Present	- Authorized Director, Lumpini Asset Management Co., Ltd.
23 August 2013 - 31 December 2015	- Executive Vice President, Seamico Securities Plc.
	- Company Secretary, Seamico Securities Plc.
	- Secretary to the Board of Directors, Seamico Securities Plc.
8 November 2013 - 31 December 2015	- Secretary to Investment Committee, Seamico Securities Plc.
23 August 2013 - 8 November 2013	- Secretary to the Executive Committee, Seamico Securities Plc.
Other Listed Companies in the SET	- None

Mrs. Banchit Chittanusart	
Position	Chief Financial Officer - Finance Control and Treasury Department (According to Service Agreement between Seamico Securities Plc. and KT ZMICO Securities Co., Ltd.)
Age	53 Years
Education	- Master Degree of Accounting, Thammasat University (1990)
% of Shareholding	0.000005%
Experience	
Company Group	
April 2009 - Present	 Chief Financial Officer - Financial Control and Treasury Department, KT ZMICO Securities Co., Ltd.
April 2004 - September 2008	- Executive Vice President - Finance, Account and Treasury Department, Seamico Securities Plc.
Other Listed Companies in the SET	- None
Other Past Experience	
October 2008 - March 2009	- Director, KTB Securities Co., Ltd.
February 1998 - March 2004	- Senior Director of Finance and Accounting Department,
	Government Pension Fund

Mrs. Banchit Chittanusart

DETAILS OF SUBSIDIARY AND ASSOCIATE COMPANY'S DIRECTORS

Company Name	Solaris Asset Management Company Limited
Location	287 Liberty Square 8th Floor, Silom Road, Bangrak Bangkok 10500
Type of Business	Asset Management
Date of Establishment	28 th June 2006

	Director	Position		
1.	Mrs. Siripen Sitasuwan	Chairman, Independent Director		
2.	Mr. Pinit Puapan	Authorized Director		
3.	Mr. Lertsak Polanun	Authorized Director		
4.	Mr. Somporn Sasiroj	Authorized Director		
5.	Mr. Chaipatr Srivisarvacha	Director		
6.	Mr. Pichai Yimjaipoonsup	Director		
7.	Mr. Praves Suttirat	Independent Director		
8.	Mr. Vuthichai Tumasaroj	Independent Director		
9.	Mr. Phuemphol Prasertlum	Independent Director		
10.	Mr. Suphan Settapanich	Authorized Director and Managing Director		

Company NameLumpini Asset Management Company LimitedLocation287 Liberty Square 18th Floor, Silom Road, Bangrak Bangkok 10500Type of BusinessPurchasing or accepting transfer of any non-performing assets including their
collaterals from financial institutions for the purposes of managing or reselling and
other relevant businesses as prescribed by the Law (After an approval from the
Bank of Thailand)

Date of Establishment

SEAMICO

1st December 2015

Director		Position
1.	Mr. Somporn Sasiroj	Authorized Director
2.	Mr. Chirayu Chueyam	Authorized Director
З.	Mr. Terapatr Mathanukraw	Authorized Director
4.	Mr. Lertsak Polanun	Authorized Director

Company Name	KT ZMICO Securities Company Limited			
Location	287 Liberty Square 16th Floor, Silom Road, Bangrak Bangkok 10500			
Type of Business	Securities			
Date of Establishment	30 th May 2000			

	Director	Position
1.	Mr. Kraithip Krairiksh	Chairman of the Board
2.	Mr. Suthep Wongvorazathe	Authorized Director, Executive Chairman
3.	Mr. Chaipatr Srivisarvacha	Authorized Director
4.	Mr. Kittiphun Anutarasoti	Authorized Director
5.	Mr. Pinit Puapan	Authorized Director
6.	Ms. Poonpat Sripleng	Authorized Director
7.	Mr. Chao Arunyawat	Director
8.	Mr. Vinit Samritpricha	Independent Director, Chairman of Audit Committee
9.	Mr. Prasith Wasupath	Authorized Director
10.	Mr. Udomsak Rojviboonchai	Director, Audit Committee Member

Company Name	Beacon Offshore Ltd.
Location	789/128 Moo 1, Nongkham, Sriracha, Chonburi 20230
Type of Business	Marine and subsea intervention service
Date of Establishment	5 th April 2004

	Director	Position		
1.	Mr. Claus Bent Jorgensen	Authorized Director, Managing Director		
2.	Ms. Viparwan Smanattanon	Authorized Director		
3.	Mr. Stuart Paul Walker	Authorized Director		
4.	Mr. Ole Ketil Teigen	Authorized Director		
5.	Ms. Naruemol Chanched	Authorized Director		
6.	Mr. Chirayu Chueyam	Authorized Director		
7.	Ms. Oraporn Lerdthuwanon	Authorized Director		
8.	Ms. Chanya Parnthong	Authorized Director		
9.	Mr. Kim Conrad Jorgensen	Authorized Director		

4. REMUNERATION FOR DIRECTORS AND MANAGEMENT IN 2015

1. Monetary Remuneration

Directors

Name	Responsibilities	Remuneration	
		Directors' Fee	Bonus*
1. Mr. Suthep Wongvorazathe	Authorized Director	690,000	612,670.07
	• Chairman		
	Chairman of Investment Committee		
	Chairman of Nominating and		
	Compensation Committee		
2. Mr. Chaipatr Srivisarvacha**	Authorized Director	-	-
	Chief Executive Officer		
	• Vice Chairman		
	Member of Investment Committee		
3. Mr. Pinit Puapan**	Authorized Director	-	-
	Managing Director		
	Member of Investment Committee		
4. Asst. Prof. Pimol Srivikorn	• Directors	325,000	391,581.63
	Member of Investment Committee		
	Chairman of Corporate Governance Committee		
5. Mrs. Phornpun Phornprapha	Independent Director	330,000	269,132.66
	• Member of Audit and Risk Management Committee		

Name	Responsibilities	Remuneration	
		Directors' Fee	Bonus*
6. Mr. Peter J. Emblin	 er J. Emblin Independent Director Member of Investment Committee Member of Nominating and Compensation Committee 		527,636.06
7. Mr. Peter E. Romhild	 Independent Director Chairman of Audit and Risk Management Committee Member of Nominating and Compensation Committee 	410,000	401,785.72
8. Mr. Jesadavat Priebjrivat	Independent DirectorMember of Corporate Governance Committee	300,000	296,343.54
9. Dr. Tanasak Wahawisan	Independent DirectorMember of Audit and Risk Management Committee	370,000	152,210.88
Resigned Directors		290,000	348,639.44
	Total	3,135,000	3,000,000

Note * Bonus of 2014 performance paid in 2015

** Two executive directors are not entitled to directors' remuneration.

Executive Directors and Management

Type of Remuneration	Remuneration (Baht)
Salary and Bonus	9,949,600

2. Other Remuneration

For 2015, the Company contributed Baht 647,640 for the management to the Company's provident fund.

Corporate Governance 2015

The Company and its Board of Directors realizes the importance of Good Corporate Governance is committed to conducting all its business in compliance with the good corporate governance principles and guidelines set by the Stock Exchange of Thailand (SET). In 2015, the Company received a "Very Good Grade" from the Thai IOD survey of good governance.

The Company has implemented several parts of the practice guidelines already such as allowing minority shareholders to forward their suggestions before the AGM and also faster dissemination of AGM's resolutions after the AGM and continues to implement further Good Governance Principles.

Some of the key aspects of the Company's corporate governance principles are as follows:

1. Rights of Shareholders

The right to obtain information

All shareholders shall receive notice and details of meetings together with the Board of Directors' opinion on such matters not less than 14 days prior to the meeting date, and also receive notice of the AGM, with details provided on our website not less than 30 days prior to the meeting date, and the company will publicize the AGM's minutes on its website within 14 days after the meeting date. This will ensure that shareholders have timely and sufficient information regarding the issues to be decided at meetings.

Voting rights

All shareholders have the right to attend shareholders' meetings and vote in accordance with the Articles of Association of the Company. The Company also provides a proxy form for shareholders who cannot attend meetings to appoint an independent director as a grantee in which the shareholder can specify their vote for each matter on the meeting's agenda.

For the election of the Company's directors, each candidate is introduced one by one, and shareholders vote for each individual.

A legal advisor from a law office will be invited to attend the meeting in order to inspect voting and observe the transparency meeting.

The rights to express opinions and ask questions

Shareholders are given the opportunity to express their opinions and ask questions at the meetings and the Company attempts to supply shareholders with sufficient information prior to the meeting.

The rights to be treated equally

All shareholders rights and benefits shall be treated equally.

The Company has a policy to support and facilitate the shareholders, including institutional investors, to attend the general meetings of shareholders by selecting the meeting venues where the mass transit system are available and sufficient for the shareholders to conveniently commute to attend the meetings.

2. Equitable Treatment of Shareholders

In 2015, the Company website was adjusted to allow shareholders to propose additional agenda items and nominate qualified directors prior to the AGM meeting.

The minutes of the shareholders' meetings are disclosed on the Company's website and presented at the next meeting to be certified.

Policies regarding the Keeping of Confidential information and the prevention of the use of inside information have been implemented. Directors and senior executive are required to report their shareholding of the company to board of directors regularly. And the company applies silent periods ahead of any announcements in line with SET guidelines.

3. Roles of Stakeholders

The Company realizes that the growth and success of the Company is derived from the support of all its stakeholders. The Company, therefore, as a general practice serves all stakeholders, as follows:

3.1 Shareholders

Accurate and timely disclosure of all material matters are made through appropriate channels, such as the Regular Set Information Management System (RSIMS), the Company's website, newspapers, press releases, letters, etc.

3.2 Clients

"Customer satisfaction" is a major concern of the Company. To this end, focus is made on the development of services and the creation of additional approved and licensed financial and investment instruments. A code of ethics is implemented; any claim or suggestion from clients is put into action immediately.

3.3 Employees

Employees are key to the company's growth. Appropriate remuneration competitive to other companies in the same industry is provided and reviewed regularly. The Company remunerates staff in the form of salary and bonus based on their performance for both the short and long term. The Company may ask shareholders to approve an Employee Stock Ownership Plan (ESOP) to create motivation and sense of participation in the ownership of the Company.

The Company provides orientation programs and a corporate manual for new employees outlining its policies, focusing on its rules and regulations and associated disciplines. It also covers benefits and welfare, leave obligation, group medical & hospitalization insurance scheme, group life & accident insurance plan and provident fund. Focus on the capability of employees is provided by in-house training and external seminars to increase their knowledge, ability and efficiency to enable them to cope with dynamic changes in rules, products and technology. Employee brain storming, and the creating and sharing opinions is strongly encouraged. Such things to emerge from this access have been the energy saving project, the development of working systems, derivatives products, the financial advisory program and etc.

The Company also promotes activities to harmonize and sustain good relationships among employees such as an Annual Blessing Ceremony, recreation activities, sports days and awareness of health and hygiene.

3.4 Governance office, Government, Public Corporate

The Company adheres to the rules and regulations of the finance sector, the SET and the SEC and gives them its full co-operation when the need arises.

The Company also adheres to the rules and regulations of other government organizations which have a bearing on its business and role in the community, such as the Revenue Department, Bank of Thailand, Ministry of Finance, Labor Department and Ministry of Commerce.

It also supports organizations, such as the Thai Institute of Directors Association (IOD), where the Company's directors have joined its seminars and undertaken training conducted by the Institute. The company also is an active and cooperative member of ASCO. In 2013, the Company instituted a policy on anti-corruption across the entire organization from the Board level down. It is prohibited to offer or receive any benefit in exchange for doing, or avoiding from doing, one's duties or undertaking any unethical conduct aimed at gaining personal benefit, or for entering into inappropriate business activities. The Company ensures all employees participate in risk assessment procedures to ensure that risk is managed within the company guidelines.

The policies include a policy of zero tolerance of bribery to all employees and the public in every channel, training programs, regulation, a sanctions procedure and "Whistle-Blowing" channels. The anti-corruption program is reviewed to ensure that it is well-designed and effective.

Procedures for the continuing appropriate training of directors, managers and employees so that they clearly understand the Company's program, know the Company's expectations and the sanctions procedure in the event of a violation are in place

Employees are trained both internally and externally and are provided with secure and accessible channels through which they are able to raise concerns and report violations ("whistle blowing") in confidence. Employees are encouraged to seek guidance or discuss issues about this program.

3.5 Society, Community, Environment

The Company is fully aware of its social responsibility and participates in several social services. Environmental friendly practices that preserve natural resources are encouraged. Such as the use of paperless technologies via the use of electronic-mail and other modern communication tools. And recycles any suitable paper. It also looks to effectively reduce electricity consumption and other associated environmental costs.

3.6 Creditors, Suppliers, Competitors

Responsibility to outside organizations and agents, such as creditors, suppliers and competitors is at the forefront of company thinking. It strives to treat them fairly and equitably in any negotiations, based on good business practices, and does not take advantage of its competitors.

There are clear procedures on whistle-blowing for related parties or stakeholders and these are published on the website or annual report.

All stakeholders can lodge their complaints directly to the Company or express opinions through various channels as follows:

Corporate Governance Committee

E-mail:	ZmicoCG@seamico.co.th
Fax:	+66 2 624 6398
Mail:	Corporate Governance Committee
	Seamico Securities Public Company Limited
	287 Liberty Square 18th Floor, Silom Road
	Bangrak, Bangkok 10500, Thailand

Company Secretary Office

E-mail:	ZmicoCompanySecretary@seamico.co.th	
Fax:	+66 2 624 6398	
Mail:	Company Secretary Office	
	Seamico Securities Public Company Limited	
	287 Liberty Square 18th Floor, Silom Road	
	Bangrak, Bangkok 10500, Thailand	

The structure of the businesses of the Company's and Articles of Association are available on the website.

4. Disclosure and Transparency

Disclosure policy

The Board of Directors implements and directs the Company's policies by monitoring and supervising its operations to maximize economic value and long-term shareholders' wealth. The Company treats all fairly.

Sufficient information shall be disclosed to all concerned persons and shall comply with the laws and regulations of all regulating units.

Company policy requires that all important related transaction must be approved by Board of Directors.

In addition, the Company has follows the principles of Good Corporate Governance as outlined by the Thai IOD.

Directors and Management's Securities Holding

The Change in directors and management's securities holding

Director/Management		No. of Shares Held				% of
		31 Dec. 14 Increase/(Decrease)		31 Dec. 15	Shareholdings	
			Acquisition	Disposition		
1.	Mr. Suthep Wongvorazathe	100,000,000	-	-	100,000,000	7.64680
	Spouse and Minor Child	-	-	-	-	-
2.	Mr. Chaipatr Srivisarvacha	-	-	-	-	-
	Spouse and Minor Child	-	-	-	-	-
3.	Mr. Pinit Puapan	-	-	-	-	-
	Spouse and Minor Child	-	-	-	-	-
4.	Asst. Prof. Pimol Srivikorn	31,373,300	-	-	31,373,300	2.39905
	Spouse and Minor Child	-	-	-	-	-
5.	Mrs. Phornpun Phornprapha	182,100	-	-	182,100	0.01392
	Spouse and Minor Child	-	-	-	-	-
6.	Mr. Peter J. Emblin	-	-	-	-	-
	Spouse and Minor Child	-	-	-	-	-
7.	Mr. Peter E. Romhild	-	-	-	-	-
	Spouse and Minor Child	-	-	-	-	-
8.	Mr. Jesadavat Priebjrivat	-	-	-	-	-
	Spouse and Minor Child	-	-	-	-	-
9.	Dr. Tanasak Wahawisan	-	-	-	-	-
	Spouse and Minor Child	-	-	-	-	-
10.	Mr. Somporn Sasiroj	-	-	-	-	-
	Spouse and Minor Child	-	-	-	-	-
11.	Mrs. Banchit Chittanusart	-	-	-	-	-
	Spouse and Minor Child	65	-	-	65	0.000005

The structure of the Company's business groups has been disclosed under the section BUSINESS OVERVIEW and on the website.

In 2015, the Company's directors participated in various training courses. Details are shown in the section Directors Training.

Directors' reporting

The Board of Directors is responsible for the accuracy, completeness and transparency of the Company's financial reports and non-financial reports that are disclosed to shareholders and investors.

The Board of Directors has appointed an Audit and Risk Management Committee to review the sufficiency, credibility and objectivity of financial reporting and to review the adequacy and effectiveness of internal controls and compliance with Laws and the Company's policies, as well as to consider and advise on the appointment of external auditors and their audit fees.

The Board of Directors is of the opinion that the Company has prepared its financial reports in accordance with normally accepted accounting standards. Sufficient information is disclosed, and no transaction has been found that might materially affect the reports. The internal audit and control system is appropriate and effective, and applicable laws and regulations have been complied with.

Remuneration of directors and management

Director Remuneration

All director remuneration is presented clearly, transparently, and the amount is appropriate with each one's responsibility. The total amount did not exceed the approved amount set by the shareholders' meeting.

The Annual General Meeting of Shareholders for the year 2015 dated May 20th, 2015 approved director remuneration as following.

The remunerations consist of the retainer fee and attendance fee. The total retainer fee and attendance fee for directors and member of each sub-committee is not exceed Baht 4,000,000 per year.

Principal

The Compensation Committee had proposed the directors' fee which had been thoroughly considered numerous factors and references from the similar industries including the future business expansions.

Retainer Fee

- Chairman of the Board, 2 times of other Board members
- Other Board members, Baht 20,000 per month

Attendance Fee (for non executive director)

	Chairman (Baht/Time)	Member (Baht/Time)
Board of Directors Meeting	15,000	10,000
Audit and Risk Management Committee Meeting	25,000	20,000
Other Sub-Committees Meeting	15,000	10,000

Other Fee: None

Management Remuneration

The remuneration of management is set according to the regulations and policies of the Board of Directors and is approved by the Company's Compensation Committee based on the Company's performance, return on equity and industry standards.

The remuneration for the Chief Executive Officer is comparable to the industry, his experience, duties and scope of responsibilities including his performance. The Compensation Committee is responsible for approving the compensation for the Chief Executive Officer.

The remuneration for the Chief Executive Officer is through salaries, bonus (bonus payment will be depended on the results of operations of the Company and the executive performance) and contribution to a provident fund.

The Chief Executive Officer is not entitled to receive remuneration as a director. His long-term compensation is up to the discretion of the Board of Directors.

Remuneration in 2015

See details in "REMUNERATION OF DIRECTORS AND MANAGEMENT".

Board of Directors meetings

According to the Company's articles of association, Board of Directors' meetings are to be held at least once every three months with the schedule of meetings delivered to all directors in advance. However, other meetings may also be held when appropriate. The Company Secretary will inform all board members of the date, time and venue of any meeting and send documents for the meeting to all directors in advance.

During each meeting, the directors may raise any additional matter for consideration, and each director may also freely present his or her opinion. The minutes of each meeting shall be presented to the Board of Directors to be certified and kept for future reference. Reports of securities holdings in the Company and the directors' attendance records have been presented to Board of Director meetings since 2001.

The attendance record of Directors for 2015 are shown in the section "ATTENDANCE RECORD IN 2015"

Investor relations

The Board of Directors works to ensure transparency in the disclosure of timely and accurate material information regarding financial information or any significant information, which might affect the Company's share price.

The channels for disseminating information are through the Regular SET Information Management System (RSIMS), the Company's website, Press Releases, etc.

Apart from this, any investor can check the Company's information via phone or Company's website about Investor Relationship or recommendation of analyst. The details are as follows;

Seamico Securities Public Company Limited 287 Liberty Square Building 18th Floor, Silom Road, Bangrak, Bangkok 10500, Thailand Telephone: +66 2 624 6399 Fax: +66 2 624 6398 www.seamico.com

5. Board Responsibilities

Leadership and vision

The Board of Directors consists of directors who have adequate education, capability and experience to provide benefit to the Company.

The Board of Directors participates in developing the vision, strategy, goals and plans of the Company. The Board of Directors monitors the members of management by:

- Explicitly segregating duties between each committee and management.
- Establishing an Audit and Risk Management Committee composed solely of independent directors and outside directors to oversee the Company's financial reports and internal controls.
- Sending a Compliance and Internal Audit report directly to the Audit Committee.
- Setting up an authorization level appropriate for internal control and risk management.
- Established a Corporate Governance Committee.

The Board of Directors has the power to oversee:

- The Company's Management acts in accordance with its objectives, the Articles of Association, resolutions of Shareholders' Meeting as prescribed in Public Company Act, B.E. 2535.
- Any transaction or any act which may have material effect on the financial position, obligation on liabilities, and reputation of the Company, e.g. borrowing money from financial institution.
- Any connected transaction between the Company, its subsidiaries, or affiliated companies and connected persons that does not require approval from a Shareholders' Meeting.
- Internal control systems and efficient internal audit procedures.
- Financial and other information reporting to shareholders and other concerned parties.
- Nominate and define scope of duties and responsibility of Sub-Committees.
- Nominate and change authorized signatories who can bind the Company.
- The policies, business strategies, business plan, and annual budget for the Company.
- Results of the work and business performance of the Company quarterly and annually.
- Any contract that is not the normal business of the Company, or any material contract of a normal business nature.
- The principles of good corporate governance.
- Amend or change the scope of authorities and responsibility of the Board as mentioned above.

Director Training

The Company has a Directors' handbook for new directors to introduce the Company's business, services, structure, and management team.

Directors will continuously receive information by attending seminars arranged by organizations such as the SET or SEC in order to remain up to date and keep abreast with new business development. The Company shall encourage and facilitate training for directors regularly

No individual Director of the Company may sit on more than five boards of listed companies simultaneously without exception. And independent directors may not serve on the board beyond nine years from the date of their first appointment without exception.

The structure of the board shall consist of directors with various qualifications, skills, experience, gender and expertise that are useful to the company, and at least one non-executive director must have prior working experience in the securities business.

Director's Name	Course	Institution Name
Mr. Chaipatr Srivisarvacha	Corporate Governance for Capital Market	Thai Institute of
	Intermediaries (CGI)	Directors
Mr. Pinit Puapan	Corporate Governance for Capital Market	Thai Institute of
	Intermediaries (CGI)	Directors
Dr. Tanasak Wahawisan	Corporate Governance for Capital Market	Thai Institute of
	Intermediaries (CGI)	Directors
Mr. Peter J. Emblin	Corporate Governance for Capital Market	Thai Institute of
	Intermediaries (CGI)	Directors
	Chartered Director Class (CDC 10/2015)	
Mr. Peter E. Romhild	Corporate Governance for Capital Market	Thai Institute of
	Intermediaries (CGI)	Directors

In 2015, the Company supported directors in attending the continuing the below development programs or seminars for director.

Board self-assessment is conducted yearly, to allow all members of the board to consider the board's performance and solve any problems they may have. A benchmark of the board's performance should be systematically set in advance.

The result of the Thai IOD CG Report of all Board of Directors in 2015 rated the company as very good.

Conflict of interest

The Company guards against conflicts of interest, as follows:

- Determines prices and conditions equivalent to the fair value applied to other parties.
- Complies with SET and SEC regulations.
- Discloses connected transactions in its Financial Statements, Annual Reports (in the Audit and Risk management committee report) and Forms for Annual Information (Form 56-1) for shareholders.
- Implements written compliance policies to ensure that management or related parties do not benefit from inside information which are regulated by the Compliance and Internal Audit functions.

Code of ethics

The Board of Directors performs their duties in accordance with the law, the Company's objectives and Articles of Association, as well as by resolutions of the shareholders' meetings.

The code of ethics is stated in the compliance manual provided to management and employees for acknowledgement and agreement to practice at the time they join the Company. The penalty for failing to comply with the code of ethics is also specified in the manual.

<u>The balance of power for non-executive directors</u>

The Board structure of the Company has been determined by the following:

The Composition of the Board of Directors

Executive Directors	2	persons
Non-Executive Directors	7	persons
Operation of		
Consisting of:		
Independent Directors	5	persons
Other Directors	2	persons

Chairman' Responsibilities

- 1. To monitor and administer the other sub-committees to achieve their objectives as plans.
- 2. To preside over the Board of Directors meetings and shareholder meetings.
- <u>The Appointment of Audit and Risk Management Committee</u>

To be as transparent as possible, the Company has appointed a specific committee, the Audit Committee, to oversee financial reporting, the internal control system and corporate governance to comply with the Company's policy, nominate a person, who is independent, to be in charge as an auditor of the Company, as well as to consider dismissal of the auditor and propose a remuneration of the auditor to the Board of Directors of the Company. The Audit and Risk Management Committee receives information directly from the Compliance and Internal Audit Department. Meetings are held at least once every three months or on any urgent occasion.

Aggregation or segregation of positions

The Chairman has no relationship with the management. The Chairman is not the same person as the Chief Executive Officer in order to segregate duties for directing the Company's policies and day-to-day management.

- <u>Committees</u>
 - Various committees have been established, such as:
 - Investment Committee
 - Audit and Risk Management Committee
 - Nominating and Compensation Committee
 - Corporate Governance Committee

These assist the Board of Directors in overseeing matters assigned by the Board of Directors. The composition of the Audit and Risk Management Committee and Nominating and Compensation Committee is composed of independent directors in order to maintain independence and transparency.

Control system and internal audit

Details of the Company's control system and internal audit system are summarized, as follows:

In relation to operational controls

The Company applies internal control and audit systems throughout the organization by discriminately reviewing each department's revenue from operations and control departments. The Company has documented the scope of responsibilities for each function comprising operation, audit and authorization to ensure a proper check and balance system and calls for regular financial reports to relevant management.

In relation to internal audits

The Company has established a Compliance and Internal Audit Department. Its main duty is to consider and review the implementation of the Company's policy, financial transactions and compliance to relevant laws and regulations and the Anti-Money Laundering Control Act. The Company has also contracted an outside audit firm to conduct independent reviews and assessments of the IT security control environment as defined by the SEC. All significant issues are duly rectified and reported to the Audit & Risk Management Committee. In order to have independent management, the Company's Board of Directors assigned the head of the Compliance and Internal Audit Department as the secretary of the Audit & Risk Management Committee. In addition, the Compliance and Internal Audit Department hold meetings to report its findings directly to the Audit and Risk Management Committee without the participation of management.

In relation to risk management

The Company established a Risk Management Committee for the purpose of determining the policies and scope of authority for risk management and to develop a practical and effective risk management system to maintain an acceptable level of risk exposure by assigning a Risk Management Office to develop and maintain the risk management system. This was accomplished by co-ordination with executives in all business functions to identify, measure and assess risks as well as review and monitor the results of risk identification and report the related risk information to the Risk Management and Audit & Risk Management committees. There will be a revision of the policies, procedures and measures in regard to risk management every two years. The Compliance and Internal Audit department monitors and audits all business activities for strict adherence to the Company's risk management policy and reports discrepancies in practices to the Audit and Risk Management Committee.

The Board of Directors is committed to conducting its business in compliance with the good corporate governance principles and guidelines set by the Stock Exchange of Thailand (SET). The Company is determined to apply good corporate governance as its guiding principle in conducting business for the efficiency of its management and sustainable business development. In 2006, the Company implemented the Principle of Good Corporate Governance and published a handbook for all directors and staff to ensure that all policies are strictly adhered too. The essentials of the Company's corporate governance practices are as follows:

1. Philosophy of Work of the Company

Seamico Securities Public Company Limited relies on 4 principles of Good Corporate Governance, namely: Responsibility & Accountability, Honesty & Integrity, Transparency, and Creation of long-term value to all persons sharing in joint-benefits (stakeholders). To achieve Good Corporate Governance, 3 necessary factors must exist - Professionalism, Good Internal Control Systems, Transparency and Fiduciary Duties towards all stakeholders, which includes Shareholders, Customers and Employees

2. Policies Concerning the Board of Directors

The members of the Board of Directors shall strictly comply with the codes of conduct of a director in compliance with all laws, for the benefits of all stakeholders and with honesty and with no interest in the business either directly or indirectly causing a conflict of interest.

3. <u>Structure of Board of Directors</u>

The Board of Directors comprises of Executive and Non-Executive Directors, appropriately appointed and balanced, to appointed sub-committees to take charge of particular matters in supervising defined roles, for example,

- The Investment Committee
- The Audit & Risk Management Committee
- The Corporate Governance Committee
- The Nominating and Compensation Committee

The Nominating and Compensation Committee shall be responsible for nominating qualified persons from various fields to become a director replacing retired directors by rotation or for any other reason, and propose to the Board of Directors and/or the Meeting of the Shareholders, for resolution of such appointment. At every annual general meeting, at least one-third of the directors shall retire, and a retiring director is eligible for re-election. The term of a sub-committee shall be in compliance with the office term of the director of the Company and the specific duties and responsibilities of the said sub-committee.

The Company gives appropriate remuneration to the Board of Directors of the Company comparable to industry standards. Information on remuneration is clearly disclosed in the annual report.

4. Duties and responsibilities of the Board of Directors

The Board of Directors has the duty to determine the vision, mission and business policies of the company to comply with its corporate governance principles and practices in accordance with the guidelines of the SET and SEC by the appointment of a suitable person to the Management who can carry out his work independently from any shareholder and has the skills in business management and administration.

The Board of Director manages conflict of interest with care, fairness and transparency with the full disclosure of information. In the case where any director has an interest in the matter, such director shall not attend the meeting or cast a vote on that matter.

The Board of Directors has set up an independent Compliance and Internal Audit Department and a Risk Management Office. The Audit & Risk Management Committee is also entrusted to evaluate the efficiency of the internal control and risk management systems and reporting regularly to the Board of Directors.

The Board of Directors is aware of its duty to ensure that all shareholders, both major and minor, in accordance with their rights and equitability, receive correct, complete, transparent information and news.

At a meeting of the Board of Directors, at least one half of the total number of directors present shall form a quorum. In the year 2015, all directors attended at least two-thirds of total number of board meetings held during the year. The Company has a policy that each director should attend at least75%.

The Company has appointed a Company Secretary who is educated and trained in company secretarial practices as shown in "DIRECTORS AND MANAGEMENT PROFILES"

Work Performance of the Board of Directors

The Board of Directors shall convene at least 4 times a year. The consideration of agenda shall rely on the fair treatment of all shareholders and interested persons. Sub-committees shall be obliged to hold meetings as per the duty entrusted to them.

The Board of Directors shall report the operational results together with a report of the auditors and the Audit & Risk Management Committee in the annual report and shall prepare the disclosure of information under the relevant laws and regulations.

The Board of Directors shall hold a Shareholders' Meeting, the Annual General Meeting, within 4 months after the yearend. The Board of Directors may at any time call an Extraordinary Meeting of Shareholders. The Company shall deliver the notice to shareholders and agenda of all meetings with the clear opinion of the Board of Directors in each agenda at least 14 days prior to the date of the Meeting.

5. Duties and Responsibilities of the Management

The Executive Management shall have responsibilities assigned to them by the Board of Directors with the aim to be the most efficient in conducting their duties with honesty and in compliance with the vision, mission and corporate value as determined by the Board of Directors, and shall report the operational results regularly to the Board of Directors.

6. Policy on Conflict of Interest

The Company provides a Compliance Manual which specify the Company's rules. Executives and Employees must sign their acknowledgement of these rules and strictly follow them for the transparent and fair treatment of the related persons in every group, such as:

The Board of Directors has appropriately considered a conflict of interest, related items or connected items as well as has disclosed information to the public on the items likely to have a conflict of interest.

The company has a policy to supervise the use of inside information of every department and regulate the trading of securities by directors and employees.

7. Policy on Internal Control and Risk Management System

The Company has a policy to provide an internal control system that is efficient enough for the acceptable risk level by determining the measures and internal control procedures in line with the work environment and encourage a balance between the flexibility in performing work and the sufficiency of efficient internal control as well as uphold the Risk Management Policy as directed by The Board of Directors. Executives and employees are responsible for assessing, monitoring, and promoting the efficient risk management system and structure.

8. Policy on Accounting and Financial Transactions

The company provides accounting and financial reports that are correct, timely and accountable. They shall be complete documents, which make available for distribution appropriate and timely information. The accounting and financial reports are prepared based on appropriate and consistent accounting policies, and in line with generally accepted accounting principles, including the sufficient disclosure of significant information.

9. Policy on the Trading of Securities

The Board of Directors and Executive Management shall have the duty to report their securities holding in compliance with the rules and regulations of the Securities Exchange of Thailand and the Securities and Exchange Commission. The Company also prohibits relevant persons who have known or may know any inside information from trading in related shares if the relevant information has not been disclosed to the public, including prohibiting the directors, Management Department and employees who are participating in the preparation, or having known the significant internal information, from selling or purchasing of the Company shares at certain times. Any individuals found violating the restrictions shall be subjected to disciplinary action and/or the law, as the case may be.

10. Policy on the Social Responsibility

The Company has a social responsibility and contributes to social development by allocating certain amounts of its annual budget to support social activities such as Education, Public Benefits, or relief works for victims of natural disasters.

2. SUB-COMMITTEE

1. Investment Committee

	Name	Position	Meeting Attended in 2015
1.	Mr. Suthep Wongvorazathe	Chairman	13/13
2.	Mr. Chaipatr Srivisarvacha	Director	13/13
3.	Mr. Pinit Puapan	Director	12/13
4.	Assistant Professor Pimol Srivikorn	Director	5/13
5.	Mr. Peter J. Emblin	Director	12/13
	Mr. Somporn Sasiroj	Secretary	

Scope of Duties and Responsibilities of the Investment Committee

- The Investment Committee shall be responsible for reviewing and approving investments and their subsequent divestment.
- The Investment Committee will establish the investment criteria for all the Company's investment and such criteria will be approved by the Board of Directors.

2. Audit and Risk Management Committee

	Name	Position	Meeting Attended in 2015
1.	Mr. Peter E. Romhild	Chairman	4/4
2.	Mrs. Phornpun Phornprapha	Director	3/4
3.	Dr. Tanasak Wahawisan	Director	4/4
	Mr. Sombat Vithayavatcharoen	Secretary	

The members of Audit and Risk Management Committee have knowledge of accounting and experience in auditing financial statements.

Scope of Duties and Responsibilities of the Audit and Risk Management Committee

- Review the sufficiency, credibility and objectivity of the financial reporting by coordinating with the external auditors and management responsible for preparing the quarterly and yearly financial reports. The Audit and Risk Management Committee may suggest issues or matters to be included for review or audit by the external auditors during its audit of the company.
- 2. Review the adequacy and effectiveness of the internal control systems and internal audit functions by coordinating with the external and internal auditors.
- 3. Review and approve audit plans, budgets and manpower of Compliance and Internal Audit Department.
- 4. Consider and review independent and auditing results of Compliance and Internal Audit Department.
- 5. Participate on the appointment, dismissal, resignation and evaluation of head of Compliance and Internal Audit Department.

- 6. Review the adequacy and effectiveness of the risk management control system by coordinating with Risk Management Committee and Risk Management Office.
- 7. Review compliance with the Securities and Exchange Acts, Regulations of the SET, and any other relevant laws.
- Consider and advise the appointment of the external auditors including the audit fee by considering the creditability, the adequacy of its resources, the firm's audit engagements, and the experience of its supervisory and professional staff.
- 9. Consider compliance with all connected transaction disclosures or the conflict of interests disclosures.
- 10. Take care of any other matters assigned to it by the board of directors, such as reviewing the company's financial and risk management policies, reviewing compliance with the Code of Corporate Conduct of the management, and reviewing with the company's management, all important reports which must be disclosed to the public according to the law. (e. g. Management Discussion and Analysis (MD&A), etc.).
- 11. Report the activities of the Audit and Risk Management Committee in the Company's annual report, which must be signed by the chairman of the Audit and Risk Management Committee. The following information should be included in the report:
 - Comments on the Company's financial reporting process and the disclosure of its financial information, which must be correct, sufficient, and credible.
 - Comments on the adequacy of the Company's internal control systems.
 - Statements on whether the Company's auditor is suitable for re-appointment.
 - Comments on compliance with the Securities and Exchange Acts, Regulations of the SET, and any other relevant laws.
 - Other statements that shareholders and general investors deem to be considered under the scope of the functions and responsibilities assigned to them by the board.
- 12. Review Charter of Audit and Risk Management Committee at least once a year.
- 13. Perform self-assessment at least once a year and report the results to the Board of Directors.
- 14. Take all necessary actions to insure that the Board of Directors / Executive Management have evaluated, addressed and are monitoring the material risk associated with the Company's operations.

3. Nominating and Compensation Committee

	Name	Position	Meeting Attended in 2015
1.	Mr. Suthep Wongvorazathe	Chairman	2/2
2.	Mr. Peter E. Romhild	Director	2/2
3.	Mr. Peter J. Emblin	Director	2/2
	Mr. Chaipatr Srivisarvacha	Secretary	



Scope of Duties and Responsibilities of the Nominating and Compensation Committee

- 1. To consider, make decisions and submit the remuneration of Top management as specified below for the Board and/or Shareholders' meeting approval.
 - Board of Directors' Remuneration
 - Senior Management Compensation
 - Senior Management Contracts
 - Overall remuneration increase
- 2. To consider, comment, and evaluate ESOP Schemes for employees and Directors. The final ESOP Schemes must be submitted to Board of Directors and/or Shareholders' meeting for approval.
- To propose the suitable person to be director of the Company and take responsibility in setting criteria of selecting the most suitable candidate.

4. Corporate Governance Committee

	Name	Position	Meeting Attended in 2015
1.	Assistant Professor Pimol Srivikorn	Director	1/1
2.	Mr. Jesadavat Priebjrivat	Director	1/1
	Mr. Somporn Sasiroj	Secretary	

Scope of Duties and Responsibilities of the Corporate Governance and Nominating Committee

- 1. Review operational guidelines and Corporate Governance to ensure consistency and compatibility with the company's business.
- 2. Review and evaluate the practical results of Corporate Governance at least once a year.
- 3. Report to the Board of Directors on matters related to Corporate Governance and suggest improvements, where appropriate.
- 4. Propose the director evaluation process to the Board of Directors as well as evaluate and follow up on the improvement as evaluation results.

3. DIRECTOR SELECTION

1. Independent Director

Selection of Independent Director

In the selection of an independent director, the Nominating Committee shall use the same criteria as in the selection of other directors, but the independent director's qualifications shall not conflict with the below definition.

Definition of Independent Director of the Company

The definition of the Company's Independent Directors is equal to the minimum regulations of the SEC and SET as follows:

 Holding not more than 1% of the shares with voting rights of the company, parent company, subsidiary company, associated company or any juristic person with possible conflicts of interest, which shall be inclusive of the shares held by related persons. Being a director who does not take part in the management of the company, parent company, subsidiary company, associated company or any juristic person with possible conflicts of interest. (Present and the past 2 years before appointed)

Not being an employee, staff member or advisor who receives a regular salary from the company, parent company, subsidiary company, associated company or any juristic person with possible conflicts of interest. (Present and the past 2 years before appointed)

- 3. Not being a relative or by a legal register, a father, mother, spouse, brother, sister or child including the spouse of such child, with director, management, major shareholder, controlling person of the company or the person who is going to be proposed as the management or the controller of the company or subsidiary company.
- 4. Not being professional advisor or having business relationship with the company, parent company, subsidiary company, associated company or any juristic person with possible conflicts of interest (present and the past 2 years before appointed). Details are as follow:
 - Professional advisor
 - Auditor not allowed in all cases.
 - Other advisors (ex; legal advisor, financial advisor, appraiser) not allowed for case(s) with value of transactions > 2 million Baht per year.
 - Business relationship
 - Scope cover normal business transaction, rental or lease of immovable property transaction, asset or service transaction, and financial assistance transaction.
 - Value of transactions not exceeding 20 million Baht or 3% of Net Tangible Assets, whichever is lower (including transactions undertaken with the same person over the last year).
 - For existing independent director, any case deemed to be necessary and appropriate and not be a regular case, the board of directors with unanimous resolution may exempt the transaction which exceeds the above value. In such case, the company will disclose such transaction in its registration statement, Form 56-1 and annual report. If an ID is to be re-appointed for another term, such relationship must also be disclosed in the notice of meetings.
- 5. Being a director whom is not appointed as a representative to safeguard interests of the company's directors, majority shareholders or shareholders who are related to the company's majority shareholders.
- 6. Being capable of performing duties, giving opinions with independence.
- 7. An ID who satisfies qualification specified in 1 to 6 above may be empowered by the board to make decision in normal business operation provided that the decision process is in form of collective decision.

2. Director Selection

66

Nominated potential directors shall be considered by the Nominating Committee. The Nominating Committee shall evaluate the suitability of each candidate based on the criteria and suitable qualifications that the committee has set up and shall propose the said person to a meeting of the Board of Directors and/or shareholders for consideration in accordance with the Company's Articles of Association.

Director qualifications as specified by the Principles of Corporate Governance of the Company and Securities and Exchange Act

The Company's director must have the full qualifications and must not have any prohibited characteristics for being a member of a Board in accordance with Section 103 of the Securities and Exchange Act B.E. 2535 and any notifications announced in accordance with the same Section.

The Board of Directors shall strictly comply with the codes of conduct of directors in compliance with the law for the benefits of the stakeholders with honesty and with no interest in the business either directly or indirectly, as well as prevent conflict of interest.

At least half of the directors shall be residents of the Kingdom of Thailand.

The Criteria and procedure to elect directors at the shareholders meeting in accordance with the Company's Articles of Association shall be as follows:

- a) Each shareholder shall have one vote for each share held;
- Each shareholder shall exercise all votes applicable under (a) in voting for one or more persons to be a director provided that a vote shall not be divisible;
- c) Candidates who have the most votes shall be elected to the Board of Directors according to the number of directors required; in case votes for two or more candidates are equal, the Chairman shall have the deciding vote.

Therefore, all shareholders have the right to select a director by attending shareholders' meetings and voting in accordance with the Company's Articles of Association.

The Company realizes the importance of Good Corporate Governance and realizes that the growth and success of the Company are derived from the support of all groups of stakeholders. The Company ensures that all shareholders are treated equally concerning the rights and benefits they deserve. Shareholders can propose additional agenda items and nominate candidates for Company director through the Company's website before the AGM.

4. SUBSIDIARIES AND ASSOCIATES COMPANY SUPERVISION

The Company holds shares in subsidiary and associated companies as follows;

1) Solaris Asset Management Co., Ltd. (Subsidiary Company)

Name	Shareholding (%)
1. Seamico Securities Plc.	100.00

2) Lumpini Asset Management Co., Ltd. (Subsidiary Company)

Name	Shareholding (%)
1. Seamico Securities Plc.	100.00

3) KT ZMICO Securities Co., Ltd. (Associated Company)

	Name	Shareholding (%)
1.	Krungthai Bank Plc.	50.00
2.	Seamico Securities Plc.	49.71
3.	Other Shareholders	0.29

4) Beacon Offshore Co., Ltd. (Associated Company)

	Name	Shareholding (%)
1.	Seamico Securities Plc.	18.7
2.	Camy Holdings Co., Ltd.	17.2
3.	Mrs. Naruemol Chanched	15.2
4.	Mr. Ole Ketil Teigen	15.5
5.	All Seasons Consultants Co., Ltd.	13.2
6.	Ms. Nawara Pichaiphaet	6.9
7.	Mr. Claus Jorgensen	5.0
8.	Mr. Stuart Pual Walker	5.0
9.	Mr. Kim Conrad Jorgensen	3.3

The Company has rules for new directors, or the management in subsidiary and associated companies, who are legally authorized to act on behalf of the Company who must be appointed by the Board of Directors. The Board of Directors must consider the person who has the appropriate qualifications and no prohibiting characteristics as specified in Securities and Exchange Act. In the case the Board of directors will appoint a person to be an independent director or Audit and Risk Management Committee director or any other sub committees the Company will do this within comp the Act. Furthermore, the directors and the managers of subsidiary and associated companies must be granted approval by the office of the Securities and Exchanges too.

The Company determines the powers and duties of directors and management who are legally authorized to act on behalf of the Company, its subsidiary or associated companies, in controlling or participating in any important policy relating to the business operations. The company will comply with the effective internal control system by determining operating procedures, delegation of approvals to prevent the directors or the management engaging in any act which may cause damage to any subsidiary and associated companies.

The Company has the mechanisms for controlling subsidiary and associated companies regarding the disclose of their financial position and results of operations, Disclosure of information and other acts of listed companies concerning connected transactions, Disclosure of information and other acts of listed companies concerning the acquisition and disposition of assets, or any important transactions, is consistent with the criteria of the Company. Some subsidiary and associated companies are securities companies. They have duty to disclose information as specified by law and the Company, subsidiary and associated companies have the staff to coordinate disclosure. Furthermore, Each Company has an Audit and Risk Management Committee or independent compliance officer to supervise or give opinions in order to comply with relevant laws. The person who is appointed to be a director of a subsidiary and/or associated companies has a duty to operate transparently the business for the best interest of these companies.

The Company has determined suitable internal control systems for subsidiaries companies and mechanisms to supervise its such as

- In Shareholder meetings, the Company on behalf of the major shareholders has the right to vote on important agenda items such as increase or reductions of capital, Dissolution of subsidiary company etc.
- 2. In management terms, the Company determines the representative who is assigned as the director or the management of subsidiaries companies and who has the duty to report the results of operations including any problems, ensuring the Board of Directors' meets at least every quarter or in the case of emergency. The Company will have a meeting for acknowledgement and approval or rectification of any problems.

The Company has entered into an agreement with Krungthai Bank Plc. to manage KTZMICO, an associated company. This agreement follows the transfer by the company of its operating assets and major staff to KTZMICO to protect the business from higher competition as a result of liberalization of the securities business. The Company has temporarily ceased its operation of its securities and derivative business to act in accordance with the agreement between the Company and KTB and both parties can appoint their representatives to be directors and management.

In 2015, the Board of directors had the role to supervise the operations of the Company in accordance with all laws and regulations. The Company did not fail to comply with the law.

5. SUPERVISION ON USING INSIDE INFORMATION

The Company has formulated policies and measures as specified in its Compliance Manual, as well as other Company procedures and other relevant rules to prevent the Company, its management and employees from using inside information arising from their duties for their own interests.

The various preventive policies and measures relating to inside information are as follows:

- In reference to the Company's organization, each department is clearly divided according to its particular function. A secure entry system is used by all departments dealing with important and confidential information, such as Investment Banking, Research, Securities Trading, Debt Trading, Finance & Account, Risk Management, Operation and Information Technology.
- Rules preventing conflicts of interest specify that employees shall perform their tasks in accordance with the Company's code and standard practices so as to avoid a probable conflict of interest, which can be monitored, as follows:
 - 2.1 According to Employee Trading Regulations, all employees shall open a trading account only with the Company. For transparency, fairness and appropriate compliance and internal control purposes, they shall disclose trading information of related persons who have a trading account with the Company or other brokers.

- 2.2 In reference to Prohibited Trading in the Company's Securities regulation, Directors, Executive Management and Related Officers are prohibited from buying/selling securities of the Company using inside information arising from their duties which may significantly affect the price of the Company's securities from the end of an accounting period until the day after the announcement of financial statements to the public Also, they must report changes in securities holding during Company Board meetings or disclose and certify that there is no conflict of interest when they consider transactions.
- 2.3 With respect to the monitoring of disclosure of the Company's conflicts of interest by management and marketing officers, marketing officers who have a conflict of interest are to disclose such information prior to soliciting or persuading customers to trade in such securities. Also, the Company must provide a disclaimer in its research papers to comply with SEC regulations.
- 2.4 Management and all officers of the company and its subsidiaries are prohibited from subscribing to securities in which the Company is the underwriter during the specified underwriting period.
- 3. A Watch List, Restricted List and Research List shall be prepared as a tool to review compliance among employees, the management, or the investment committee who are in possession of inside information arising from their duties. Before such information is disclosed to the public, these persons are not allowed to trade securities on the predetermined lists for a certain period, either for themselves, for others, or on behalf of the Company.

In May 2009, the Company transferred its securities and derivative businesses, including its assets and key staff to KT ZMICO according to the plan to develop the securities business between the Company and Krungthai Bank Plc. The Company obtained permission from the Securities and Exchange Commission Office (SEC) and the Stock Exchange of Thailand (SET) to temporary cease its securities and derivative businesses. As a result the company re-organized its organizational structure according to the new structure in order to have proper and efficient business management. As a result, the Good Corporate Governance, Internal control and the Measurement of the prevention of the use of inside information were adjusted accordingly. Under the new structure, the company has continuously maintained its major principals of good corporate governance.

The Compliance and Internal Audit department will report directly to the Audit Committee and shall exert its influence to ensure that the above policies and measures are carried out. In case the management or employees act in violation of the applicable policies and measures, they shall be subject to disciplinary action.

6. AUDITOR'S REMUNERATION

1. Audit fee

The company and its two subsidiaries, Solaris Asset Management Co., Ltd. and Lumpini Asset Management Co., Ltd. paid audit fee to Deloitte Touche Tohmatsu Jaiyos Audit Co., Ltd. for the year 2015 of Baht 650,000, 320,000 and 75,000 respectively.

2. Non-audit fee

-None-

7. OTHER CORPORATE GOVERNANCE

The Company as a securities company has complied with the laws and regulations and good corporate governance practices which improve its standards as follows

- 1) The Company applied for membership of the Compliance Club membership of the Association of Securities Company. The objective of this club is to promote the coordination of compliance officers to share information, knowledge, and review Rules and Regulations. Seminar are held between the members to increase the understanding of their work and to buildup good relationships between the member and Regulators.
- 2) The Company organizes for Compliance officers to take part in compliance seminars and courses which is in compliance with the SEC's regulation and take refresher course every 2 years after their first appointment.

Corporate Social Responsibilities

Seamico Securities Public Company Limited was highly focused on corporate social responsibility throughout the year. The Company was engaged in developing local communities as well as showing great concerns for global environmental through CSR campaigns. Apart from providing a complete range of securities services to support customers in their everyday life and business, we also help strengthen local communities and the nation with various activities including supporting the economy, education, environment, society etc.

The Company and KT ZMICO Securities Company Limited together with an affiliated company had approached to develop and contributed to major development with variety aspects through different organization who are serving with particular areas in which details of activities are as following.

Economy & Business

Sustaining economic development gives people the tools they need to help themselves, while also strengthening society. The company actively promotes balanced economic development through business training, education and the sharing of knowledge

• Education

Fostering a new generation of bright and ethical people is the best investment for the future, so learning and development has always been one of the key initiatives project. In 2015 the company has granted funds to the following organization;

1. The Education Development Foundation which offers scholarship fund to the needy students directly.



2. Chalermprakiat School, Lamphun Province





3. Ban Namparknoy School, Phitsanulok Province



Religion

Religion is one of the major parts in THAI society, the Company consistently supports the traditional of Buddhism to help give society strength and moral support

1. Making and off-season offering of robes and other needs to monks at Wat Tunkpromthong, Phichit Province



2. Thawt Kathin which is the merit-making event by present robes to monks at the end of Buddhist Lent at Wat Wangkhon, Sing Buri Province



• Employees

To provide our employees with a high quality of life, healthy lifestyle and fulfilling careers, Employees are encouraged to take part of any course of education to support their duty. Besides, the company promotes physical activities and sports among the employee. Sports can also use as a tool for healthy development and social development.



Singha Broker Cup



Broker Badminton Championship



SET-Broker Table Tennis Championship



• Social and Community

The company promotes the idea of social and community development, social care child protection and the disabilities.

1. The company granted fund to the Vocational Training Center for Blind Women at Sampran Alumni Association.



 KT ZMICO Securities Company Limited donated money through UNICEF. The donation will fund UNICEF's emergency response to the Nepal Earthquake Children's Appeal which can help save and improve the lives of children in Nepal.



Environment

The Company encourages businesses to adopt green policies with the environmental preservation vocational and restoration and support special projects to protect like reforestation and adopts energy conservation measures.



Internal Control and Risk Management

For 2015, the Audit and Risk Management Committee held 4 meetings with the management, the head of Accounting and Finance department, the head of Compliance and Internal Audit department, and the Company's external auditor including concerning management officers to review the quarterly and annual financial statements for 2015 and the disclosure of financial reports and notes to the financial reports, including regular discussions and recommendations concerning problems that might result in a violation of the applicable laws and regulations, as well as the sufficiency of the internal control system.

Based upon the information provided to us, the Audit and Risk Management Committee is of the opinion that the internal audit function, control system and risk management are satisfactory. We are unaware that significant laws and regulations have not been complied with in all material respects.

The Board of Directors is of the opinion that there is sufficiency and satisfaction in internal control system which could obtained reasonable assurance that the separate and consolidated financial statement of the company included the financial information stated in Annual Report for the year ended December 31, 2015 had presented fairly in all material respect, the financial position of the Company and its subsidiary.

Transactions	
Connected	
Parties and	
Related	

Related party and connected transactions of the Company mainly were the purchase/sale of goods or services transactions associated with the Company's businesses. The pricing and fee charged to related parties were the arm's length price applied in the normal course of business as disclosed in the table. The approvals of related party transactions were in compliance with rule and regulations of The SEC. As at 31 December 2015, the Company did not change policies or increase in related parties contracts.

services
and/or
goods
of
Sale
Purchase /
÷

Connected Party	Description	Value	Value (Baht Million)	llion)	Price / Fee	Notes
/ Relationship		2015	2014	2013		
 Quam Securities Company Limited. A company under Quam Group Related by way of common director, Mr. Bernard Pouliot 	- Research advisory expense	I	I	3.35	- At the rate agreed by the contract	Effective May 7, 2013. Mr. Kenneth Kin Hing Lam resigned from director of the Company effective August 30, 2013.
and Mr. Kenneth Kin Hing Lam						
2) Solaris Asset Management	- Accrued private fund management	0.03	0.03	0.04		The Company has holding of
Co., Ltd.	fee					100 Per cent in their equity
(Seamico's current subsidiary)	- Other payable	I	I	0.10		
Related by way of common	- Private Fund management fee	0.58	0.45	0.56	- At the rate of 0.2 per cent of net asset	
director, Mr. Chaipatr					value of the fund as under the contract	
Srivisarvacha	- Compliance service fee	ı	I	0.03	- At the rate determined under the contract	
and Mr. Pinit Puapan					Of Baht 10,000 per month from August	
					5, 2013 to November 5, 2013.	
	- Office rental expense	ı	0.12	0.73	- At the rate determined under the contract	The agreement was terminated
					April - July 2013 of Baht 105,315 per	from March 2014 onwards
					month and Baht 62,025 per month since	
					August 2013.	
	- Service income	I	I	2.08	- At the rate determined under contract	
					Of Baht 521,000 per month (April - July	
					2013)	

Connected Party	Description	Value	Value (Baht Million)	lion)	Price / Fee	Notes
/ Relationship		2015	2014	2013		
 3) Lumpinee Asset Management Co., Ltd Co., Ltd (Seamico's current subsidiary) Related by way of there is a, representative from Samico Securities Plc. Mr. Chirayu Chueyam Mr. Terapatr Mathanukraw Mr. Somporn Sasiroj 	- Other receivable	0.1	1	r.	- Actual expense incurred	The Company has holding of 100 Per cent in their equity.
		1.22 10.65 5.85 5.85 5.85 2.30 0.02 0.55	0.53 5.61 3.00 	0.61 3.25 	 Actual expense incurred Actual cash deposit At the rate of Baht 150,000 per month, since August 2013 at rate of Baht 440,000 per month, since June 2014 at rate 487,500 Baht per month At the rate of Baht 49,503 per month (January - March 2013). At the rate agreed by the contract 	The Company has holding of 49.71 Per cent in their equity the agreement was terminate from April 2013 onwards
5) Thanh Cong Securities Company J.S.C. Related by way of common director Mr. Chaipatr Srivisarvacha	- Other receivable	0.01	0.03	1	- At the rate agreed by the contract	The Company has holding of 18.88 per cent in their equity. Mr. Pinit Puapan resigned from director of Thanh Cong Securities Company J.S.C. effective March 29,2013

Connected Party	Description	Value	Value (Baht Million)	llion)	Price / Fee	Notes
/ Relationship		2015	2014	2013		
 6) Beacon Offshore Ltd. (Seamico's currant associate) Related by way of there is a, representative from Samico Securities Plc. Mr. Chirayu Chueyam as Beacon's Director 	- Interest income from Bill of Exchange		4.81	1	- At the interest rate of Bill of Exchange	The Company has holding of 18.70 per cent in their equity.
 7) Phra Khanong Land Co., Ltd. (Seamico's joint control) Related by way of there is a, representative from Samico Securities Plc. Mr. Warot Wanakankovit as Phra Khanong Land's Director 	- Interest income from Bill of Exchange	18.90			- At the interest rate of Bill of Exchange	
 8) Related with subsidiary and associate Solaris Asset Management Co., Ltd. and KT Zmico Securities Co., Ltd. 	 Office rental income Private Fund management fee Selling agent fee expenses Service fee expenses Commission expense for securities trading 	0.37 0.14 0.80 0.80	0.31 1.00 0.97 0.59		 At the rate agreed by the contract of Baht 18,000 per month The new agreement start from March 2014 at the rate agreed by the contract of Baht 30,525 per month At the rate of 0.5 per cent of net asset value of the fund as under the contract At the rate agreed by the contract 	The agreement was terminated from February 2012 onwards.

Connected Party	Description	Value	Value (Baht Million)	llion)	Price / Fee Notes
/ Relationship		2015	2014	2013	
 Solaris Asset Management Co., Ltd (Seamico's current subsidiary) 	- Investment in common shares	86.89	50.06	20.14	- Investment portion 100 per cent in year 2015 and 2014 and portion 78.33 Per cent in year 2013
Related by way of common director, Mr. Chaipatr	 Increase investment in common shares 	I.	9.90	17.40	- 2014: 1.8 million shares at the 5.5 Baht per share
Srivisarvacha and Mr. Pinit Puapan					2013: 0.7 million shares at the 10 Baht per share, 1.8 million shares at the 5.5 Baht per share
	 Investment value in mutual fund at vear end 	I	I	100.72	- At NAV of the fund
	 Investment in mutual fund managed by subsidiary 		31.20	10.00	- Value of investment
	 Withdrawal mutual fund managed by subsidiary 	I	122.21	I	- At NAV of the fund
	 Investment value in private fund at year end 	58.41	60.28	96.31	- At NAV of the fund
	 Investment in private fund managed by subsidiary 	200.00	I	I	- Value of investment
	 Withdrawal private fund managed by subsidiary 	150.00	55.00	293.69	- Value of investment
 2) Lumpinee Asset Management Co., Ltd Co., Ltd (Seamico's current subsidiary) Related by way of there is a, representative from Samico Securities Plc. Mr. Chirayu Chueyam Mr. Teeraphatr Matanukhao Mr. Somporn Sasiroj 	- Investment in common shares	25.00		1	- Investment portion at 100.00 per cent

N

Purchase / Sale assets and investments

Connected Party	Description	Value	Value (Baht Million)	llion)	Price / Fee	Notes
/ Relationship		2015	2014	2013		
 3) KT Zmico Securities Co., Ltd. (Seamico's current associate) Related by way of common director Mr. Suthep Wongvorazathe Mr. Chaipatr Srivisarvacha and Mr. Pinit Puapan 	- Investment in common shares	1,244.10	1.239.40	1,237.50	 Investment portion at 49.71 Per cent in 2015 Investment portion at 49.64 Per cent in 2014 and 2013 	
 4) Thanh Cong Securities Company J.S.C Related by way of common director Mr. Chaipatr Srivisarvacha 	- Investment in common shares	101.96	92.60	94.26	- Total 6,796,500 shares at price VND 11,500 per share	The Company has holding of 18.88 per cent in their equity. Mr. Pinit Puapan resigned from director of Thanh Cong Securities Company J.S.C. effective March 29.2013
 5) Evolution Capital Plc. Related by way of common director. Mr. Chaipatr Srivisarvacha effective July 31, 2012. 	- Purchase interest in subsidiary (Solaris Asset Management Co., Ltd.)	1	6.75	1	- Total 4.55 million shares at the price Baht 1.48317 per share	Mr. Chaipatr Srivisarvacha resigned from director of Evolution capital Plc.
 6) Beacon Offshore Ltd. (Seamico's currant associate) Related by way of there is a, representative from Samico Securities Plc. Mr. Chirayu Chueyam as Beacon's director 	 Investment in common shares Interest in Bill of Exchange Withdrawal from Bill of exchange Investment in Bill of exchange 	- 17.39 25.99 23.85 23.85	60.00 19.89 64.00 83.33		 Total 2 million shares at the price Baht 30 per share Value of investment Value of investment Value of investment 	The Company has holding of 18.70 per cent in their equity.

Connected Party	Description	Value	Value (Baht Million)	lion)	Price / Fee	Notes
/ Relationship		2015	2014	2013		
7) Pha kanong Land Co.,Ltd	- Investment in common shares	479.64	ı		- Value of investment	
(Seamico's joint control)	- Investment in preference shares	0.005	I	I.	- Total 50 shares at the price Baht 100	
Related by way of there is a,					per share	
representative from Samico	- Interest in Bill of Exchange	960.74	I	ı.	- Value of investment	
Securities Plc. Mr. Warot	- Withdrawal from Bill of exchange	500.00	I	ı.	- Value of investment	
Wanakankovit as Pha kanong						
Land's Director						

3. Lending

Connected Party	Description	Value	Value (Baht Million)	lion)	Price / Fee	Notes
/ Relationship		2015	2014	2013		
		- No	- No transaction	1		

4. Management contracts or agreements to provide assistance

Notes			
Price / Fee			
Million)	2013	1	
Value (Baht Mil	2014	transaction	
Value	2015	- No tr	
Description			
Connected Party	/ Relationship		

Audit Committee's opinion with regard to related parties and connected transaction as of December 31, 2015

Re	elated Parties and Connected Transaction	Audit Committee's Opinion
1.	Purchase / Sale of goods and/or services	The transactions are reasonable at market rate or fair value.
2.	Purchase / Sale of assets and investment	The transactions are reasonable at market rate or fair value.
3.	Lending	- No transaction -
4.	Management contracts or agreements to provide assistance	- No transaction -

Policy and Related Parties and Connected Transactions in the Future

The Company's policy relating to connected transactions is to follow the guidelines in accordance with the the Securities and Exchange Commission. Any connected transactions shall be considered in terms of transparency, fairness and benefit to the company.

The Company operated only Investment Advisory Service by ceased other types of Securities business. The types of connected transactions are mostly investment in subsidiary and associated companies also investment in mutual fund and private fund managed by subsidiary which related to normal business activities. The groups of related parties are disclosed in the "Related Parties and Connected Transactions" table above.

Management Discussion and Analysis

1. Overall operating results for the year ended December 31, 2015

Seamico Securities Public Company Limited ("The Company") and its subsidiary incurred a net profit of Baht 59.62 million for the year ended December 31, 2015 compared with the net profit of Baht 158.14 million recorded last year. The decrease in net profit of Baht 98.52 million, was mainly from share of profit from associated companies, KT ZMICO Securities Company Limited ("KT ZMICO"), decreased by Baht 48.89 million and share of loss from Beacon Offshore Company Limited ("Beacon") increased by Baht 6.15 million. Gain on investment decreased by Baht 28.92 million. However, the fee and service income recognized from the subsidiary "Solaris Assets Management Company Limited" ("Solaris") in which the revenue has increased from Baht 56.29 million to Baht 108.94 million resulted in an increase by Baht 52.65 million because Solaris is able to manage mutual fund and private fund whereby the revenue has increased by 94 per cent. Furthermore, the Assets Under Managements have increased from Baht 16.30 billion to Baht 28.24 billion or 73 per cent. Additional, the Company has gain from sold assets classify as hold for sale of Baht 24.07 million.

Total expenses increased by Baht 89.80 million which came from finance cost of Baht 19.12 million, fee and service expenses from mutual fund selling agent of the subsidiary increased by Baht 19.47 million, personnel expenses increased by Baht 3.62 million and impairment loss on securities increased by Baht 40.19 million. From the above mentioned reasons, the Company and the subsidiaries generated net profit of Baht 59.62 million in 2015.

In 2015, KT ZMICO had a market share of 2.80 per cent in the equity market (SET & MAI excluding market share of proprietary trading) and was ranked No. 14 among securities companies. For derivatives market, KT ZMICO achieved 4.09 per cent market share and was ranked No. 9 in the derivative market.

Major Impact that affects the operations in 2015

After transferring the securities business, the Company's operating results depend largely on the operating results of KT ZMICO. The main source of income of the Company's financial statement is from share of profit of KT ZMICO under equity method which is equivalent to 49.71 per cent of issued and paid-up share capital of KT ZMICO. Moreover, other sources of income include gain on trading securities in the stock market, Investment in debts securities and direct investment, also interest and dividend income from investments in debt and equity securities for cash management in order to provide the Company with liquidity for day-to-day operations and fee and service income from private fund and mutual fund management of subsidiary ("Solaris").

The Securities Industry and the Thai Market

In 2015, the SET trading volume rose from the year 2014.

- The SET Index closed at 1,288.02 points at the end of 2015 which decreased by 14 per cent from the end of 2014 that closed at 1,497.67 points.
- The combined market capitalisation of the SET and MAI decreased from Baht 14,239 billion at the end of 2014 to Baht 12,606 billion at the end of 2015, or an decrease of 11 per cent.

- The overall average daily trading volume of the market (the SET and MAI) decreased from Baht 45.47 billion in 2014 to Baht 44.30 billion in 2015, or a decrease of 3 per cent.
- The overall average daily trading volume for derivatives contract of the derivatives market increased from Baht 147,025 contracts in 2014 to Baht 199,749 contracts in 2015, or an increase of 36 per cent.

Customer Base Expansions

- The customer base of KT ZMICO Securities Co., Ltd. increased by 6.06 per cent from 2014 from increment of KTB's customer base by 7.27 per cent from the prior year. In recent years, the Company opened 12 Cyber branches that were expand wholly of Krung Thai Bank branches throughout the country. In 2015, the securities business in foreign market of KT ZMICO grew strongly. The customers interested in investing in Laos and Vietnam market that trading volume has grew up nearly 4 times. KT ZMICO continuously rendering security business services in the group of countries around Mekong River Region. After the Company established BCEL-KT Securities Co., Ltd. in Laos in 2010, the Company entered into the joint venture agreement with MYANMAR RUBY HILL FINANCE COMPANY LIMITED, a finance company incorporated in the Republic of the Union of Myanmar, was consented to operate KTZ Ruby Hills Securities Co., Ltd in 2015 for seeking the new customer in the Republic of the Union of Myanmar.
- In 2015, Solaris Asset Management Co., Ltd, the subsidiary, launched 16 mutual funds, with approved fund size of Baht 35,427 million. As at the end of 2015, there were 68 mutual funds and private funds under management with total net asset value of Baht 28,239 million.
- On December 1, 2015, the Company has established Lumpini Asset Management Co., Ltd, a subsidiary, which is to carry out the business of purchasing or taking transfer of non-performing assets of financial institution which is its commercial bank, business funding or credit fancier license to revoke include related collateral for the purpose of asset management, development and disposals.

Underwriting business

• KT ZMICO provides security underwriting business in which the Company is being an underwriter of many securities such as government bond, state enterprise bond, ordinary share, preference share, debenture, convertible debenture, and other financial debt securities. In 2015, KT ZMIO was being a selling agent and underwriter of 21 securities with the underwriting amount of Baht 7,390 million and recorded underwriting income of Baht 102.24 million decreased from 2014 in which the Company underwrote 23 securities with the underwriting amount of Baht 9,053 million and recorded underwriting income of Baht 124.27 million.

Investment Activities

• The Company has an investment in KT ZMICO's ordinary shares at Baht 1,244.10 million with the 49.71 per cent shareholding interest in KT ZMICO.

The Company has an investment in Thanh Cong Securities J.S.C. ("TCSC"), a security company in Vietnam at Baht 156.02 million with the 18.88 per cent shareholding interest in TCSC which is the same as the previous year.

In 2014, the Company reduced the allowance for impairment for investment in amounting to Baht 9.36 million. Thereby, as at December 31, 2015, the Company has recorded an allowance for impairment for such investment in sum of Baht 54.06 million and the book value investment was shown at Baht 101.96 million.

- On October 17, 2012, the Company entered into an agreement with Soloris Asset Management Co., Ltd. which is subsidiary company. The subsidiary will manage the Company's fund for the period of one year which will be expired on October 17, 2013 and the contract will be automatically renewed for every one year. Under the agreement, the Company agreed to pay a management fee at the rate of 0.2 per cent per annum of the net asset value of the fund. As at December 31, 2015, the fund has net asset value at Baht 57 million.
- The Company has investment in ordinary shares of Beacon Offshore Company Limited ("Beacon") amounting to Baht 69.99 million with 18.70 per cent shareholding. Beacon provides sale and service of safety and survival equipment for the marine and offshore industries. As at December 31, 2015, the Company set up the allowance for impairment for investment with fully amount due to Beacon got loss on operating and is in the process of company restructuring.
- In July 2015, the Company has invested in ordinary shares of Advance Finance Public Company Limited amounting to Baht 160 million in which the Company has started to invest with 10 per cent shareholding.
- Furthermore, the Company invested in debt securities bill of exchange and corporate bond in amounting to Baht 1,024.93 million and Baht 108.93 million, respectively. In addition, the Company invested in offshore securities amounting to Baht 35.95 million and invested in foreign private equity fund amounting to Baht 13.17 million.

Local and International Awards and Recognitions

- The Company won an "Excellent" rating for the AGM 2015 assessed by the Thai Investors Association.
- The Company earned a "Very Good" rating for the Corporate Governance 2015 assessed by the Thai Institute of Director (IOD).

Financial Position

- Shareholders' equity of the Company and subsidiary decreased from Baht 2,408.49 million as at December 31, 2014 to Baht 2,335.76 million as at December 31, 2015. Shareholders' equity increased from the Company's profit in amount of Baht 59.62 million. And being decreased from payment of dividend of Baht 117.66 million and share of loss on other comprehensive income of associate include unrealized loss in available for sales investment of Baht 14.69 million.
- The Company was approved to temporary discontinue its Securities trading business and Derivatives trading business from the Office of the Securities and Exchange Commission (SEC), effective from May 1, 2009 to December 31, 2011. Subsequently, the Company was granted by the Stock Exchange of Thailand to extend the suspension period for securities and derivatives business operation until December 31, 2016 as the letter No. Bor Sor Chor. 0020/2558 dated October 12, 2015. Therefore, the Company is not required to maintain its net liquid capital as define by the SEC as from May 1, 2009 onwards.

(Million Baht)

However, since May 2, 2013 the Company was approved to reactivate its investment advisory service according to its existing Securities trading business and Derivative trading business license from the SEC by which the Company is required to maintain its net liquid capital as according to the requirement of the Notification SEC No. Kor Thor 4/2557.

As at December 31, 2015, the Company is able to maintain its net liquid capital more than the condition.

 As at December 31, 2015, the Company has debts which are bills of exchange issued to general public with credit limit of Baht 1,500 million.

2. Operating Results

During 2015, the Company and its subsidiary recorded the total income of Baht 248.84 million, a decrease of 5.85 per cent from the previous year.

	201	5	2014	4
	Amount	%	Amount	%
Fee and service income	108.94	43.78	56.29	22.10
Gains on investment	8.29	3.33	37.21	14.61
Share profit of associated company by equity method	89.57	36.00	144.61	56.78
Interest and dividend income	11.59	4.66	9.85	3.87
Gain on transfer of business to an associated company	0.06	0.02	1.73	0.68
Other income	30.39	12.21	5.00	1.96
Total income	248.84	100.00	254.69	100.00

(1) Security business income

1.1) Fee and Service Income

The Company and its subsidiary earned Baht 108.94 million of fee and service income in 2015 which came from fee and service income from private funds and mutual funds management. Fee and service income increased by Baht 52.65 million from the previous year resulted from fee and service income from Solaris by which the revenue increased by 94 per cent and Asset Under Management has increased from Baht 16.30 billion to Baht 28.24 billion or 73 per cent.

1.2) Gain on Trading in Securities

During 2015, the Company's realized gain on securities trading of Baht 8.29 million which resulted from;

-	Gain on debt securities trading	Baht	54.34	million	
-	Loss on equity securities trading	Baht	(46.05)	million	

1.3) Interest and dividend income

In 2015, the Company earned interest income of Baht 11.59 million from deposits at bank and financial institutions, investment in debt and dividend income from securities.

SEAMICO

In 2015, the Company recognized share of profit of associated company (KT ZMICO) under equity method of Baht 103.46 million. In addition, the Company recognized share of loss from Beacon Offshore Company Limited under equity method of Baht 13.89 million.

1.5) Gain on transfer of assets and business to associated company

On May 1, 2009, the Company transferred its business to KT ZMICO with the payment of Baht 500 million received from KT ZMICO. On May 4, 2009 the Company received up front payment of Baht 300 million. The remaining payment of Baht 200 million will be received within 3 years based on the operating results of KT ZMICO. The Company recognized the entire amount of consideration from the transfer of business of Baht 500 million as the associated company was able to generate 3-year cumulative EBITDA from 2009 - 2011 according to the criteria specified in the agreement.

At the date of assets transfer to KT ZMICO, the Company recognized gain on transfer of assets and business to KT ZMICO in separate financial statements of Baht 185 million. However, the Company recognized such gain on transfer of assets and business to KT ZMICO as income in the consolidated financial statement of Baht 94 million according to the shareholding percentage of the third parties in KT ZMICO at 50.55 per cent. The remaining amount of Baht 91 million was presented as "unrealized gain on transfer of assets to the associated company" in the consolidated statement of financial position.

The Company will realize such "unrealized gain on transfer of assets to the associated company" as income when the Company has lower percentage of shareholding in KT ZMICO or when KT ZMICO sells such transferred assets to the third parties.

In 2009 - 2012, the separate financial statements additionally recorded gain on transfer of assets and business to KT ZMICO of Baht 200 million. However, the Company recognized such gain on transfer of assets and business to associated company as income of Baht 101.10 million in the consolidated financial statement according to the shareholding percentage of the third parties in KT ZMICO at 50.55 per cent. The remaining amount of Baht 98.9 million was presented as "unrealized gain on transfer of assets to the associated company" in the consolidated statement of financial position.

In addition, KT ZMICO transferred assets to the third parties. Therefore, the Company reversed "unrealized gain on transfer of assets to the associated company" and recorded gain on transfer of assets and business to associated company of Baht 34.54 million.

During 2013 - 2015, KT ZMICO sold part of transferred assets to the third parties, therefore, the Company recorded "Unrealized gain on transfer of asset to the associated company" as gain on transfer assets and business to associated company in consolidated financial statement of Baht 7.70 million.

At the end of 2015, the total unrealized gain on transfer of assets to the associated company was Baht 148.40 million which is summarized in the table below.

	Gain on transfer of asset		Unrealized gain on
	Separated Consolidate		transfer of asset
	(income)	(income)	(liabilities)
Recorded as at tranferred date (May 2, 2009)	185.51	93.77	91.74
In 2009 - 2012			
Increased gain on transfer of business			
to KT ZMICO	200.00	101.00	98.90
KT ZMICO sold the transferred assets			
to the third party	-	34.54	(34.54)
In 2013 - 2015			
KT ZMICO sold the transferred assets			
to the third party	-	7.70	(7.70)
Balance as at December 31, 2015			148.40

(Million Baht)

1.6) Other income

In 2015, other income mainly from gain on sale the assets classified as held for sales which are land and condominium in amount of Baht 24.07 million.

(2) Securities Business Expenses

In 2015, The Company had total expenses of Baht 192.4 million, an increase of Baht 89.8 million or 88 per cent from previous year.

	2015		201	4
	Amount	%	Amount	%
Finance cost	19.13	9.94	0.01	0.01
Fees and services expenses	40.45	21.02	20.98	20.45
Bad debts and doubtful debts	88.27	45.88	82.66	80.56
Operating expenses	2.70	1.40	(2.70)	(2.63)
Impairment loss on securities (reversal)	41.85	21.75	1.66	1.62
Total expenses	192.40	100.00	102.61	100.00

(Million Baht)

2.1) Finance cost

Finance cost was interest expenses of bills of exchange which issued by the Company for borrowing with the interest rate 3.40 - 3.60 % per annum.

2.2) Fee and Service Expenses

In 2015, Fees and Service expenses were at Baht 40.45 million which mainly incurred from agent fees for selling unit trusts and annual fee for mutual fund management of subsidiary company.

2.3) Bad debts and doubtful debts

During 2015, the Company set up allowance for doubtful debts amounting to Baht 2.70 million due to the collateral value has decreased from the ended of 2014.

2.4) Impairment loss on securities (reversal)

The Company reversed impairment loss on investment of Thanh Cong Securities Company J.S.C. amounting to Baht 9.36 million. However, the Company set up impairment loss on investment of Beacon Offshore Ltd. amounting to Baht 51.21 million.

(3) Operating Expenses

Major portion of operating expenses were personnel expenses and consulting fees which accounted for 48 per cent and 12 per cent of total operating expenses respectively. Total operating expenses increased by Baht 5.6 million or 7 per cent from previous year was resulted from personnel expense increased by Baht 3.6 million, due to the annual increment of salary, advisory fee increased by Baht 1.7 million and other expenses increased by Baht 2.13 million.

(4) Profit Margin

In 2015, the net profit margin decreased from 62.09 per cent at the end of 2014 to 23.96 per cent at the end of 2015. This resulted from share of profit of associated companies under equity method decreased by Baht 55.04 million, finance cost increased by Baht 19.12 million, fee and service expenses increased by Baht 19.48 million, personnel expenses increased by Baht 3.62 million, advisory fee increased by Baht 1.70 million and impairment loss from investment increased by Baht 40.19 million.

(5) Return on Equity

Return on equity was 2.49 per cent in 2015 which decreased from 6.70 per cent in 2014.

3. Operating Results Compared with Budget

-Not Applicable-

Financial Position

1. Assets

1.1 Component of Assets

As at December 31, 2015, the Company and its subsidiary had total assets of Baht 3,500.71 million by which 59 per cent was current assets and 41 per cent was non-current assets.

Major changes to assets were as follows:

Cash and Cash Equivalent

Cash and cash equivalents as at December 31, 2015 were Baht 404.70 million, an increase of Baht 102.10 million, or 34 per cent from year 2014 (See details in 3.1 Cash Flow).



Cash at financial institution

Cash at financial institution was consist of the certificates of deposit in foreign institutions of Baht 52 million and fixed deposit amounting Baht 25 million of the subsidiary.

• Investment in Securities

During the year 2015, the Company reversed allowance for loss on impairment for ordinary shares of Thanh Cong Securities J.S.C. ("TCSC") of Baht 9.36 million which resulting in book value of TCSC has increased to Baht 101.96 million from the original cost of Baht 156 million.

In additions, the Company has entered into an agreement with Solaris Asset Management Co., Ltd., which is subsidiary company, to manage the Company's private fund. Total net asset value as at December 31, 2015 was Baht 57 million.

The Company has investment in ordinary shares of Advance Finance Public Company Limited amounting to Baht 160 million in which the Company has started to invest with 10 per cent shareholding.

Furthermore, the Company invested in debt securities - bill of exchange and corporate bond in amounting to Baht 1,024.93 million and Baht 108.93 million, respectively. In addition, the company invested in offshore securities amounting to Baht 35.95 million and invested in foreign private equity fund amounting to Baht 13.17 million.

Investment in subsidiary company

Solaris Asset Management Co., Ltd.

On January 29, 2014, the extraordinary shareholders' meeting of the subsidiary company has passed a special resolution to increase its share capital of Baht 9,900,000, from Baht 115,500,000 to Baht 125,400,000 by issuing additional 1,800,000 ordinary shares with the par value of Baht 5.5 per share and will be sold to the existing shareholders at the par value, in order to be used as working capital and expand its business. The subsidiary company already received cash for such increased share capital on March 6, 2014 and registered the increase in authorized share capital and issued and paid-up share capital with the Registrar of Partnerships and Companies on March 11, 2014.

On February 27, 2014 the Board of Directors' meeting has passed a resolution to approve the Company entered into the agreement with Evolution Capital Public Company Limited to purchase shares in Solaris Asset Management Co., Ltd., the subsidiary, totally 4,550,000 shares at Baht 1.48317 per share, total amount Baht 6,748,423.50. With the condition that within the period of 2 years from the payment date, if the Company can sell all of its shares in Solaris Asset Management Co., Ltd. to the third party at the higher purchase price per share after the deduction of any applicable taxes and necessary and reasonable expenses (if any) than the price per share received from Evolution Capital Public Company Limited. The Company will pay the difference arising on shares of 4,550,000 shares to Evolution Capital Public Company Limited. On February 28, 2014 the Company purchased such shares from Evolution Capital Public Company Limited already with difference loss arising from the purchase of Baht 5,563,540. Consequently, this increases a holding of the Company in subsidiary to 100%.

On February 27, 2015, the Board of Investment Committee's meeting passed the resolution to invest in ordinary shares of Lumpini Asset Management Co., Ltd. which is the Company's subsidiary. The subsidiary has issued and paid-up share capital of Baht 25 million for 2,500,000 ordinary shares with the par value of Baht 10 per share. As at December 31, 2015, the shareholding of the Company in subsidiary is 100%.

Investment in associated companies

KT ZMICO Securities Co., Ltd

On December 3, 2014, the Board of Investment Committee's meeting passed the resolution to buy additional investment in ordinary shares in KT ZMICO Securities Co., Ltd. which is the Company's associated company amounting 99,000 shares at Baht 19.18 each from the existing shareholder and on June 17, 2015, the Board of Investment Committee's meeting acknowledged an additional buyer investment in ordinary shares in KT ZMICO Securities Co., Ltd. amounting 170,000 shares at Baht 27.60 each from the existing shareholder. As a result, the shareholding in this associated company has increased from 49.64% to 49.71%.

Beacon Offshore Ltd.

On March 21, 2014, the Company entered into an investment agreement to purchase 2 million ordinary shares of Beacon Offshore Ltd., the share has par value of Baht 10 per share, totally in amount of Baht 60 million, which is 19.05% of total shares. Beacon is provides sale and service of safety and survival equipment for the marine and offshore industries. On March 25, 2015 the Board of Investment Committee's meeting passed the resolution to buy additional investment in ordinary shares in Beacon Offshore Ltd. which is the Company's associated company amounting 768,205 shares at Baht 13 each from Beacon's capital increase. As a result, the shareholding in this associated company has increased from 19.05% to 21.62%. However, on December 24, 2015, the extraordinary shares to 14,806,000 ordinary shares with the par value of Baht 10 per share. The Company did not purchase the additional such shares increase. As a result, the shareholding in this associated company did not purchase the additional such shares increase. As a result, the shareholding in this associated company did not purchase the additional such shares increase. As a result, the shareholding in this associated company did not purchase the additional such shares increase. As a result, the shareholding in this associated company did not purchase the additional such shares increase. As a result, the shareholding in this associated company did not purchase the additional such shares increase. As a result, the shareholding in this associated company has decreased from 21.62% to 18.70% of issued and paid-up share capital of the associated company.

On December 31, 2015, the Company has fully reserved for impairment loss of investment in Beacon Offshore Ltd., in separate financial statement of Baht 69.99 million and in consolidated financial statement of Baht 51.21 million due to Beacon Offshore Ltd., has operating loss and is in the process of company restructuring.

As at December 31, 2015, the Company had investment in two associated companies comprising (1) KT ZMICO Securities Co., Ltd with the shareholding interest of 49.71per cent which the investment under cost method and equity method were Baht 1,244.10 million and

Baht 1,328.47 million, respectively, and (2) Beacon Offshore Co., Ltd with the shareholding interest of 18.70 which the investment under cost method and equity method were Baht 69.99 million, and Baht 51.21 million, respectively with fully reserved for impairment loss.

Securities Business Receivables

Securities business receivables as at December 31, 2015 were Baht 11.57 million consisted of securities business receivables for proprietary trading at Baht 7.52 million and Securities Business receivables under litigation at Baht 62.65 million with related deduction of allowance for doubtful account of Baht 58.61 million. However, The Company has already reserved full amount of provision for doubtful accounts as per the SEC guideline.

Building improvements and equipment - net

Building improvement and equipment - net as at December 31, 2015, increased by Baht 1.57 million or 16 per cent from year 2014 because the Company purchase office equipment, and motor vehicle totalling Baht 4.65 million and the Company depreciated its assets amounting to Baht 3.08 million as according to their useful lives.

Assets classified as held for sale - net

In September 2009, the Company received the land with total area of 26 Rai and 93 square wah at Amphur Talang , Phuket from debtor in bill of exchange that had matured but unable to be redeemed by the issuer to settle its debt amounting to Baht 157 million. The land was appraised at Baht 220 million by an independent appraisal. Subsequently in December 2014, the Company entered into an agreement to buy and to sell land with the contract price of Baht 183.63 million. The Company received deposit amounting Baht 39.63 million. According to agreement, the Company must transfer the land to the buyer if the Company received the remaining portion of Baht 144 million within one year after the agreement date.

The remaining land amounting Baht 8 million was the land and condominium in settlement from debtors. In the fourth quarter of 2015, the Company sold the condominium to the third party with loss on sold Baht 0.52 million and sold land to the third party with gain on sold Baht 24.58 million.

1.2 Quality of Assets

In the Financial statement, the Company recorded a revaluation adjustment of assets according to accounting standards and the SEC's rule. The major assets can be summarised as follows:

Investment

As at December 31, 2015, the Company had total investments of Baht 1,575 million (original cost was Baht 1,644 million), or 45 per cent of total assets which the details are as follows :-

Classification	Cost/	Fair value
	Amortised cost	
Trading securities		
Equity securities - Listed securities	103.43	91.22
Debt securities - Corporate bond	108.94	110.95
Debt securities - Bill of exchange	1,024.93	1,035.14
Total	1,237.30	1,237.31
Add Revaluation adjustments	0.01	-
Total Trading securities - net	1,237.31	1,237.31
Available-for-sale securities		
Equity securities - Listed securities	76.89	61.60
Less Revaluation adjustments	(15.29)	-
Total available-for-sale securities - net	61.60	61.60
General investments		
Ordinary shares	330.03	275.96
Preferred shares	0.13	0.13
Total	330.16	276.09
Less Allowance for loss on impairment	(54.07)	-
Total General investments - net	276.09	276.09
Total investments - net	1,575.00	1,575.00

(Million Baht)

The proportions of investment as at December 31, 2015 are as follows;

Investment in listed securities	10	per cent
Investment in corporate bond and bill of exchange	73	per cent
Investment in general investment	17	per cent

• Securities Business Receivables and Accrued Interest Receivables

The Company had total securities receivables and accrued interest receivables as at December 31, 2015 of Baht 70.18 million including securities business receivables for proprietary trading of Baht 7.52 million and the remaining amount of Baht 62.66 million is Securities Business receivables under litigation with allowance for doubtful debt of Baht 58.61 million, or 84 per cent of related loans. The Company's policy is to closely monitor all securities receivables and in cases where any client fails to settle a transaction, will engage in negotiations as the first step. If a settlement with a client cannot be negotiated or if a debtor refuses to settle a debt, legal steps will then be taken.

2. Liabilities

2.1 Other borrowings

As at December 31, 2015, the Company has other borrowings, as follows:

			As at December 31, 2015 Residual maturities					
	Interest rate per annum (%)	Within 1 year1 - 5 yearsOver 5 yearsTotalBahtBahtBahtBaht						
<u>Other borrowings</u> Bill of exchange	3.40 - 3.60	969,504,592	-	-	969,504,592			
Total other borrowings		969,504,592	-	-	969,504,592			

(As at December 31, 2014, no other borrowings)

2.2 Deposit received in advance

On December 29, 2014, the Company entered into an agreement to buy and to sell land with the contract price of Baht 183.63 million. The land was the Company's asset classified as held for sale with the book value of Baht 157.31 million. The Company received deposit amounting Baht 39.63 million. According to the agreement, the Company must transfer land to the buyer if the Company received the remaining portion of Baht 144 million within one year after the agreement date.

During the year 2015, the Company received deposit in addition of Baht 7.2 million which was recorded as deposit received in advance. On December 22, 2015, the Company sold land and transferred the land title to buyer, In addition, the Company received the remaining portion of Baht 144 million with gain on sale of Baht 24.58 million.

3. Liquidity

3.1 Cash Flow

Cash and cash equivalents as at December 31, 2015 were Baht 404.7 million which increased from December 31, 2014 by Baht 102.1 million. The summary of cash-in flow and cash-out flow from various activities are shown in the following table.

Activities	Million Baht
Cash used in Operating Activities	(835.7)
Cash provided by Investing Activities	105.1
Cash provided by Financing Activities	832.7
Net increase in Cash and Cash Equivalent	102.1

The Company has used cash in the activities below to generate greater income and facilitate liquidity.

Operating Activities

During 2015, cash from operating activities decreased by Baht 835.7 million which came from the following transactions.

Cash decreased from

- Deposit at financial institution increased by Baht 15.4 million.
- Investment in trading securities increased by Baht 831.7 million.
- Securities business receivables increased by Baht 4.2 million.
- Other liabilities decreased by Baht 2.6 million.

Cash increased from

- Operating activities by Baht 7.4 million.
- Other assets decreased by Baht 5.8 million.
- Securities business payable and accrued expense increased by Baht 5.0 million.

Investing Activities

During 2015, cash from investing activities increased by Baht 105.1 million.

Cash decreased from

- Cash paid for purchase of general investment Baht 173.2 million.
- Cash paid for purchase of available for sales investments Baht 69.5 million.
- Cash paid for capital increase in associates of Baht 14.7 million.
- Cash paid for purchase of equipment and intangible assets of Baht 4.7 million.

Cash increased from

- Cash received from sales of asset held for sales of Baht 146.6 million.
- Cash received from interest and dividend from investments in securities of Baht 4.4 million.
- Cash received from dividend from associate (KT ZMICO Securities Co., Ltd) of Baht 216.2 million.

• Financing Activities

During 2015, cash from financing activities increased by Baht 832.7 million due to the net borrowing by issued bills of exchange by Baht 950.4 million and Baht 117.7 million from dividend payment to shareholders.

3.2 Significant Liquidity Ratios

The Company had enough liquidity as indicated by the liquidity ratios in the table below.

	Dec 31, 2015	Dec 31, 2014
Liquid Assets to Total Assets Ratio (%)	50.88	29.47
Net Liquid Capital Ratio (NCR) (%)	N/A	N/A

Since May 1, 2009, The Company was approved to temporary cease its operation on securities and derivatives business from the Securities and Exchange Commission, therefore the Company is not required to maintain its net liquid capital.

4. Capital expenditure

Capital expenditure on investment

See topic "Investment in Securities" under Financial Position 1. Assets and "Investing Activities" under Liquidity 3.1 Cash Flow.

5. Sources of Capital

5.1 Adequacy of Capital Structure

The debt to equity ratio as at December 31, 2015 and 2014 were 0.50 times and 0.10 times, respectively.

5.2 Shareholders' equity

As at December 31, 2015, shareholders' equity totalled Baht 2,335.76 million, a decrease of Baht 72.72 million, or 3.02 per cent from December 31, 2014. The shareholders' equity increased from net profit for the year 2015 of Baht 59.62 million. Shareholders' equity decreased from surplus on re-measuring available-for-sale investments and share of other comprehensive loss of an associated company of Baht 14.68 million, and dividend payment of Baht 117.66 million.

5.3 Liabilities

The Company has debts which are bills of exchange issued to general public with credit limit of Baht 1,500 million.

REPORT OF THE INDEPENDENT CERTIFIED PUBLIC ACCOUNTANTS

REPORT OF THE INDEPENDENT CERTIFIED PUBLIC ACCOUNTANTS

TO THE SHAREHOLDERS AND BOARD OF DIRECTORS

SEAMICO SECURITIES PUBLIC COMPANY LIMITED

We have audited the consolidated financial statements of Seamico Securities Public Company Limited and its subsidiary, and the separate financial statements of Seamico Securities Public Company Limited which comprise the consolidated and separate statements of financial position as at December 31, 2015, and the related consolidated and separate statements of profit or loss and other comprehensive income, changes in owners' equity and cash flows for the year then ended, and notes, comprising a summary of significant accounting policies and other explanatory information.

Management's Responsibility for the Financial Statements

Management is responsible for the preparation and fair presentation of these financial statements in accordance with Thai Financial Reporting Standards, and for such internal control as management determines is necessary to enable the preparation of financial statements that are free from material misstatement, whether due to fraud or error.

Auditor's Responsibility

Our responsibility is to express an opinion on these financial statements based on our audit. We conducted our audit in accordance with Thai Standards on Auditing. Those standards require that we comply with ethical requirements and plan and perform the audit to obtain reasonable assurance about whether the financial statements are free from material misstatement.

An audit involves performing procedures to obtain audit evidence about the amounts and disclosures in the financial statements. The procedures selected depend on the auditor's judgment, including the assessment of the risks of material misstatement of the financial statements, whether due to fraud or error. In making those risk assessments, the auditor considers internal control relevant to the entity's preparation and fair presentation of the financial statements in order to design audit procedures that are appropriate in the circumstances, but not for the purpose of expressing an opinion on the effectiveness of the entity's internal control. An audit also includes evaluating the appropriateness of accounting policies used and the reasonableness of accounting estimates made by management, as well as evaluating the overall presentation of the financial statements.

We believe that the audit evidence we have obtained is sufficient and appropriate to provide a basis for our audit opinion.



Opinion

In our opinion, the aforementioned consolidated and separate financial statements present fairly, in all material respects, the financial positions of Seamico Securities Public Company Limited and its subsidiary and of Seamico Securities Public Company Limited as at December 31, 2015, and financial performance and cash flows for the year then ended in accordance with Thai Financial Reporting Standards.

C. Timpaseatter

Chavala Tienpasertkij Certified Public Accountant (Thailand) Registration No.4301 DELOITTE TOUCHE TOHMATSU JAIYOS AUDIT CO., LTD.

BANGKOK February 26, 2016

Statements of Financial Position

Seamico Securities Public Company Limited and its Subsidiary As At December 31, 2015

					BAHT
	Notes	Notes CONSOLIDATED SEPA	CONSOLIDATED		RATE
		FINANCIAL STATEMENTS		FINANCIAL S	TATEMENTS
		2015	2014	2015	2014
ASSETS					
Cash and cash equivalents	5	404,702,084	302,602,464	343,844,697	281,723,738
Deposits at financial institutions	6	77,631,063	62,193,218	52,074,041	50,155,821
Securities business receivables - net	7	11,570,101	10,102,377	11,570,101	10,102,377
Investments - net	9.1	1,575,003,123	506,356,725	1,571,572,623	506,356,725
Investments in subsidiary and					
associated companies - net	10	1,328,467,230	1,499,565,987	1,355,983,905	1,349,467,800
Building improvements and equipment - net	11	11,092,002	9,521,080	8,046,649	8,240,790
Intangible assets - net	12	4,723,485	4,713,307	3,320,549	3,322,150
Deferred tax assets - net	13	66,746,633	62,003,829	29,285,053	30,560,186
Assets classified as held for sale - net	14	688,014	162,873,800	688,014	162,873,800
Other assets	15	20,091,065	19,601,976	5,537,902	2,646,443
TOTAL ASSETS		3,500,714,800	2,639,534,763	3,381,923,534	2,405,449,830

Notes to the financial statements form an integral part of these financial statements



Statements of Financial Position (Continued)

Seamico Securities Public Company Limited and its Subsidiary As At December 31, 2015

					BAHT
	Notes	CONSOL	IDATED	SEPAI	RATE
		FINANCIAL S	TATEMENTS	FINANCIAL S	TATEMENTS
		2015	2014	2015	2014
LIABILITIES AND OWNERS' EQUITY					
LIABILITIES					
Securities business payable - net		8,493,954	4,425,775	8,493,954	4,425,775
Accrued expenses		14,069,643	13,110,320	7,017,293	10,238,062
Unrealized gain on transfer of business to					
an associated company	36	148,395,063	148,451,960	-	-
Other borrowing	16	969,504,592	-	969,504,592	
Employment benefits obligation	17	6,342,043	4,651,990	4,938,716	3,485,103
Deposit received in advance	18	-	39,629,250	-	39,629,250
Other liabilities	19	18,148,431	20,780,016	14,698,140	13,664,086
Total liabilities		1,164,953,726	231,049,311	1,004,652,695	71,442,276
OWNERS' EQUITY					
Share capital					
Authorized share capital					
1,883,929,172 ordinary shares of Baht 0.50 each		941,964,586	941,964,586	941,964,586	941,964,586
Issued and paid-up share capital					
1,307,736,926 ordinary shares of Baht 0.50 each,					
fully paid	20	653,868,463	653,868,463	653,868,463	653,868,463
Premium on share capital	23	1,496,406,747	1,496,406,747	1,496,406,747	1,496,406,747

Statements of Financial Position (Continued)

Seamico Securities Public Company Limited and its Subsidiary As At December 31, 2015

	Notes	CONSOL	CONSOLIDATED FINANCIAL STATEMENTS		RATE
		FINANCIAL S			TATEMENTS
		2015	2014	2015	2014
LIABILITIES AND OWNERS' EQUITY					
(CONTINUED)					
Other components of equity		(11,110,995)	2,956,023	(6,347,606)	-
Retained earnings					
Appropriated					
Statutory reserve	24	108,383,352	108,383,352	108,383,352	108,383,352
Unappropriated		92,773,579	151,430,939	124,959,883	75,348,992
Difference arising on disposal of partial interest					
in subsidiary	10	(4,560,072)	(4,560,072)	-	-
Total owners' equity		2,335,761,074	2,408,485,452	2,377,270,839	2,334,007,554
TOTAL LIABILITIES AND OWNERS' EQUITY		3,500,714,800	2,639,534,763	3,381,923,534	2,405,449,830

BAHT

Notes to the financial statements form an integral part of these financial statements



Statements of Profit or Loss and Other Comprehensive Income

Seamico Securities Public Company Limited and its Subsidiary For The Year Ended December 31, 2015

					ВАНТ
	Notes	CONSOLI	DATED	SEPAR	ATE
		FINANCIAL ST	TATEMENTS	FINANCIAL ST	TATEMENTS
		2015	2014	2015	2014
REVENUES					
Fee and service income	25	108,943,373	56,293,566	-	-
Gain on investments	9.2	8,292,537	37,213,830	8,664,330	37,213,830
Share of profit of associated company accounted					
for under equity method		89,572,456	144,613,632	-	-
Interest and dividend income		11,590,171	9,839,704	227,108,986	73,695,605
Gain on transfer of business to an associated					
company	36	56,897	1,730,934	-	-
Other income		30,385,709	4,998,051	30,008,574	4,631,500
Total revenues	-	248,841,143	254,689,717	265,781,890	115,540,935
EXPENSES					
Finance cost		19,130,925	8,802	19,130,925	8,802
Fee and service expenses	26	40,454,446	20,975,365	648,117	500,869
Operating expenses					
Personnel expenses		43,040,235	39,418,397	18,631,649	20,713,264
Premises and equipment expenses		10,847,612	11,274,299	6,066,827	5,735,451
Directors' remuneration	27	7,994,550	10,139,666	6,139,550	9,069,666
Consulting fee		10,705,492	9,003,963	8,610,176	7,914,146
Communication and information expenses		2,960,832	2,229,879	1,244,056	1,131,424
Other expenses	28	12,725,803	10,596,202	8,149,721	7,273,254
Bad debts and doubtful accounts		2,698,173	(2,698,173)	2,698,173	(2,698,173)
Impairment loss on securities (reversal)	30	41,846,758	1,660,421	23,801,203	(11,611,145)
Total expenses	-	192,404,826	102,608,821	95,120,397	38,037,558
INCOME BEFORE INCOME TAX	-	56,436,317	152,080,896	170,661,493	77,503,377
NCOME TAX (EXPENSES) BENEFIT	31	3,188,233	5,383,526	(2,862,034)	(2,946,538)
NET INCOME	-	59,624,550	157,464,422	167,799,459	74,556,839

Statements of Profit or Loss and Other Comprehensive Income (Continued)

Seamico Securities Public Company Limited and its Subsidiary For The Year Ended December 31, 2015

		001001	њатер		DATE
Note:	S	CONSOL		SEPAI	
		FINANCIAL S		FINANCIAL S	
OTHER COMPREHENSIVE INCOME & OSS		2015	2014	2015	2014
OTHER COMPREHENSIVE INCOME (LOSS)					
Items that will be reclassified subsequently to profit or loss					
Share of loss on other comprehensive income of associates		(7,710,412)	(1,527,202)		
		(7,719,412)	(1,537,393)	-	-
Remeasurement of defined benefit obligation		(370,542)	-	(532,193)	-
Share of loss on remeasurement of defined benefit		(222)			
obligation of an associated company		(222,663)	-	-	-
Income tax relating to items that will be reclassified		(22,220)			
subsequently		(32,330)	-	-	-
Items that will be reclassified subsequently to profit or loss		(7.024.507)		(7.024.507)	
Changes in fair value of available-for-sale securities	9.4	(7,934,507)	-	(7,934,507)	-
Reclassification adjustments relating to					
available-for-sale investments disposed	0.4		0(4.150		0(4.150
in the period	9.4	-	964,158	-	964,158
Income tax relating to items that will be reclassified	.	1 50 6 00 1	(100.001)	1 50 6 00 1	(100.001
subsequently	9.4	1,586,901	(192,831)	1,586,901	(192,831
Other comprehensive income (loss) for the period,		(14 (00 550)			551.005
net of income tax	-	(14,692,553)	(766,066)	(6,879,799)	771,327
FOTAL COMPREHENSIVE INCOME FOR THE PERIOD	=	44,931,997	156,698,356	160,919,660	75,328,166
NET PROFIT ATTRIBUTABLE TO:					
Owners of the parent		59,624,550	158,137,870	167,799,459	74,556,839
Non-controlling interests	-	-	(673,448)		
	=	59,624,550	157,464,422		
FOTAL COMPREHENSIVE INCOME					
ATTRIBUTABLE TO:					
Owners of the parent		44,931,997	157,371,804	160,919,660	75,328,16
Non-controlling interests		-	(673,448)		
	-	44,931,997	156,698,356		
EARNINGS PER SHARE	=				
BASIC EARNINGS PER SHARE	BAHT	0.046	0.121	0.128	0.057
WEIGHTED AVERAGE		0.0.0	0.121	0.120	0.007

Notes to the financial statements form an integral part of these financial statements

												BAHT
					CONSOLIDATED 1	CONSOLIDATED FINANCIAL STATEMENTS	ENTS					
	Notes	Issued and	Share	Premium	Other components of equity	nts of equity	Appropriated	Unappropriated	Difference arising	Total equity	Non-controlling	Total
		paid-up	subscription	on share	Surplus (deficit)	Share of other	retained earnings	retained earnings	on disposal of	attributable	interests	owners'
		share capital	received	capital	on re-measuring	comprehensive	Statutory	(deficit)	partial interest	to owners of		equity
			in advance		available-for-sale	income (loss)	reserve		in subsidiary	the parent		
					investments	of an associated						
						company						
Balance as at January 1, 2014		653,868,463	,	1,496,406,747	(771,327)	4,493,416	108,383,352	110,960,723	1,003,468	2,374,344,842	1,858,332	2,376,203,174
Total comprehensive income				,	771,327	(1,537,393)		158,137,870	,	157,371,804	(673,448)	156,698,356
Difference arising on change of partial												
interest in subsidiary									(5,563,540)	(5,563,540)	,	(5,563,540)
Non-controlling interests decreased				,		,					(1, 184, 884)	(1, 184, 884)
Dividend	21							(117,667,654)		(117,667,654)		(117,667,654)
Ending balance as at December 31, 2014		653,868,463		1,496,406,747		2,956,023	108,383,352	151,430,939	(4,560,072)	2,408,485,452		2,408,485,452
Balance as at January 1, 2015		653,868,463		1,496,406,747		2,956,023	108,383,352	151,430,939	(4,560,072)	2,408,485,452		2,408,485,452
Total comprehensive income					(6,347,606)	(7,719,412)		58,999,015		44,931,997	,	44,931,997
Difference arising on change of partial												
interest in subsidiary				ı	·	·	·	·	ı	ı	ı	·
Non-controlling interests decreased				ı	ı	ı	ı	·	ı	ı	ı	·
Dividend	21							(117,656,375)		(117,656,375)		(117,656,375)
Ending balance as at December 31, 2015		653,868,463		1,496,406,747	(6,347,606)	(4,763,389)	108,383,352	92,773,579	(4,560,072)	2,335,761,074		2,335,761,074

Statements of Changes in Owners' Equity

Seamico Securities Public Company Limited and its Subsidiary

For The Year Ended December 31, 2015

Notes to the financial statements form an integral part of these financial statements

Seamico Securities Public Company Limited

	(conunued)
- 	Eduity
	UWNERS
	Unanges in
Je eresererer	Statements of L

Seamico Securities Public Company Limited and its Subsidiary

For The Year Ended December 31, 2015

					SEPARATE FINANCIAL STATEMENTS	IMENTS		
	Notes	Issued and paid-up share capital	Share subscription received in advance	Premium on share capital	Other components of equity Surplus (deficit) on re-measuring available- for-sale investments	Appropriated retained carnings Statutory reserve	Unappropriated retained earnings	Total owners' equity
Balance as at January 1, 2014		653,868,463		1,496,406,747	(771,327)	108,383,352	118,459,807	2,376,347,042
Total comprehensive income					771,327		74,556,839	75,328,166
Dividend	21						(117,667,654)	(117,667,654)
Ending balance as at December 31, 2014		653,868,463		1,496,406,747	-	108,383,352	75,348,992	2,334,007,554
Balance as at January 1, 2015		653,868,463		1,496,406,747		108,383,352	75,348,992	2,334,007,554
Total comprehensive income Dividend	21				(6,347,606) -		167, 267, 266 (117, 656, 375)	160,919,660 (117,656,375)
Ending balance as at December 31, 2015		653,868,463		1,496,406,747	(6,347,606)	108,383,352	124,959,883	2,377,270,839

Notes to the financial statements form an integral part of these financial statements

BAHT

Statements of Cash Flows

Seamico Securities Public Company Limited and its Subsidiary For The Year Ended December 31, 2015

	CONSOLI		SEPAR	
	FINANCIAL S		FINANCIAL ST	
Notes	2015	2014	2015	2014
CASH FLOWS FROM OPERATING ACTIVITIES				
Income before income tax	56,436,317	152,080,896	170,661,493	77,503,377
Adjustments				
Depreciation and amortization	3,140,895	3,230,519	2,162,142	1,504,509
Gain on disposal of assets classified as held for sale	(24,067,045)	(1,435,534)	(24,067,045)	(1,435,534)
Gain on sales of office equipment	-	(27,157)	-	(5,856)
Bad debt and doubtful accounts (reversal)	2,698,173	(2,698,173)	2,698,173	(2,698,173)
Unrealized (gain) loss on re-measuring trading investments	7,261,360	(7,211,950)	6,889,567	(7,211,950)
Gain on sale of available-for-sale investments	-	(696,114)	-	(696,114
Impairment loss (reversal) from equity securities	(9,361,357)	1,660,421	(9,361,357)	1,660,421
Impairment loss (reversal) from investment in subsidiary	-	-	(36,824,105)	(13,271,566)
Impairment loss (reversal) from investment in associate	51,208,115	-	69,986,665	-
Share of profit of an associated company accounted				
for under equity method	(89,572,456)	(144,613,632)	-	-
Gain on transfer of business to an associated company	(56,897)	(1,730,934)	-	-
Finance cost	19,130,925	8,802	19,130,925	8,802
Interest and dividend income	(11,590,171)	(9,839,705)	(227,108,986)	(73,695,605)
Employee benefit expenses (reversal)	1,319,511	6,073	921,420	(317,162)
Cash received from interest	6,125,829	9,447,856	5,517,552	9,097,017
Cash paid for income tax	(5,307,900)	(1,731,654)	(5,307,900)	(194,059)
Gain (loss) from operating before changes				
in operating assets and liabilities	7,365,299	(3,550,286)	(24,701,456)	(9,751,893)
(Increase) decrease in operating assets				
Deposit at financial institutions	(15,437,845)	(62,193,218)	(1,918,220)	(50,155,821)
Investments in trading securities	(831,719,873)	(99,863,545)	(827,917,580)	(99,863,545)
Securities business receivables	(4,165,897)	51,075,875	(4,165,897)	51,075,875
Other assets	5,791,910	(9,146,416)	3,327,944	(1,134,183)
Increase (decrease) in operating liabilities				· · · · · ·
Securities business payable	4,068,179	(49,812,687)	4,068,179	(49,812,687)
Accrued expenses	959,323	5,870,913	(3,220,769)	4,620,934
Other liabilities	(2,593,214)	7,173,981	1,072,425	614,838
Net cash from operating activities	(835,732,118)	(160,445,383)	(853,455,374)	(154,406,482)

107

Statements of Cash Flows (Continued)

Seamico Securities Public Company Limited and its Subsidiary For The Year Ended December 31, 2015

		CONSOLI	DATED	SEPAR	RATE	
		FINANCIAL S	FINANCIAL STATEMENTS		FINANCIAL STATEMENTS	
	Notes	2015	2014	2015	2014	
CASH FLOWS FROM INVESTING ACTIVITIES						
Cash paid for purchase of investments		(173,214,400)	-	(173,214,400)	-	
Cash paid for purchase available for sale securities		(69,541,635)	-	(69,541,635)	-	
Proceeds from disposal of investments		-	10,696,114	-	10,696,114	
Cash paid for purchase of investment in subsidiary		-	-	(25,000,000)	(9,900,000)	
Cash paid for purchase of investment in associates		(14,678,665)	(61,898,820)	(14,678,665)	(61,898,820)	
Cash paid for repurchase in subsidiary		-	(6,748,424)	-	(6,748,424)	
Cash paid for acquisition of equipment		(4,650,195)	(9,581,389)	(1,966,400)	(8,980,447)	
Proceeds from disposal of equipment		-	71,573	-	15,789	
Cash paid for acquistion of intangible assets		(71,800)	(93,320)	-	-	
Proceeds from sale of assets classified as held for sale		146,623,581	3,755,113	146,623,581	3,755,113	
Proceeds from interest and dividend						
from investments in securities		4,491,243	2,641,553	4,480,243	2,641,553	
Cash received from dividend of an associated company		216,199,688	64,266,300	216,199,688	64,266,300	
Deposit received from disposal of asset held for sale		-	39,629,250	-	39,629,250	
Net cash from investing activities		105,157,817	42,737,950	82,902,412	33,476,428	
CASH FLOWS FROM FINANCING ACTIVITIES						
Cash paid on liabilities under finance lease agreements		(51,360)	(34,240)	(51,360)	(34,240)	
Cash received from other borrowings		2,010,381,656	-	2,010,381,656	-	
Cash paid for other borrowings		(1,060,000,000)	-	(1,060,000,000)	-	
Cash paid for dividend		(117,656,375)	(117,667,654)	(117,656,375)	(117,667,654	
Net cash from financing activities		832,673,921	(117,701,894)	832,673,921	(117,701,894)	
Net increase (decrease) in cash and cash equivalents		102,099,620	(235,409,327)	62,120,959	(238,631,948	
Cash and cash equivalents as at January 1,		302,602,464	538,011,791	281,723,738	520,355,680	
Cash and cash equivalents as at December 31,	5	404,702,084	302,602,464	343,844,697	281,723,738	
Non-cash items						
Increase (Decrease) in surplus on re-measuring						
available-for-sale investments (net of tax)		(6,347,606)	771,327	(6,347,606)	771,327	

BAHT

Notes to the financial statements form an integral part of these financial statements

Notes to the Financial Statements

Seamico Securities Public Company Limited and its Subsidiary For The Year Ended December 31, 2015

1. GENERAL INFORMATION AND THE OPERATIONS OF THE COMPANY

Seamico Securities Public Company Limited ("the Company") is a public limited company incorporated and resident in Thailand. The Company converted the status to be a Public Limited Company in accordance with the Public Limited Companies Act. on August 8, 1994 and was listed on the Stock Exchange of Thailand ("SET") on March 17, 1995. The address of its registered office is 18th Floor, 287 Liberty Square, Silom Road, Bangrak, Bangkok, 10500.

The Company was granted 7 licenses to operate the following securities businesses:

- 1. Securities Brokerage
- 2. Securities Trading
- 3. Investment Advisory Service
- 4. Securities Underwriting
- 5. On-line Securities Trading
- 6. Derivatives Trading
- 7. Securities Borrowing and Lending

The Company has subsidiaries as follows :

- 1. Solaris Asset Management Co., Ltd. operates its business in Thailand and has been granted permission to manage mutual fund, private fund and provident fund.
- 2. Lumpini Asset Management Co., Ltd operates its business in Thailand. The main objective of the Company is to carry out the business of purchasing or taking transfer of non-performing assets of financial institution which is its commercial bank, business funding or credit fancier license to revoke include related collateral for the purpose of asset management, development and disposals.

As at December 31, 2015 and 2014, the Company has one head office.

On May 1, 2009, the Company transferred its business and margin loan accounts to KT ZMICO Securities Co., Ltd., an associated company, in accordance with a partnership plan to develop securities business with Krung Thai Bank Plc. The Company has temporarily ceased its operation on securities and derivative business since May 1, 2009 until December 31, 2011 which was approved by the Office of the Securities and Exchange Commission as the letter No. SEC. Thor. 701/2552. Subsequently, the Company was granted by the Office of the Securities and Exchange Commission to extend the suspension period for securities and derivative business operation until April 30, 2013 as the letter No. SEC. Thor. 474/2554 dated April 4, 2011. Consequently, the Company applied the approval system work flow of Investment advisory service under the existing securities business license to the Office of the Securities and Exchange Commission. The Company was approved to re-operate its Investment Advisory Services According to the letter No. SEC. BorThor. 994/2556 dated on May 2, 2013 starting from May 2, 2013 onward.

Moreover, the Company was granted by The Stock Exchange of Thailand to extend the recommencing its securities brokerage business operation to December 31, 2016 according to the letter No. BorSorChor.0020/2558 dated October 12, 2015.

Currently, the major businesses of the Company are related to investment and securities businesses which shall not compete with KT ZMICO Securities Co., Ltd.

2. BASIS FOR PREPARATION OF THE FINANCIAL STATEMENTS

- 2.1 The Company prepares its financial statements in conformity with Thai Financial Reporting Standards and practices generally accepted in Thailand, where the format of financial statements is based on Thai Accounting Standard No. 1 (Revised 2014) "Presentation of Financial Statements", and also the Notification of the Office of the Securities and Exchange Commission ("SEC") No. SorTor/Kor/Nor. 53/2553, dated December 15, 2010, regarding "The Form of Financial Statements for Securities Companies".
- 2.2 The consolidated financial statements for the years ended December 31, 2015 include the accounts of the Company, Solaris Asset Management Co., Ltd., and Lumpini Asset Management Co., Ltd., whereas, the consolidated financial statements for the years ended December 31, 2014 include the accounts of the Company and Solaris Asset Management Co., Ltd., which the Company has a holding of 100% in theirs equity of both subsidiaries. Significant transactions and balances between the Company and the subsidiaries have been eliminated.

Additionally, the consolidated financial statements for the year ended December 31, 2015 and 2014 also included interest in an associated company's equity which is determined from the financial statements of KT ZMICO Securities Co., Ltd. and Beacon Offshore Limited.



In addition, during the year ended December 31, 2015, the Company has investments in Bill of Exchange issued by Phra Kanong Land Company Limited of Baht 500 million. The shareholders of such company made the agreement to pledge all of the company's ordinary shares as collateral. In addition, Phra Kanong Land Company Limited issued preferred shares to the Company, in which the preferred shares have the right to joint control with the ordinary shares to control assets of Phra Kanong Land Company Limited. As well as, the Company has representative as a director in Phra Kanong Land Company Limited and has joint control over the asset transactions.

After receiving the repayment on the Bill of Exchange, the Company has to terminate the pledge of the ordinary shares, transfer preferred shares back to Phra Kanong Land Company Limited and cancel the appointment of director in such company in order to ended of the arrangement.

3. NEW THAI FINANCIAL REPORTING STANDARDS

Summary of new Thai Financial Reporting Standards that became effective in the current accounting year and those that will become effective in the future.

3.1 Thai Financial Reporting Standards affecting the presentation and/or disclosure in the current year financial statements

The Federation of Accounting Professions has issued the Notifications regarding Thai Financial Reporting Standards (TFRSs) which are effective for the financial statements for the period beginning on or after January 1, 2015 onwards, as follows:

That Accounting Standarus	(IAS)
TAS 1 (Revised 2014)	Presentation of Financial Statements
TAS 2 (Revised 2014)	Inventories
TAS 7 (Revised 2014)	Statement of Cash Flows
TAS 8 (Revised 2014)	Accounting Policies, Changes in Accounting Estimates and Errors
TAS 10 (Revised 2014)	Events after the Reporting Period
TAS 11 (Revised 2014)	Construction Contracts
TAS 12 (Revised 2014)	Income Taxes
TAS 16 (Revised 2014)	Property, Plant and Equipment
TAS 17 (Revised 2014)	Leases
TAS 18 (Revised 2014)	Revenue
TAS 19 (Revised 2014)	Employee Benefits
TAS 20 (Revised 2014)	Accounting for Government Grants and Disclosure of Government Assistance
TAS 21 (Revised 2014)	The Effects of Changes in Foreign Exchange Rate
TAS 23 (Revised 2014)	Borrowing Costs
TAS 24 (Revised 2014)	Related Party Disclosures
TAS 26 (Revised 2014)	Accounting and Reporting by Retirement Benefit Plans
TAS 27 (Revised 2014)	Separate Financial Statements
TAS 28 (Revised 2014)	Investments in Associates and Joint Ventures
TAS 29 (Revised 2014)	Financial Reporting in Hyperinflationary Economies
TAS 33 (Revised 2014)	Earnings per Share
TAS 34 (Revised 2014)	Interim Financial Reporting
TAS 36 (Revised 2014)	Impairment of Assets
TAS 37 (Revised 2014)	Provisions, Contingent Liabilities and Contingent Assets
TAS 38 (Revised 2014)	Intangible assets
TAS 40 (Revised 2014)	Investment Property

Thai Accounting Standards ("TAS")

Thai Financial Reporting Standards ("TFRS")

TFRS 2 (Revised 2014)	Share - Based Payment
TFRS 3 (Revised 2014)	Business Combinations
TFRS 5 (Revised 2014)	Non-current Assets Held for Sale and Discontinued Operations
TFRS 6 (Revised 2014)	Exploration for and Evaluation of Mineral Assets
TFRS 8 (Revised 2014)	Operating Segments
TFRS 10	Consolidated Financial Statements
TFRS 11	Joint Arrangements
TFRS 12	Disclosure of Interests in Other Entities
TFRS 13	Fair Value Measurement

Thai Accounting Standards Interpretations ("TSIC")

TSIC 10 (Revised 2014)	Government Assistance - No Specific Relation to Operating Activities
TSIC 15 (Revised 2014)	Operating Leases - Incentives
TSIC 25 (Revised 2014)	Income Taxes - Change in the Tax Status of an Enterprise or its Shareholders
TSIC 27 (Revised 2014)	Evaluating the Substance of Transactions in the Legal Form of a Lease
TSIC 29 (Revised 2014)	Disclosure - Service Concession Arrangements
TSIC 31 (Revised 2014)	Revenue - Barter Transactions Involving Advertising Services
TSIC 32 (Revised 2014)	Intangible Assets - Web Site Costs

Thai Financial Reporting Standard Interpretations ("TFRIC")

TFRIC 1 (Revised 2014)	Changes in Existing Decommissioning, Restoration and Similar Liabilities		
TFRIC 4 (Revised 2014)	Determining whether an Arrangement contains a Lease		
TFRIC 5 (Revised 2014)	Rights to Interests arising from Decommissioning, Restoration and		
	Environmental Rehabilitation Funds		
TFRIC 7 (Revised 2014)	Applying the Restatement Approach under IAS 29 Financial Reporting in		
	Hyperinflationary Economies		
TFRIC 10 (Revised 2014)	Interim Financial Reporting and Impairment		
TFRIC 12 (Revised 2014)	Service Concession Arrangements		
TFRIC 13 (Revised 2014)	Customer Loyalty Programmes		
TFRIC 14	TAS 19 (Revised 2014) - The Limit on a Defined Benefit Asset,		
	Minimum Funding Requirements and their Interaction		
TFRIC 15 (Revised 2014)	Agreements for the Construction of Real Estate		
TFRIC 17 (Revised 2014)	Distributions of Non-cash Assets to Owners		
TFRIC 18 (Revised 2014)	Transfers of Assets from Customers		
TFRIC 20	Stripping Costs in the Production Phase of a Surface Mine		

Above TFRSs have no material impact on these financial statements, except for the followings:

New Standard on Fair Value Measurement

Impact of the application of TFRS 13

The Company has applied TFRS 13 for the first time in the current year. TFRS 13 establishes a single source of guidance for fair value measurements and disclosures about fair value measurements.

TFRS 13 defines fair value as the price that would be received to sell an asset or paid to transfer a liability in an orderly transaction in the principal (or most advantageous) market at the measurement date under current market conditions. Fair value under TFRS 13 is an exit price regardless of whether that price is directly observable or estimated using another valuation technique. Also, TFRS 13 includes extensive disclosure requirements. In addition, the Company has determined additional accounting policy for fair value measurement that presented in Note 4.22.

TFRS 13 requires prospective application for the financial statements for the periods beginning on or after January 1, 2015 onwards. Other than the additional disclosures, the application of TFRS 13 has not had any material impact on the amounts recognised in the financial statements.

In addition, the Federation of Accounting Professions issued the Notification regarding the Conceptual Framework of Financial Reporting (Revised 2015), which was announced in the royal Gazette and effective from November 6, 2015, onwards to replace the Conceptual Framework for Financial Reporting (Revised 2014). Such Conceptual Framework of Financial Reporting has no material impact on these financial statements.

3.2 Thai Financial Reporting Standards announced in the Royal Gazette but not yet effective

The Federation of Accounting Professions has issued the Notifications regarding Thai Financial Reporting Standards (TFRSs) which are effective for the financial statements for the period beginning on or after January 1, 2016 onwards, as follows;

Thai Accounting Standa	ards ("TAS")
TAS 1 (Revised 2015)	Presentation of Financial Statements
TAS 2 (Revised 2015)	Inventories
TAS 7 (Revised 2015)	Statement of Cash Flows
TAS 8 (Revised 2015)	Accounting Policies, Changes in Accounting Estimates and Errors
TAS 10 (Revised 2015)	Events after the Reporting Period
TAS 11 (Revised 2015)	Construction Contracts
TAS 12 (Revised 2015)	Income Taxes
TAS 16 (Revised 2015)	Property, Plant and Equipment
TAS 17 (Revised 2015)	Leases
TAS 18 (Revised 2015)	Revenue
TAS 19 (Revised 2015)	Employee Benefits
TAS 20 (Revised 2015)	Accounting for Government Grants and Disclosure of Government
	Assistance
TAS 21 (Revised 2015)	The Effects of Changes in Foreign Exchange Rates
TAS 23 (Revised 2015)	Borrowing Costs
TAS 24 (Revised 2015)	Related Party Disclosure
TAS 26 (Revised 2015)	Accounting and Reporting by Retirement Benefit Plans
TAS 27 (Revised 2015)	Separate Financial Statements
TAS 28 (Revised 2015)	Investments in Associates and Joint Ventures
TAS 29 (Revised 2015)	Financial Reporting in Hyperinflationary Economies
TAS 33 (Revised 2015)	Earnings per Share
TAS 34 (Revised 2015)	Interim Financial Reporting
TAS 36 (Revised 2015)	Impairment of Assets
TAS 37 (Revised 2015)	Provisions, Contingent Liabilities and Contingent Assets
TAS 38 (Revised 2015)	Intangible Assets
TAS 40 (Revised 2015)	Investment Property
TAS 41	Agriculture

Thai Accounting Standards ("TAS")

Thai Financial Reporting Standards ("TFRS")

- TFRS 2 (Revised 2015) Share-based Payment TFRS 3 (Revised 2015) **Business Combinations**
- **Insurance Contracts** TFRS 4 (Revised 2015)
- TFRS 5 (Revised 2015)
- Non-current Assets Held for Sale and Discontinued Operations TFRS 6 (Revised 2015) Exploration for and Evaluation of Mineral Resources
- TFRS 8 (Revised 2015) **Operating Segments**
- TFRS 10 (Revised 2015) Consolidated Financial Statements
- TFRS 11 (Revised 2015) Joint Arrangements
- TFRS 12 (Revised 2015) Disclosure of Interest in Other Entities
- TFRS 13 (Revised 2015) Fair Value Measurement

Thai Accounting Standards Interpretations ("TSIC")

TSIC 10 (Revised 2015) Government Assistance - No Specific Relation to Operating Activities TSIC 15 (Revised 2015) Operating Leases - Incentives TSIC 25 (Revised 2015) Income Taxes - Change in the Tax Status of an Entity or its Shareholders TSIC 27 (Revised 2015) Evaluating the Substance of Transactions in the Legal Form of a Lease TSIC 29 (Revised 2015) Disclosures - Service Concession Arrangements TSIC 31 (Revised 2015) Revenue - Barter Transactions Involving Advertising Services TSIC 32 (Revised 2015) Intangible Assets - Website Costs

Thai Financial Reporting Standard Interpretations ("TFRIC")

TFRIC 1 (Revised 2015)	Changes in Existing Decommissioning, Restoration and Similar
	Liabilities
TFRIC 4 (Revised 2015)	Determining whether an Arrangement contains a Lease
TFRIC 5 (Revised 2015)	Rights to Interests arising from Decommissioning, Restoration and
	Environmental Rehabilitation Funds
TFRIC 7 (Revised 2015)	Applying the Restatement Approach under TAS 29 (Revised 2015)
	Financial Reporting in Hyperinflationary Economics
TFRIC 10 (Revised 2015)	Interim Financial Reporting and Impairment
TFRIC 12 (Revised 2015)	Service Concession Arrangements
TFRIC 13 (Revised 2015)	Customer Loyalty Programmes
TFRIC 14 (Revised 2015)	TAS 19 (Revised 2015) - The Limit on a Defined Benefit Asset,
	Minimum Funding Requirements and their Interaction
TFRIC 15 (Revised 2015)	Agreements for the Construction of Real Estate
TFRIC 17 (Revised 2015)	Distributions of Non-cash Assets to Owners
TFRIC 18 (Revised 2015)	Transfers of Assets from Customers
TFRIC 20 (Revised 2015)	Stripping Costs in the Production Phase of a Surface Mine
TFRIC 21 (Revised 2015)	Levies

Guideline on Accounting

Guideline on Accounting regarding Recognition and Measurement of Bearer Plants

The Company's and its subsidiaries' management will adopt the above relevant TFRS in the preparation of the financial statements when they become effective. The management is currently assessing the full impact on the Company's and its subsidiaries' financial statements in the period of initial application.

4. SIGNIFICANT ACCOUNTING POLICIES

The financial statements have been prepared under the historical cost convention except those disclosed in the significant accounting policies.

Significant accounting policies adopted by the Company and its subsidiary are summarized below:

4.1 Revenue and expense recognition

Brokerage fees

Brokerage fees on securities and derivatives trading are recognized as income on the transaction dates.

Fees and service income

Fees are recognized as income on an accrual basis and service income is recognized on the basis of percentage of completion, as specified in the service agreement.

Interest on margin loans

Interest is recognized on an accrual basis, but where there is uncertainty as to the collectability of loans and interest, the Company ceases accrual.

In the following cases, collectability of loans and interest is held to be uncertain.

- 1) Loans which are not fully collateralized
- 2) Installment loans with repayments scheduled less frequently than every 3 months and for which principal or interest is overdue by more than 3 months
- 3) Installment loans with repayments scheduled no less frequently than every 3 months, unless this is clear evidence and a high degree of certainty that full repayment will be received
- 4) Problem financial institution loans
- 5) Other receivables from which interest payment is overdue for 3 months or more

These conditions are based on the guidelines stipulated by the Office of Securities and Exchange Commission.

Gain (loss) on trading in securities and derivatives

Gain (loss) on trading in securities and derivatives are recognized as income or expenses on the transaction dates.

115



Interest and dividend on investments in securities

Interest on investments is recognized as income on an accrual basis. Dividend on investments is recognized as income when the dividend is declared.

Expenses

Expenses are recognized on an accrual basis.

4.2 Interest on borrowing

Interest on borrowing is recognized as expense on an accrual basis.

4.3 Recognition and amortization of customer deposits

Money which customers have placed with the Company in cash accounts and credit balance for securities trading is recorded as the assets and liabilities of the Company for internal control purposes. At the end of reporting period, the Company writes these amounts off from both assets and liabilities and presents only assets and liabilities which belong to the Company.

4.4 Cash and cash equivalents

Cash and cash equivalents include cash on hand, current accounts, saving accounts, time deposit with original maturity not more than 3 months and without commitments, call note receivables and term note receivables with original maturity not more than 3 months. This accords with the Notification issued by the Office of the Securities and Exchange Commission.

4.5 Investments in debt and equity securities

Investments in securities held for trading are determined at fair value. Gain or loss arising from change in value of securities is included in the statements of comprehensive income.

Investments in available-for-sale securities, both held for short-term and long-term investments, are determined at fair value. The change in value of securities is recorded in other components of equity until securities are sold, then, the change shall be included in the statements of comprehensive income.

Investments in debt securities due within one year and expected to be held to maturity are determined at amortized cost.

The premium/discount on debt securities is amortized using the effective rate method with the amortized amount presented as an adjustment to interest income.

Investments in non-marketable equity securities, which the Company holds as general investments, are valued at cost, net of allowance for impairment (if any).



Gains and losses on sale of investments are determined by the weighted average method and recognized in the statements of comprehensive income.

Loss on impairment (if any) of investments in available-for-sale securities and general investments are included in determining earnings when the carrying amount exceeds its recoverable value.

The fair value of marketable securities is based on the latest bid price of the last working day of the period as quoted on the Stock Exchange of Thailand. The fair value of unit trust is determined from its net asset value. The fair value of debentures is calculated by using the latest bid yield as quoted by the Thai Bond Market Association.

4.6 Investments in subsidiary and associated companies

Investments in subsidiary and associated companies are accounted for under the cost method in the separate financial statement net of allowances for impairment (if any).

Investments in subsidiary and associated companies are accounted for under the equity method in the consolidated financial statements.

4.7 Receivable and payable from/to Clearing House

Net balances of receivable or payable incurred from settlement of securities trading each day through Thailand Securities Depository Co., Ltd., the securities clearing house, are presented as net balance receivable or payable from/to Clearing House in accordance with the Notification of the Office of the Securities and Exchange Commission ("SEC") No. SorTor/Kor/Nor. 53/2553, dated December 15, 2010, regarding "The Form of Financial Statements for Securities Companies".

4.8 Securities and derivatives business receivables and allowance for doubtful accounts

Securities and derivatives business receivables comprise three categories which are receivables from securities and derivatives businesses of cash accounts, loan for securities purchases and other receivables. Receivables from securities and derivatives businesses of cash accounts are the receivables that were derived from cash settlements within 3 working days and 1 working day, respectively, after the securities and derivatives purchasing date. Loans for securities purchases are accounts that debtors are granted loans for securities purchasing with collaterals at the rate which is not lower than the rate required by the Stock Exchange of Thailand. Other receivables include overdue receivables from securities and derivatives businesses of cash accounts and restructured or installment receivables.

The allowance for doubtful accounts on securities and derivatives business receivables is based on management's review and assessment of the status of individual debtor and overall debtors as well as the requirements as stated in the Office of the Securities and Exchange Commission's Notifications No. Kor Thor. 33/2543 and Kor Thor. 5/2544 dated August 25, 2000 and February 15, 2001, respectively. Such assessment takes into consideration various factors including the risks involved and the value of collateral.

117



Allowance is made for the estimated losses that might be incurred where the debts are not fully secured and/or there exists a possibility that principal and interest cannot be recovered in full. The Company has provided an allowance for doubtful debts based on a review of debtor's repayment capability, taking into consideration risk in recovery and value of collateral. An allowance will be set aside for doubtful debts not fully covered by collateral and/or debtors which are expectable not to be recovered in full. Such debt classifications and provisions are in accordance with guidelines of the Office of the Securities and Exchange Commission as follows:

- a) Assets classified as loss are to satisfy the following criteria:
 - 1) Loan balances which the Company has already made every effort to collect, but which remain unpaid and which the Company has already written off in accordance with tax law
 - 2) Loan balances which the Company has forgiven
- b) Doubtful debt is defined as the uncollateralized portion of the value of a debt which meets the following criteria:
 - 1) General loans, problem financial institution loans, and other loans for which the collateral value is less than the loan balance
 - 2) Installment loans with repayments scheduled less frequently than every 3 months and for which principal or interest is overdue by more than 3 months
 - 3) Installment loans with repayments scheduled no less frequently than every 3 months, unless there is clear evidence and a high degree of certainty that full repayment will be received
- c) Substandard debt is defined as the collateralized portion of loans which meet the criteria in b).

Loans classified as loss will be written off when identified. Provision will be set aside for loans classified as doubtful at not less than 100% of the loan balances.

4.9 Building improvement and equipment

Building improvement and equipment are stated at cost less accumulated depreciation.

Depreciation is calculated by reference to its cost on a straight-line basis over the following estimated useful lives:

Building improvement	5 years
Office equipment	3 - 5 years
Vehicles	5 years



Impairment

At the end of reporting period, the Company reviews whether there is an indicator indicating that the assets are impaired. In case there is an indicator, the Company will estimate the recoverable amount of such assets. Whenever the carrying amount of an asset exceeds its recoverable amount, an impairment loss is recognized as expense immediately.

Gains and losses on disposals are determined by comparing proceeds with carrying amount of building improvement and equipment. These are included in the statements of comprehensive income.

4.10 Assets classified as held for sale

Assets are classified as assets held for sale if their carrying amount will be recovered principally through a sale transaction rather than through continuing use and the assets are available for immediate sale in its present condition.

Assets held for sale consist of immovable property and golf membership which are stated at the lower of cost or fair value after deducting cost to sell. Loss on impairment will be recorded as expense in the statements of comprehensive income.

Gain or loss on disposals of assets classified as held for sale is recognized in the statements of comprehensive income at the date of disposal.

4.11 Intangible assets

Intangible assets with definite useful life are stated at cost less accumulated amortization.

Amortization is charged to the statements of comprehensive income on a straightline basis over its estimated useful life as follow:

Computer software

5 years

Intangible assets with indefinite useful life consist of deferred license fees which are tested for impairment annually and whenever there is an indication that the intangible assets may be impaired and allowance for impairment is recognized (if any).

4.12 Securities and derivatives business payables

Securities and derivatives business payables are the obligations of the Company in respect of its securities and derivatives businesses with outside parties, such as the net payable balances of cash accounts.

119

4.13 Long-term lease

SEAMICO

4.13.1 Operating lease

Lease in which substantially all the risks and rewards of ownership of assets remain with the lessor are accounted for as operating lease. Rentals applicable to such operating leases are charged to the statements of comprehensive income over the lease term.

4.13.2 Finance lease

Lease in which substantially all the risks and rewards of ownership other than legal title are transferred to the Company is accounted for as finance lease. At inception, the fair value of the leased assets is recorded together with the obligation. The leased assets are depreciated using term of contract. Interest or financial charge is recognized by effective interest rate method over the term of contracts. Interest or financial charge and depreciation are recognized as expenses in the statements of comprehensive income.

4.14 Employee benefits

4.14.1 Provident fund

The Company and its subsidiary set up a provident fund which is a defined contribution plan. Assets of the provident fund have been separated from assets of the Company and its subsidiary and managed by the fund manager. The fund has been contributed by the employee and also the Company and its subsidiary. The contributions for provident fund are recorded as expense in the statements of comprehensive income for the period they incur.

4.14.2 Post-employment benefits

The Company and its subsidiary operate post-employment benefits plans under the Thai Labor Protection Act and the Company's retirement benefits plan. Such employee benefits are calculated based on actuarial assumptions at the end of reporting period using Projected Unit Credit Method, which is estimated based on the present value of expected cash flows of benefits to be paid in the future taken into account the actuarial assumptions, including salaries, turnover rate, mortality rate, years of service and other factors. Discount rate used in calculation of the postemployment benefits obligation is referred from the yield curve of government bond. Gains or losses from changes in estimate are recognized as other comprehensive income in the statements of profit or loss and other comprehensive income for the period they incur. Expenses related to employee benefits are recognized in the statements of profit or loss and other comprehensive income in order to allocate such costs throughout the service period.

4.14.3 Unused paid vacation leave

The Company and its subsidiary recognize the expected cost of shortterm employee benefits in the form of accumulating unused paid vacation leave when the employees render service that increases their entitlement to future paid vacation leave. The expected cost of accumulating unused paid vacation leave is measured as the additional amount that the Company and its subsidiary expect to pay as a result of the unused entitlement that has accumulated at the end of the reporting period.

4.15 Provisions

The Company and its subsidiary recognize provisions in the financial statements when the amount of the liability can be reliable estimated and it is current commitment that is probable that loss of resources which are of economic benefit to the Company and its subsidiary will result from settlement of such commitments.

4.16 Income tax

Income tax comprises current income tax and deferred income tax.

4.16.1 Current income tax

Current income tax is the amount income tax expected to be paid to the taxation authorities, based on taxable profits determined in accordance with tax legislation.

4.16.2 Deferred tax

Deferred tax is recognized on temporary differences between the carrying amounts of assets and liabilities in the financial statements and the corresponding tax basis used in the computation of taxable profit (tax base). The Company and its subsidiary generally recognize deferred tax liabilities for all taxable temporary differences, and deferred tax assets are generally recognized for temporary differences to the extent that it is probable that taxable profits will be available against which those temporary differences can be utilized. The carrying amount of deferred tax assets is reviewed at the reporting date. Deferred tax asset shall be reduced to the extent that utilized taxable profits are decreased. Any such reduction shall be reversed to the extent that it becomes probable that sufficient taxable profit will be available to allow total or part of the asset to be recovered by the Company and its subsidiary. The Company and its subsidiary do not recognize deferred tax assets and liabilities for the goodwill.

The Company and its subsidiary measure deferred tax assets and liabilities at the tax rates that are expected to apply to the period when the asset is realized or the liability is settled, based on tax rates that have been enacted or substantively enacted at the end of the reporting period. Current tax assets and liabilities are offset when there is a legally enforceable right for the Company and its subsidiary to off set the recognized amounts and the Company and its subsidiary intend to settle on a net basis or to realize the asset and settle the liability simultaneously and when they relate to income taxes levied by the same taxation authority.

The Company and its subsidiary present income tax expenses or income related to profit or loss in the statement of comprehensive income. Current income taxes and deferred taxes related to items recognized directly in other comprehensive income in equity in the same or different period are recognized directly in other comprehensive income.

4.17 Earnings (loss) per share

Basic earnings (loss) per share are determined by dividing net income (loss) for the period by the weighted average number of ordinary shares held by outside parties outstanding during the period.

During the periods, the Company has no potential ordinary share for calculating diluted earnings (loss) per share.

4.18 Foreign currency translation

Foreign currency transactions are translated into Thai Baht using the exchange rates prevailing at the date of the transaction. Monetary assets and liabilities denominated in foreign currency at the end of reporting period are translated to Thai Baht at the exchange rate prevailing at the end of reporting period. Gain and loss resulting from the settlement of foreign currency transactions and from the translation of monetary assets and liabilities denominated in foreign currencies are recognized in the statements of comprehensive income.

4.19 Risk management and prevention

Financial instruments carried in the statements of financial position include cash and cash equivalents, securities business receivables and investments. The particular recognition methods adopted are disclosed in the individual policy statements associated with each item.

4.20 Related parties

Enterprises and individuals that directly, or indirectly through one or more intermediaries, control, or are controlled by, or are under common control with, the Company, including holding companies, subsidiaries and fellow subsidiaries are related parties of the Company. Associates and individuals owning, directly or indirectly, an interest in the voting power of the Company that gives them significant influence over the enterprise, key management personnel, including directors and officers of the Company and closed members of family of these individuals and companies associated with these individuals also constitute related parties.

In considering each possible related party relationship, attention is directed to the substance of the relationship, and not merely the legal form.



4.21 Use of management judgments

The preparation of financial statements in conformity with Thai Financial Reporting Standard (TFRS) also requires the Company's management to exercise judgments in order to determine the accounting policies, estimates and assumptions that affect the reported amounts of assets and liabilities, the disclosure of contingent assets and liabilities at the date of the financial statements and the reported amounts of revenue and expense during the reporting period. Although these estimates are based on management's reasonable consideration of current events, actual results may differ from these estimates.

4.22 Fair value measurements

Fair value is the price that would be received to sell an asset or paid to transfer a liability in an orderly transaction between market participants at the measurement date, regardless of whether that price is directly observable or estimated using another valuation technique. In estimating the fair value of an asset or a liability, the Group takes into account the characteristics of the asset or liability if market participants would take those characteristics into account when pricing the asset or liability at the measurement date. Fair value for measurement and/or disclosure purposes in these consolidated financial statements is determined on such a basis.

In addition, fair value measurements are categorized into Level 1, 2 or 3 based on the degree to which the inputs to the fair value measurements are observable and the significance of the inputs to the fair value measurement in its entirely, which are described as follows:

- Level 1 inputs are quoted prices (unadjusted) in active markets for identical assets or liabilities that the entity can access at the measurement date.
- Level 2 inputs are inputs, other than quoted prices included within Level 1, which are observable for the asset or liability, either directly or indirectly.
- Level 3 inputs are unobservable inputs for the asset or liability.

5. CASH AND CASH EQUIVALENTS

	CONSOLIDATED FINANCIAL STATEMENTS		~	RATE STATEMENTS
	As at December 31, 2015 Baht	As at December 31, 2014 Baht	As at December 31, 2015 Baht	As at December 31, 2014 Baht
Cash, short-term deposits and promissory notes with original maturity less than 3 months <u>Less</u> Cash deposits held for customers* Total cash and cash equivalents	425,456,071 (20,753,987) 404,702,084	771,426,076 (468,823,612) 302,602,464	356,213,304 (12,368,607) 343,844,697	294,609,407 (12,885,669) 281,723,738

(* According to the announcement of the SEC, deposit accounts for the customers are not required to present as assets and liabilities in the financial statements.)

As at December 31, 2015 and 2014, the Company had deposits at financial institutions held for customers in the consolidated statements of financial position in amounting to Baht 20.75 million and Baht 468.82 million, respectively, and the separate statements of financial position in amounting to Baht 12.37 million and Baht 12.89 million, respectively, which the Company must return to the customers at call.

As at December 31, 2015 and 2014, the securities business cash customers of 493 accounts and 516 accounts, respectively, which were transferred to KT ZMICO Securities Co., Ltd. (see Note 36) have not yet returned the open account agreements for securities trading to KT ZMICO Securities Co., Ltd. Such customers have deposits for securities trading of Baht 4.54 million and Baht 5.06 million, respectively, and shares with the values of Baht 114.59 million and Baht 161.21 million, respectively. However, when the customers have returned the open account agreements for securities trading to KT ZMICO Securities Co., Ltd., the assets of these customers will be returned to KT ZMICO Securities Co., Ltd.

6. DEPOSIT AT FINANCIAL INSTITUTIONS

As at December 31, 2014 the Company has fixed deposit amounting Baht 50 million, which has been secured as collateral for bank guarantee issued for performance bid bond to one biding project (see Note 33.7).

7. SECURITIES BUSINESS RECEIVABLES - NET

The Company has securities business receivables as follows:

		CONSOLIDATED AND SEPARATE FINANCIAL STATEMENTS		
	As at December 31, 2015 Baht	As at December 31, 2014 Baht		
Securities business receivables Other receivables	7,522,841	3,356,944		
Receivables under litigation	62,654,566	62,654,566		
Total securities business receivables	70,177,407	66,011,510		
Less Allowance for doubtful accounts (see Note 8)	(58,607,306)	(55,909,133)		
Total	11,570,101	10,102,377		

The Company has classified securities business receivables in accordance with the Notification of the Office of the Securities and Exchange Commission on the non-performing receivables No. Kor Thor. 33/2543 dated August 25, 2000, which is updated by the Notification No. Kor Thor. 5/2544 dated February 15, 2001 as follows:

CONSOLIDATED AND SEPARATE FINANCIAL STATEMENTS						
	A	s at December 31, 201	15	Α	s at December 31, 201	4
	Securities	Allowance for	Securities	Securities	Allowance for	Securities
	business	doubtful	business	business	doubtful	business
	receivables and	account set up	receivables and	receivables and	accounts set up by	receivables and
	accrued interest	by the Company	accrued interest	accrued interest	the Company	accrued interest
	receivables		receivables - net	receivables		receivables - net
	Baht	Baht	Baht	Baht	Baht	Baht
Normal debts	7,522,841	-	7,522,841	3,356,944	-	3,356,944
Substandard debts	4,047,260	-	4,047,260	6,745,433	-	6,745,433
Doubtful debts	58,607,306	(58,607,306)		55,909,133	(55,909,133)	
Total	70,177,407	(58,607,306)	11,570,101	66,011,510	(55,909,133)	10,102,377

The substandard and doubtful debts (securities business receivables and accrued interest receivables) are classified by aging as follows:

	CONSOLIDATED FINANCIAL S	
	As at December 31, 2015 Baht	As at December 31, 2014 Baht
Over 3 years Total	<u>62,654,566</u> <u>62,654,566</u>	<u>62,654,566</u> <u>62,654,566</u>

8. ALLOWANCE FOR DOUBTFUL ACCOUNTS

	CONSOLIDATED FINANCIAL S		
	As at December 31, 2015 Baht	As at December 31, 2014 Baht	
Beginning balance of the period	55,909,133	259,963,812	
Doubtful accounts (reversal)	2,698,173	(2,698,173)	
Less Bad debts written-off	-	(201,356,506)	
Ending balance of the period (see Note 7)	58,607,306	55,909,133	

During the year ended December 31, 2014, the Company wrote off Baht 201.36 million of securities business receivables from cash balance and credit balance (Margin loans) customers, together with the related allowance for doubtful accounts because the court judged that the debtors were bankrupt or the litigations were ended.

125

9. INVESTMENTS - NET

9.1 The Company has investments in debt and equity securities classified by investment type as follows:

	CONSOLIDATED FINANCIAL STATEMENTS							
	As at Decem	ber 31, 2015	As at Decem	ber 31, 2014				
	Cost/		Cost/					
	Book value	Fair value	Book value	Fair value				
	Baht	Baht	Baht	Baht				
Trading securities								
Equity securities - List securities	103,433,284	91,221,379	50,480,922	52,397,518				
Debt securities - Corporate bond	108,934,028	110,951,859	25,487,223	25,980,817				
Debt securities - Bill of exchange	1,024,932,944	1,035,136,881	326,742,238	331,895,908				
Mutual fund			2,870,000	2,870,775				
Total	1,237,300,256	1,237,310,119	405,580,383	413,145,018				
Add Revaluation adjustments	9,863		7,564,635					
Total trading securities - net	1,237,310,119	1,237,310,119	413,145,018	413,145,018				
Available-for-sale securities								
Equity securities - List securities	76,893,631	61,607,128	_	_				
Less Revaluation adjustments	(15,286,503)	-	-	-				
Total available-for-sale securities - net	61,607,128	61,607,128	-	-				
Communication								
<u>General investments</u>	220.025.014	275 055 97(156 517 201	02 097 707				
Ordinary shares Preference shares	330,025,014	275,955,876	156,517,201	93,086,707				
	130,000	130,000	125,000	125,000				
Total	330,155,014	276,085,876	156,642,201	93,211,707				
Less Allowance for impairment	(54,069,138)	-	(63,430,494)					
Total general investments - net	276,085,876	276,085,876	93,211,707	93,211,707				
Total investments - net	1,575,003,123	1,575,003,123	506,356,725	506,356,725				

SEPARATE FINANCIAL STATEMENTS

	As at Decem	ber 31, 2015	As at Decem Cost/	ber 31, 2014
	Book value	Fair value	Book value	Fair value
	Baht	Baht	Baht	Baht
Trading securities				
Equity securities - List securities	99,630,991	87,790,879	50,480,922	52,397,518
Debt securities - Corporate bond	108,934,028	110,951,859	25,487,223	25,980,817
Debt securities - Bill of exchange	1,024,932,944	1,035,136,881	326,742,238	331,895,908
Mutual fund	-	-	2,870,000	2,870,775
Total	1,233,497,963	1,233,879,619	405,580,383	413,145,018
Add Revaluation adjustments	381,656	-	7,564,635	-
Total trading securities - net	1,233,879,619	1,233,879,619	413,145,018	413,145,018
Available-for-sale securities				
Equity securities - List securities	76,893,631	61,607,128	-	-
Less Revaluation adjustments	(15,286,503)	-		-
Total available-for-sale securities - net	61,607,128	61,607,128	-	
General investments				
Ordinary shares	330,025,014	275,955,876	156,517,201	93,086,707
Preference shares	130,000	130,000	125,000	125,000
Total	330,155,014	276,085,876	156,642,201	93,211,707
Less Allowance for impairment	(54,069,138)		(63,430,494)	
Total general investments - net	276,085,876	276,085,876	93,211,707	93,211,707
Total investments - net	1,571,572,623	1,571,572,623	506,356,725	506,356,725

9.2 Gain (loss) on investments

	CONSOLI FINANCIAL ST For the year Decembe	CATEMENTS rs ended	SEPAF FINANCIAL S' For the yea Decemb	TATEMENTS rs ended
	2015	2014	2015	2014
	Baht	Baht	Baht	Baht
Unrealized gain (loss) on re-measuring				
trading investments	(7,261,360)	7,211,951	(6,889,567)	7,211,951
Gain on sale of trading investments	15,553,897	29,305,765	15,553,897	29,305,765
Gain on sale of available-for-sale investments	-	696,114	-	696,114
Total	8,292,537	37,213,830	8,664,330	37,213,830

9.3 Interest and dividend from investments in debt and equity securities

	CONSOLI FINANCIAL S' For the yea Decemb	FATEMENTS rs ended	SEPAF FINANCIAL S For the yea Decemb	TATEMENTS irs ended
	2015 Baht	2014 Baht	2015 Baht	2014 Baht
Interest income	10.437.279	8,355,886	9,767,406	7,945,487
Dividends	1,152,892	1,483,818	217,341,580	65,750,118
Total	11,590,171	9,839,704	227,108,986	73,695,605

9.4 Surplus on re-measuring available-for-sale investments recognized in owners' equity

	CONSOLIDATED FINANCIAL STATEMENTS			RATE STATEMENTS
	As at December 31, 2015 Baht	As at December 31, 2014 Baht	As at December 31, 2015 Baht	As at December 31, 2014 Baht
Beginning balance of the period Changes during the period	-	(771,327)	-	(771,327)
- from deferred tax adjustment	1,586,901	(192,831)	1,586,901	(192,831)
- from re-measuring of investments	(7,934,507)	-	(7,934,507)	-
- from sale of investments		964,158		964,158
Ending balance of the period	(6,347,606)	-	(6,347,606)	-

9.5 The Company has general investments in companies that have financial position and performance problems as follows:

		CONSOLID	ATED AND SEPARAT	TE FINANCIAL S	STATEMENT	S	
	As at	December 3	1, 2015	As at December 31, 2014			
	Cost/	Fair	Allowance for	Cost/	Fair	Allowance for	
	Book value	value	impairment loss	Book value	value	impairment loss	
	Baht	Baht	Baht	Baht	Baht	Baht	
	- 000	0.2.5	6 0 7 2	- 000	0.66	6 0 10	
Ordinary shares	7,808	835	6,973	7,808	866	6,942	
	7,808	835	6,973	7,808	866	6,942	

10. INVESTMENTS IN SUBSIDIARY AND ASSOCIATED COMPANIES - NET

The Company's investments in its subsidiary and associated companies, which are companies registered under Thai laws and operating in Thailand, are summarized below:

				CONS	OLIDATED	FINANCIAL	STATEMENTS			
Company name	Type of	Type of	Paid-uj	o capital	% of ve	oting right	Cost r	nethod	Equity	method
	business	shares	As at	As at	As at	As at	As at	As at	As at	As at
		invested	December 31,	December 31,	December 31	, December 31	l, December 31,	December 31,	December 31,	December 31,
			2015	2014	2015	2014	2015	2014	2015	2014
			Million Baht	Million Baht	%	%	Million Baht	Million Baht	Million Baht	Million Baht
Associate										
KT ZMICO										
Securities	Securities	Ordinary								
Co., Ltd.	business	share	2,138	2,138	49.71	49.64	1,244.1	1,239.4	1,328.5	1,447.3
Beacon	Sale									
Offshore Ltd.	equipment									
	for marine									
	& offshore	Ordinary								
	industries	share	148	105	18.70	19.05	70.0	60.0	51.2	52.3
Less Allowance for	impairment						(70.0)		(51.2)	-
							1,244.1	1,299.4	1,328.5	1,499.6

				SEPA	RATE FINA	NCIAL STA	TEMENTS			
Company name	Type of	Type of	Paid-up	capital	% of vo	ting right	Cost r	nethod	Equity	method
	business	shares	As at	As at	As at	As at	As at	As at	As at	As at
		invested	December 31,	December 31,	December 31	, December 3	1, December 31,	December 31,	December 31,	December 31,
			2015	2014	2015	2014	2015	2014	2015	2014
			Million Baht	Million Baht	%	%	Million Baht	Million Baht	Million Baht	Million Baht
Subsidiary										
Solaris Asset	Mutual,									
Management	private and									
Co., Ltd.	provident									
	fund	Ordinary								
	management	share	125.4	125.4	100.0	100.0	173.1	173.1	86.9	50.1
Lumpinee Asset	Purchasing									
Management	or taking									
Co., Ltd.	transfer of	Ordinary	25.0	-	100.0	-	25.0	-	25.0	-
	non-performing	share								
	asset of financial									
	institution									
Less Allowance	for impairment						(86.2)	(123.0)		
							111.9	50.1	111.9	50.1

				SEP	ARATE FIN	ANCIAL STA	TEMENTS			
Company name	Type of	Type of	Paid-u	p capital	% of vo	oting right	Cost r	nethod	Equity	method
	business	shares	As at	As at	As at	As at	As at	As at	As at	As at
		invested	December 31,	December 31,	December 31	, December 31	l,December 31,	December 31,	December 31,	December 31
			2015	2014	2015	2014	2015	2014	2015	2014
			Million Baht	Million Baht	%	%	Million Baht	Million Baht	Million Baht	Million Baht
Associate										
KT ZMICO										
Securities	Securities	Ordinary								
Co., Ltd.	business	share	2,138	2,138	49.71	49.64	1,244.1	1,239.4	1,328.5	1,447.3
Beacon	Sale									
Offshore	equipment									
Ltd.	for marine									
	& offshore	Ordinary								
	industries	share	148	105	18.70	19.05	70.0	60.0	51.2	52.3
Less Allowand	ce for impairr	nent					(70.0)		(51.2)	
							1,244.1	1,299.4	1,328.5	1,499.6
							1,356.0	1,349.5	1,440.4	1,549.7

SEPADATE FINANCIAL STATEMENTS

Summarized financial information in respect of the associated companies is set out below:

	As at December 31,				
	2015	2014			
	Million Baht	Million Baht			
Total assets	6,773.6	7,700.0			
Total liabilities	(4,299.5)	(4,974.7)			
Net assets	2,474.1	2,725.3			
	For the years end 2015	ed December 31, 2014			
	Million Baht	Million Baht			
Total revenue	Million Baht 1,897.6	Million Baht 2,103.8			
Total revenue Net income for the period					
	1,897.6	2,103.8			

On January 29, 2014, the extraordinary shareholders' meeting of the subsidiary company has passed a special resolution to increase its share capital of Baht 9,900,000, from Baht 115,500,000 to Baht 125,400,000 by issuing additional 1,800,000 ordinary shares with the par value of Baht 5.5 per share and will be sold to the existing shareholders at the par value, in order to be used as working capital and expand its business. The subsidiary company already received cash for such increased share capital on March 6, 2014 and registered the increase in authorized share capital and issued and paid-up share capital with the Registrar of Partnerships and Companies on March 11, 2014.


On February 27, 2014 the Board of Directors' meeting has passed a resolution to approve the Company entered into the agreement with Evolution Capital Public Company Limited to purchase shares in Solaris Asset Management Co., Ltd., the subsidiary, totally 4,550,000 shares at Baht 1.48317 per share, total amount Baht 6,748,423.50. With the condition that within the period of 2 years from the payment date, if the Company can sell all of its shares in Solaris Asset Management Co., Ltd. to the third party at the higher purchase price per share after the deduction of any applicable taxes and necessary and reasonable expenses (if any) than the price per share received from Evolution Capital Public Company Limited. The Company will pay the difference arising on shares of 4,550,000 shares to Evolution Capital Public Company Limited. On February 28, 2014 the Company purchased such shares from Evolution Capital Public Company Limited already with difference loss arising from the purchase of Baht 5,563,540. Consequently, this increases a holding of the Company in subsidiary to 100%.

As at December 31, 2015 and 2014, the paid-up share capital of the subsidiary is Baht 125.4 million, consisting of 22,800,000 ordinary shares of Baht 5.5 per share. As at December 31, 2015 and 2014, the subsidiary's shares are held by the Company 100%.

On December 3, 2014, the Board of Investment Committee's meeting passed the resolution to buy additional investment in ordinary shares in KT ZMICO Securities Co., Ltd. which is the Company's associated company amounting 99,000 shares at Baht 19.18 each from the existing shareholder and on June 17, 2015, the Board of Investment Committee's meeting acknowledged an additional buyer investment in ordinary shares in KT ZMICO Securities Co., Ltd. amounting 170,000 shares at Baht 27.60 each from the existing shareholder. As a result, the shareholding in this associated company has increased from 49.64% to 49.71%.

On March 21, 2014, the Company entered into an investment agreement to purchase 2 million ordinary shares of Beacon Offshore Ltd., the share has par value of Baht 10 per share, totally in amount of Baht 60 million, which is 19.05% of total shares. Beacon is provides sale and service of safety and survival equipment for the marine and offshore industries. On March 25, 2015 the Board of Investment Committee's meeting passed the resolution to buy additional investment in ordinary shares in Beacon Offshore Ltd. which is the Company's associated company amounting 768,205 shares at Baht 13 each from Beacon's capital increase. As a result, the shareholding in this associated company has increased from 19.05% to 21.62%. However, on December 24, 2015, the extraordinary shareholders' meeting of the associated company has passed a special resolution to increase its share capital of Baht 2,000,000, from 12,806,000 ordinary shares to 14,806,000 ordinary shares with the par value of Baht 10 per share. The Company did not purchase the additional such shares increase. As a result, the shareholding in this associated company bas passed to purchase the additional such shares increase. As a result, the shareholding in this associated company bas passed to 14,806,000 ordinary shares with the par value of Baht 10 per share. The Company did not purchase the additional such shares increase. As a result, the shareholding in this associated company has decreased from 21.62% to 18.70% of issued and paid-up share capital of the associated company.

On December 31, 2015, the Company has fully reserved for impairment loss of investment in Beacon Offshore Ltd., in separate financial statement of Baht 69.99 million and in consolidated financial statement of Baht 51.21 million due to Beacon Offshore Ltd., has operating loss and is in the process of company restructuring.



On February 27, 2015, the Board of Investment Committee's meeting passed the resolution to invest in ordinary shares of Lumpini Asset Management Co., Ltd which is the Company's subsidiary. The subsidiary has issued and paid-up share capital of Baht 25 million for 2,500,000 ordinary shares with the par value of Baht 10 per share. As at December 31, 2015, the shareholding of the Company in subsidiary is 100%.

11. BUILDING IMPROVEMENTS AND EQUIPMENT - NET

	CONSOLIDATED FINANCIAL STATEMENTS					
	Balance as at	Increase	Decrease	Balance as at		
	December 31,			December 31,		
	2014			2015		
	Baht	Baht	Baht	Baht		
Cost						
Building improvement	7,453,651	37,383	-	7,491,034		
Office equipment	9,406,758	2,674,812	-	12,081,570		
Vehicles	3,844,600	1,938,000	-	5,782,600		
Total cost	20,705,009	4,650,195	-	25,355,204		
Accumulated depreciation						
Building improvement	(3,090,163)	(1,098,853)	-	(4,189,016)		
Office equipment	(7,678,760)	(1,133,980)	-	(8,812,740)		
Vehicles	(415,006)	(846,440)	-	(1,261,446)		
Total accumulated depreciation	(11,183,929)	(3,079,273)	-	(14,263,202)		
Total building improvements and equipment - net	9,521,080			11,092,002		

	CONSOLIDATED FINANCIAL STATEMENTS					
	Balance as at December 31,	Increase	Decrease	Balance as at December 31,		
	2013			2014		
	Baht	Baht	Baht	Baht		
Cost						
Building improvement	2,984,518	4,469,133	-	7,453,651		
Office equipment	8,887,334	1,400,336	(880,912)	9,406,758		
Vehicles	-	3,844,600	-	3,844,600		
Total cost	11,871,852	9,714,069	(880,912)	20,705,009		
Accumulated depreciation						
Building improvement	(2,225,825)	(864,338)	-	(3,090,163)		
Office equipment	(7,779,243)	(740,696)	841,179	(7,678,760)		
Vehicles	-	(415,006)	-	(415,006)		
Total accumulated depreciation	(10,005,068)	(2,020,040)	841,179	(11,183,929)		
Total building improvements and equipment - net	1,866,784			9,521,080		

2015			
2014			

3,079,273

2,020,040

	SEPARATE FINANCIAL STATEMENTS				
	Balance as at December 31,	Increase	Decrease	Balance as at December 31,	
	2014	D 1/	D 1/	2015	
	Baht	Baht	Baht	Baht	
Cost					
Building improvement	4,656,572	-	-	4,656,572	
Office equipment	1,915,719	28,400	-	1,944,119	
Vehicles	3,844,600	1,938,000	-	5,782,600	
Total cost	10,416,891	1,966,400	-	12,383,291	
Accumulated depreciation					
Building improvement	(728,129)	(937,498)	-	(1,665,627)	
Office equipment	(1,032,966)	(376,603)	-	(1,409,569)	
Vehicles	(415,006)	(846,440)	-	(1,261,446)	
Total accumulated depreciation	(2,176,101)	(2,160,541)	-	(4,336,642)	
Total building improvements and equipment - net	8,240,790			8,046,649	

	S	ſS		
	Balance as at December 31, 2013	Increase	Decrease	Balance as at December 31, 2014
	Baht	Baht	Baht	Baht
Cost				
Building improvement	187,439	4,469,133	-	4,656,572
Office equipment	1,142,825	799,394	(26,500)	1,915,719
Vehicles	-	3,844,600	-	3,844,600
Total cost	1,330,264	9,113,127	(26,500)	10,416,891
Accumulated depreciation				
Building improvement	(20,639)	(707,490)	-	(728,129)
Office equipment	(673,466)	(377,100)	17,600	(1,032,966)
Vehicles	-	(415,006)	-	(415,006)
Total accumulated depreciation	(694,105)	(1,499,596)	17,600	(2,176,101)
Total building improvements and equipment - net	636,159			8,240,790

2015 2014 2,160,541 1,499,596

As at December 31, 2015 and 2014, in the consolidated financial statements, there are certain building improvements and equipment items that have been fully depreciated but are still in use. The original cost, before deducting accumulated depreciation, of those assets amounted to Baht 8.8 million and Baht 8.6 million, respectively.

For the separate financial statements as at December 31, 2015 and 2014 the Company has building improvements and equipment items which have been fully depreciated but are still in use. The original cost before deducting accumulated depreciation, of those assets amounted to Baht 0.6 million and Baht 0.5 million, respectively.

12. INTANGIBLE ASSETS - NET

	CONSOLIDATED FINANCIAL STATEMENTS						
	As at December 31, 2015						
	Useful lives	Beginning balance	Additions	Amortization	Write-off/ Transfer out	Ending balance	
		Baht	Baht	Baht	Baht	Baht	
Deferred license fees							
Mutual fund management	Indefinite*	803,836	-	-	-	803,836	
Derivatives business	Indefinite*	3,320,548	-	-	-	3,320,548	
Private fund management	Indefinite*	464,109	-	-	-	464,109	
Computer software	5 years	124,814	71,800	(61,622)		135,992	
Total	-	4,713,307	71,800	(61,622)	-	4,723,485	

	CONSOLIDATED FINANCIAL STATEMENTS As at December 31, 2014						
	Useful lives	Beginning balance Baht	Additions Baht	Amortization Baht	Write-off/ Transfer out Baht	Ending balance Baht	
Deferred license fees							
Mutual fund management	Indefinite*	803,836	-	-	-	803,836	
Derivatives business	Indefinite*	3,320,548	-	-	-	3,320,548	
Private fund management	Indefinite*	464,109	-	-	-	464,109	
Computer software	5 years	1,241,973	93,320	(1,210,479)	-	124,814	
Total		5,830,466	93,320	(1,210,479)	_	4,713,307	

Amortization for the years ended December 31,

2015						61,622
2014					-	1,210,479
		s		ANCIAL STATEME cember 31, 2015	ENTS	
	Useful lives	Beginning balance	Additions	Amortization	Write-off/ Transfer out	Ending balance
Deferred license fees		Baht	Baht	Baht	Baht	Baht
Derivatives business	Indefinite*	3,320,548	-	-	-	3,320,548
Computer software	5 years	1,602	-	(1,601)	-	1
Total	-	3,322,150	-	(1,601)	-	3,320,549

	SEPARATE FINANCIAL STATEMENTS As at December 31, 2014							
	Useful lives	Beginning balance Baht	Additions Baht	Amortization Baht	Write-off/ Transfer out Baht	Ending balance Baht		
Deferred license fees		Dunt	Dunt	Duit	Dunt	Dunt		
Derivatives business	Indefinite*	3,320,548	-	-	-	3,320,548		
Computer software	5 years	6,515	-	(4,913)	-	1,602		
Total	-	3,327,063	-	(4,913)	-	3,322,150		

2014

* Deferred license fees have indefinite useful lives as they have no expiring date and they are expected to contribute to the Company and its subsidiary's net cash inflows indefinitely.

As at December 31, 2015 and 2014, for the consolidated financial statements, the original cost before deducting accumulated amortization of computer software items, which have been fully amortized but are still in use is Baht 7.51 million and Baht 7.21 million, respectively. As at December 31, 2015, for the separate financial statements, the Company has computer software items which have been fully amortized but are still in use is Baht 0.02 million. As at December 31, 2014, there is no computer software items which have been fully amortized but are still in use.

4,913

13. DEFERRED INCOME TAX - NET

As at As at As at As at			LIDATED STATEMENTS	SEPARATE FINANCIAL STATEMENTS		
2015 2014 2015 2014 Baht Baht Baht Baht Baht						
Baht Baht Baht Baht		, ,	, , ,	,	December 31,	
Deferred tax assets		Baht	Baht	Baht	Baht	
Allowance for doubtful accounts 216,610 216,610 216,610 216,610	Allowance for doubtful accounts	216,610	216,610	216,610	216,610	
Allowance for impairment of investments 29,512,066 32,378,201 29,512,066 32,378,201	Allowance for impairment of investments	29,512,066	32,378,201	29,512,066	32,378,201	
Employee benefit obligations 312,996 233,378	Employee benefit obligations	312,996	233,378	-	-	
Unrealized loss on re-measuring trading investments 1,678,667 169,477 1,599,536 169,477	Unrealized loss on re-measuring trading investments	1,678,667	169,477	1,599,536	169,477	
Unrealized loss on re-measuring available-for-sale	Unrealized loss on re-measuring available-for-sale					
investments 1,586,901 - 1,586,901 -	investments	1,586,901	-	1,586,901	-	
Tax loss carried forward 14,567,337 8,629,668	Tax loss carried forward	14,567,337	8,629,668	-	-	
Other assets 10,357 10,357 10,357 10,357	Other assets	10,357	10,357	10,357	10,357	
Unrealized gain on transfer of business to an	Unrealized gain on transfer of business to an					
associated company 22,756,013 22,767,392	associated company	22,756,013	22,767,392	-	-	
70,640,947 64,405,083 32,925,470 32,774,645		70,640,947	64,405,083	32,925,470	32,774,645	
Deferred tax liabilities	Deferred tax liabilities					
Unrealized gain on re-measuring trading investments 2,542,644 1,682,404 2,537,872 1,682,404	Unrealized gain on re-measuring trading investments	2,542,644	1,682,404	2,537,872	1,682,404	
Unrealized gain on exchange rate 470,490 - 470,490	Unrealized gain on exchange rate	470,490	-	470,490		
Amortization of license fees 848,850 718,850 632,055 532,055	Amortization of license fees	848,850	718,850	632,055	532,055	
Gain on remeasurement of defined benefit obligation 32,330	Gain on remeasurement of defined benefit obligation	32,330	-			
3,894,314 2,401,254 3,640,417 2,214,459		3,894,314	2,401,254	3,640,417	2,214,459	
Deferred tax assets - net 66,746,633 62,003,829 29,285,053 30,560,186	Deferred tax assets - net	66,746,633	62,003,829	29,285,053	30,560,186	

The movements of deferred tax assets and liabilities during the periods are as follows:

	CONSOLIDATED FINANCIAL STATEMENTS				
	As at	Items as	Items as	As at	
	January 1,	recognized in	recognized in	December 31,	
	2015	profit or loss	other comprehensive	2015	
		(see Note 31)	income		
	Baht	Baht	Baht	Baht	
Deferred tax assets					
Allowance for doubtful accounts	216,610	-	-	216,610	
Allowance for impairment of investments	32,378,201	(2,866,135)	-	29,512,066	
Employee benefit obligations	233,378	79,618	-	312,996	
Unrealized loss on re-measuring					
trading investments	169,477	1,509,190	-	1,678,667	
Unrealized gain on re-measuring					
available investments	-	-	1,586,901	1,586,901	
Other assets	10,357	-	-	10,357	
Tax loss carried forward from subsidiary	8,629,668	5,937,669	-	14,567,337	
Unrealized gain on transfer of business to an					
associated company	22,767,392	(11,379)	-	22,756,013	
	64,405,083	4,648,963	1,586,901	70,640,947	
Deferred tax liabilities					
Unrealized gain on re-measuring					
trading investments	1,682,404	860,240	-	2,542,644	
Unrealized gain on exchange rate	-	470,490	-	470,490	
Amortization of derivative license	718,850	130,000	-	848,850	
Gain on remeasurement of defined benefit					
obligation	-	-	32,330	32,330	
	2,401,254	1,460,730	32,330	3,894,314	
Deferred tax assets - net	62,003,829	3,188,233	1,554,571	66,746,633	

	As at January 1, 2014	Items as recognized in profit or loss (see Note 31)	Items as recognized in other comprehensive income	As at December 31, 2014
	Baht	Baht	Baht	Baht
Deferred tax assets				
Allowance for doubtful accounts	1,602,758	(1,386,148)	-	216,610
Allowance for impairment of investments	32,378,201	-	-	32,378,201
Employee benefit obligations	-	233,378	-	233,378
Unrealized loss on re-measuring				
trading investments	155,401	14,076	-	169,477
Unrealized gain on re-measuring				
available investments	192,831	-	(192,831)	-
Other assets	28,357	(18,000)	-	10,357
Tax loss carried forward from subsidiary	-	8,629,668	-	8,629,668
Unrealized gain on transfer of business to an				
associated company	23,113,579	(346,187)		22,767,392
	57,471,127	7,126,787	(192,831)	64,405,083
Deferred tax liabilities				
Unrealized gain on re-measuring				
trading investments	225,938	1,456,466	-	1,682,404
Amortization of derivative license	432,055	286,795		718,850
	657,993	1,743,261		2,401,254
Deferred tax assets - net	56,813,134	5,383,526	(192,831)	62,003,829

CONSOLIDATED FINANCIAL STATEMENTS

		SEPARATE FINAN	CIAL STATEMENTS	1
	As at January 1, 2015	Items as recognized in profit or loss (see Note 31)	Items as recognized in other comprehensive income	As at December 31, 2015
	Baht	Baht	Baht	Baht
Deferred tax assets				
Allowance for doubtful accounts	216,610	-	-	216,610
Allowance for impairment of investments	32,378,201	(2,866,135)	-	29,512,066
Unrealized loss on re-measuring trading investments trading investments	169,477	1,430,059	-	1,599,536
Unrealized loss on re-measuring trading				
investments available investments	-	-	1,586,901	1,586,901
Other assets	10,357			10,357
	32,774,645	(1,436,076)	1,586,901	32,925,470
Deferred tax liabilities				
Unrealized gain on re-measuring trading				
investments trading investments	1,682,404	855,468	-	2,537,872
Unrealized gain on exchange rate	-	470,490	-	470,490
Amortization of derivative license	532,055	100,000		632,055
	2,214,459	1,425,958		3,640,417
Deferred tax assets - net	30,560,186	(2,862,034)	1,586,901	29,285,053

	SEPARATE FINANCIAL STATEMENTS			
	As at January 1, 2014	Items as recognized in profit or loss (see Note 31)	Items as recognized in other comprehensive income	As at December 31, 2014
	Baht	Baht	Baht	Baht
Deferred tax assets				
Allowance for doubtful accounts	1,602,758	(1,386,148)	-	216,610
Allowance for impairment of investments	32,378,201	-	-	32,378,201
Unrealized loss on re-measuring trading				
investments trading investments	155,401	14,076	-	169,477
Unrealized loss on re-measuring trading				
investments available investments	192,831	-	(192,831)	-
Other assets	28,357	(18,000)		10,357
	34,357,548	(1,390,072)	(192,831)	32,774,645
Deferred tax liabilities				
Unrealized gain on re-measuring trading				
investments trading investments	225,938	1,456,466	-	1,682,404
Amortization of derivative license	432,055	100,000	-	532,055
	657,993	1,556,466	-	2,214,459
Deferred tax assets - net	33,699,555	(2,946,538)	(192,831)	30,560,186

For the years ended December 31, 2015 and 2014, the Company has unused tax losses carry forward amounting to Baht 49.18 million and Baht 29.03 million, respectively, which will be expired within 5 years.

For the year ended December 31, 2015 and 2014, the subsidiary reviewed the carrying amount of deferred tax and recognized deferred tax assets of Baht 14.71 million and Baht 8.68 million because the subsidiary expects to have sufficient future taxable profit will be available against which the temporary differences can be utilized of Baht 73.53 million and Baht 43.38 million, respectively, and unused tax loss carry forward is Baht 3.42 million and Baht 64.19 million, respectively, which will be expired within 5 years.

14. ASSETS CLASSIFIED AS HELD FOR SALE - NET

	CONSOLIDATED AND SEPARATE			
	FINANCIAL STATEMENTS			
	As at As at			
	December 31,	December 31,		
	2015 2014			
	Baht	Baht		
Land	739,800	158,052,466		
Condominium	_	4,873,120		
	739,800	162,925,586		
Less Allowance for impairment	(51,786)	(51,786)		
Total assets classified as held for sale - net	688,014	162,873,800		

The Company received the land, condominium and golf membership in settlement of debtors in bill of exchange that had matured but unable to be redeemed by the issuer and margin loans accounts. In the second quarter 2014, the Company sold golf membership and partial of lands to outside parties with gain on sale of Baht 1.44 million. In the four quarter 2015, the Company sold condominium to outside parties with loss on sale of Baht 0.52 million and sold land to outside parties with gain on sale of Baht 24.58 million.

15. OTHER ASSETS

	CONSOLIDATED FINANCIAL STATEMENTS		SEPARATE	
			FINANCIAL	STATEMENTS
	As at	As at	As at	As at
	December 31,	December 31,	December 31,	December 31,
	2015	2014	2015	2014
	Baht	Baht	Baht	Baht
Accrued interest income	1,214,030	255,931	1,077,356	180,853
Prepaid insurance	129,418	130,219	129,418	130,219
Prepaid repair and maintenance	106,065	159,601	12,122	12,468
Prepaid SET fee	109,693	441,584	109,693	441,584
Prepaid membership	16,345	51,436	16,345	51,436
Prepaid referral expense	-	3,430,632	-	-
Prepaid other	431,101	398,922	98,634	97,040
Other deposits	1,133,228	1,133,228	786,878	786,878
Fund management fee and service income receivables	8,214,995	8,581,486	-	-
Corporate income tax claim receivable	7,854,985	2,246,437	2,543,703	322,718
Value-added-tax receivable	-	1,865,064	-	-
Others	881,205	907,436	763,753	623,247
Total	20,091,065	19,601,976	5,537,902	2,646,443

16. OTHER BORROWINGS

As at December 31, 2015, the Company has other borrowings, as follows:

		CONSOLIDATED AND SEPARATE FINANCIAL STATEMENTS As at December 31, 2015 Residual maturities					
	Interest rate per annum (%)	Within 1 year Baht	1 - 5 years Baht	Over 5 years Baht	Total Baht		
Other borrowings	2 4 2 5 6 2	0.00 504 500					
Bill of exchange	3.40 - 3.60	969,504,592	-		969,504,592		
Total other borrowings		969,504,592	-	-	969,504,592		

(As at December 31, 2014, no other borrowings)

17. EMPLOYMENT BENEFITS OBLIGATION

Employment benefits obligation consists of the following:

	CONSO	LIDATED	SEPA	RATE
	FINANCIAL	STATEMENTS	FINANCIAL	STATEMENTS
	As at	As at	As at	As at
	December 31,	December 31,	December 31,	December 31,
	2015	2014	2015	2014
	Baht	Baht	Baht	Baht
Post-employment benefits obligation	5,445,935	3,844,803	4,495,476	3,091,722
Unused paid vacation leave	896,108	807,187	443,240	393,381
	6,342,043	4,651,990	4,938,716	3,485,103

Post-employment benefits obligation

The Company and its subsidiary operate post-employment benefits plans under the Thai Labor Protection Act and the Company's retirement benefits plan, which are considered as unfunded defined benefit plans.

Amounts recognized in the statements of comprehensive income in respect of the postemployment benefits plans are as follows:

	CONSOLIDATED FINANCIAL STATEMENTS For the years ended December 31,		FINANCIAL STATEMENTS FI For the years		FINANCIAL ST For the		SEPAI FINANCIAL S For the ended Dece	TATEMENTS years
	2015	2014	2015	2014				
	Baht	Baht	Baht	Baht				
Current service cost	1,120,842	700,430	778,429	438,895				
Interest cost	109,748	123,844	93,132	104,482				
Past service cost	-	(1,029,128)	-	(1,029,128)				
	1,230,590	(204,854)	871,561	(485,751)				

Movements in the present value of the post-employment benefits obligation are as follows:

	CONSOLIDATED FINANCIAL STATEMENTS For the years ended December 31,		FINANCIAL STATEMENTS For the years		SEPAR FINANCIAL ST For the ended Decer	FATEMENTS years
	2015	2014	2015	2014		
	Baht	Baht	Baht	Baht		
Beginning balance of post-employment benefits obligation	3,844,803	4,049,657	3,091,722	3,577,473		
Current service cost	1,120,842	700,430	778,429	438,895		
Interest cost	109,748	123,844	93,132	104,482		
Adjust retirement age	-	(1,029,128)	-	(1,029,128)		
Actuarial (gain) loss in statement of profit of loss and						
other comprehensive income						
- from experience adjustment	175,774	-	292,658	-		
- from changes in demographic assumption	(134,467)	-	(53,497)	-		
- from changes in financial assumption	329,235		293,032			
Ending balance of post-employment benefits obligation	5,445,935	3,844,803	4,495,476	3,091,722		

On July 4, 2014, the Board of Directors' meeting of the Company has passed a resolution to change staff regulations subject "Employee retirement" from retirement age at 55 years to age 60 years. The Company has already informed the change to The Department of Labour Protection and Welfare, Ministry of Labour on July 10, 2014.

The principle actuarial assumptions used to calculate the obligation under the postemployment benefits plans as at December 31, 2015 and 2014 are as follows:

	CONSOLIDATED AND SEPARATE FINANCIAL STATEMENTS				
	(% per annum)				
	December 31, 2015	December 31, 2014			
Financial assumptions					
Discount rate	2.57 - 2.81	4.1			
Employee turnover rate	7.0 - 31.0	8.0 - 20.0			
	Subject to range of age of employee	Subject to range of age of employee			
Expected rate of salary increase	5.0 - 6.0	5.0 - 7.0			

Significant actuarial assumptions for the determination of the defined benefit obligation are expected salary increase rate, mortality rate and discount rate. The sensitivity analyses below have been determined based on reasonably possible changes of the respective assumption occurring at the end of the reporting period, while holding all other assumptions constant.

	CONSOLIDATED		SEPARATE	
		STATEMENTS		STATEMENTS
	December 31,	December 31,	December 31,	December 31,
	2015	2014	2015	2014
Salary incremental rates - 1% increase	434,109	359,291	336,683	293,814
Salary incremental rates - 1% decrease	(395,602)	(327,113)	(308,101)	(268,630)
Life expectancy - 1% increase	39,347	33,001	33,932	29,324
Life expectancy - 1% decrease	(39,042)	(32,732)	(33,666)	(29,089)
Discount rate - 1% increase	(378,347)	(314,232)	(294,163)	(257,658)
Discount rate - 1% decrease	422,958	351,484	327,495	286,985

The sensitivity analysis presented above may not be representative of the actual change in the defined benefit obligation as it is unlikely that the change in assumptions would occur in isolation of one another as some of the assumptions may be correlated.

Furthermore, in presenting the above sensitivity analysis, the present value of the defined benefit obligation has been calculated using the Projected Unit Credit Method at the end of the report period, which is the same as that applied in calculating the post-employment benefit obligations liability recognized in the statement of financial position.

139

18. DEPOSIT RECEIVED IN ADVANCE

On December 29, 2014, the Company entered into an agreement to buy and to sell land with the contract price of Baht 183.63 million. The land was the Company's asset classified as held for sale with the book value of Baht 157.31 million. The Company received deposit amounting Baht 39.63 million. According to the agreement, the Company must transfer land to the buyer if the Company received the remaining portion of Baht 144 million within one year after the agreement date.

During the year 2015, the Company received deposit in addition of Baht 7.2 million which was recorded as deposit received in advance. On December 22, 2015, the Company sold land and transferred the land title to buyer, In addition, the Company received the remaining portion of Baht 144 million with gain on sale of Baht 24.58 million.

19. OTHER LIABILITIES

	CONSOLIDATED		SEPARATE	
	FINANCIAL	STATEMENTS	FINANCIAL STATEMENTS	
	As at	As at	As at	As at
	December 31,	December 31,	December 31,	December 31,
	2015	2014	2015	2014
	Baht	Baht	Baht	Baht
Withholding tax payable	820,273	666,078	553,857	321,082
Value-added-tax payable	597,506	224,653	230,681	224,653
Others payable	8,926,123	7,391,741	6,205,285	5,860,758
Amounts of capital reduction not				
redeemed by shareholders	5,490,678	5,324,825	5,490,678	5,324,825
Liabilities under finance lease	63,871	107,242	63,871	107,242
Management fee	-	5,156,250	-	-
Others	2,249,980	1,909,227	2,153,768	1,825,526
Total	18,148,431	20,780,016	14,698,140	13,664,086

20. SHARE CAPITAL

As at December 31, 2015 and 2014, the Company has issued and paid-up share capital of Baht 653,868,463.

Net asset value

As at December 31, 2015 and 2014, net asset value per share, which was determined by dividing owners' equity by the number of issued and paid-up shares which net of the number of treasury stocks at the end of reporting date, is as follows:

	CONSO	CONSOLIDATED FINANCIAL STATEMENTS		SEPARATE	
	FINANCIAL			STATEMENTS	
	As at	As at	As at	As at	
	December 31,	December 31,	December 31,	December 31,	
	2015	2014	2015	2014	
	Baht	Baht	Baht	Baht	
Net asset value (per share)	1.79	1.84	1.82	1.78	



21. DIVIDEND

On August 27, 2015, the Board of Director Meeting has passed the resolution to approve the interim dividend payment for the operation for the six- month period ended June 30, 2015 to the shareholders at the rate of Baht 0.04 per share equalling to Baht 52.30 million. The dividend will be paid on September 24, 2015.

On May 20, 2015, the ordinary shareholders' meeting of the year 2015 has passed the resolution to approve the dividend payment for the operation for the year ended December 31, 2014 to the shareholders at the rate of Baht 0.05 per share equalling to Baht 65.36 million. The dividend will be paid on May 29, 2015.

On April 28, 2014, the ordinary shareholders' meeting of the year 2014 has passed the resolution to approve the dividend payment for the operation for the year ended December 31, 2013 to the shareholders at the rate of Baht 0.09 per share equalling to Baht 117.67 million. The dividend will be paid on May 12, 2014.

22. CAPITAL MANAGEMENT

The objectives of capital management of the Company and its subsidiary are to sustain the Company and its subsidiary's ability to continue as a going concern in order to generate returns to the shareholders and benefits for other stakeholders and also to maintain an optimal capital structure.

In addition, the Company and its subsidiary have to maintain their net liquid capital and equity to meet the requirements of the Office of the Securities and Exchange Commission and Thailand Clearing House Co., Ltd. ("TCH").

However, since May 2, 2013 the Company was approved to reactivate its investment advisory service, the Company is required to maintain its net liquid capital according to the Notification of the Securities and Exchange Commission No. Kor Thor. 4/2557 regarding "Ongoing capital adequacy of some specific intermediaries".

As at December 31, 2015 and 2014, the Company is able to maintain its net liquid capital more than the required condition.

23. PREMIUM ON SHARE CAPITAL

The share premium account is set up under the provisions of Section 51 of the Public Companies Act. B.E. 2535, which requires companies to set aside share subscription monies received in excess of the par value of the shares issued to a reserve account ("share premium"). Share premium is not available for dividend distribution.

141

24. STATUTORY RESERVE

Under the Public Limited Company Act. B.E. 2535, section 116, the Company is required to set aside as a statutory reserve at least 5% of its net profit after accumulated deficit brought forward (if any) until the reserve is not less than 10% of the registered capital. The statutory reserve is not available for dividend distribution.

As at December 31, 2015 and 2014, the Company has statutory reserve at the rate of 11.51 percent of authorized share capital.

25. FEE AND SERVICE INCOME

	CONSOLIDATED FINANCIAL STATEMENTS For the years ended December 31,		SEPARATE FINANCIAL STATEMENTS For the years ended December 31,	
	2015	2014	2015	2014
	Baht	Baht	Baht	Baht
Private fund management, mutual fund management				
and provident fund management	108,943,373	56,293,566		
Total	108,943,373	56,293,566	-	

26. FEE AND SERVICE EXPENSES

	CONSOLIDATED FINANCIAL STATEMENTS For the years ended December 31,		SEPARATE FINANCIAL STATEMENTS For the years ended December 31,	
	2015	2014	2015	2014
	Baht	Baht	Baht	Baht
Fees for private fund, mutual fund and derivative				
licenses	672,551	500,000	-	-
Referral expense	39,000,294	19,182,142	-	-
Others	781,601	1,293,223	648,117	500,869
Total	40,454,446	20,975,365	648,117	500,869

27. DIRECTORS' REMUNERATION

Directors represent the benefits paid to the Company's directors in accordance with Section 90 of the Public Limited Companies Act, exclusive of salaries and related benefits payable to directors who hold executive position. Directors' remuneration for the year 2015 was approved by the ordinary shareholders' meeting of the Company and its subsidiary which were held on May 20, 2015 and on April 20, 2015, respectively. Directors' remuneration for the year 2014 was approved by the ordinary shareholders' meetings of the Company and its subsidiary which were held on April 28, 2014 and April 1, 2014, respectively.



28. OTHER EXPENSES

	CONSOLI FINANCIAL S For the yea	TATEMENTS	SEPARATE FINANCIAL STATEMENTS For the years ended	
	Decemb	oer 31,	Decemb	er 31,
	2015	2014	2015	2014
	Baht	Baht	Baht	Baht
Entertainment expenses	451,245	159,292	24,477	65,988
Publication and marketing expenses	647,605	637,317	54,465	34,884
Traveling expenses	679,208	983,839	457,994	914,603
SET fee	3,048,365	2,038,224	3,048,365	2,038,224
Stationery and office supply	585,463	836,362	132,736	426,502
Taxation	214,565	178,272	205,961	173,597
Meeting and conference	1,167,838	328,386	1,159,517	322,779
Professional fee	2,599,040	3,558,655	1,250,257	2,530,467
SEC fee	936,580	1,088,411	355,580	312,411
Membership fee	371,690	263,937	371,690	263,937
Bank fee	704,945	313,764	469,833	126,296
Donation	475,000	-	475,000	-
Others	844,259	209,743	143,846	63,566
Total	12,725,803	10,596,202	8,149,721	7,273,254

29. PROVIDENT FUND

The Company and its subsidiary set up a provident fund for those employees who elected to participate. The contributions from the employees are deducted from their monthly salaries, and the Company and its subsidiary match the individuals' contributions. The provident fund are managed by MFC Asset Management Public Company Limited, which granted the license by Government to be an authorized fund manager in accordance with the Provident Fund Act B.E. 2530.

For the years ended December 31, 2015 and 2014, the Company has contributed Baht 0.7 million and Baht 0.5 million, respectively, to the fund and the subsidiary has contributed Baht 0.6 million and Baht 0.5 million respectively, to the fund.

30. IMPAIRMENT LOSS ON SECURITIES (REVERSAL)

	CONSOLIDATED FINANCIAL STATEMENTS For the years ended December 31,		SEPARATE FINANCIAL STATEMENTS For the years ended December 31,	
	2015	2014	2015	2014
	Baht	Baht	Baht	Baht
Impairment loss (reversal) from equity securities	(9,361,357)	1,660,421	(9,361,357)	1,660,421
Impairment loss (reversal) on investment in subsidiary	-	-	(36,824,105)	(13,271,566)
Impairment loss (reversal) on investment in associate	51,208,115	-	69,986,665	-
Total	41,846,758	1,660,421	23,801,203	(11,611,145)

31. CORPORATE INCOME TAX

	CONSOLIDATED FINANCIAL STATEMENTS For the years ended December 31,		SEPARATE FINANCIAL STATEMENTS For the years ended December 31,	
	2015	2014	2015	2014
	Baht	Baht	Baht	Baht
Income tax (expenses) benefit (see Note 13)	3,188,233	5,383,526	(2,862,034)	(2,946,538)
Total	3,188,233	5,383,526	(2,862,034)	(2,946,538)

Reconciliation of income tax and the results of the accounting profit (loss) multiplied by the income tax rate are as follows:

	ember 31,	SEPARATE FINANCIAL STATEMENTS For the years ended December 31,	
	_ • _ ·		2014 Baht
, and	Dunt	Duit	Duiit
,436,317	152,080,896	170,661,493	77,503,377
20%	20%	20%	20%
,287,264)	(30,416,179)	(34,132,299)	(15,500,675)
,160,911	26,166,299	43,110,588	12,736,824
,810,658)	2,385,661	(7,810,658)	2,385,661
,029,665)	(1,182,200)	(4,029,665)	(1,182,200)
-	(1,386,148)	-	(1,386,148)
,061,646	8,676,251	-	-
,093,263	1,139,842	-	-
,188,233	5,383,526	(2,862,034)	(2,946,538)
	ended Decc 2015 Baht 5,436,317	Baht Baht 5,436,317 152,080,896 20% 20% ,287,264) (30,416,179) ,160,911 26,166,299 2,810,658) 2,385,661 4,029,665) (1,182,200) - (1,386,148) 5,061,646 8,676,251 5,093,263 1,139,842	ended December 31,ended December 31, 2015 2014 2015 BahtBahtBaht $5,436,317$ $152,080,896$ $170,661,493$ 20% 20% 20% 20% 20% 20% $287,264$) $(30,416,179)$ $(34,132,299)$ $4,160,911$ $26,166,299$ $43,110,588$ $2,887,661$ $(7,810,658)$ $2,929,665$) $(1,182,200)$ $(4,029,665)$ $ (1,386,148)$ $ 5,061,646$ $8,676,251$ $ 5,093,263$ $1,139,842$ $-$

32. RELATED PARTY TRANSACTIONS

The Company and its subsidiary have significant business transactions with related persons and companies that related by way of common shareholders and/or common directors. The Company's management believes that the pricing policy the Company charged to related parties were the arm's length price applied in the normal course of business. These transactions can be summarized as follows:

Balances with related parties as at December 31, 2015 and 2014 are as follows:

	CONSO	LIDATED	SEPARATE		
	FINANCIAL	STATEMENTS	FINANCIAL STATEMENTS		
	As at	As at	As at	As at	
	December 31,	December 31,	December 31,	December 31,	
	2015	2014	2015	2014	
	Baht	Baht	Baht	Baht	
Subsidiary					
Solaris Asset Management Co., Ltd.					
Investment in subsidiary - net (see Note 10)	-	-	86,888,385	50,064,280	
Investment in private fund managed by					
subsidiary	58,405,520	60,275,519	58,405,520	60,275,519	
Accrued private fund management fee expenses	-	-	26,917	26,402	
Lumpinee Asset Management Co., Ltd.					
Investment in subsidiary - net (see Note 10)	-	-	25,000,000	-	
Other receivable	-	-	139,620	-	
Associate					
KT ZMICO Securities Co., Ltd.					
Investment in associate (see Note 10)	1,328,467,230	1,447,297,832	1,244,095,520	1,239,403,520	
Cash balance for securities trading	10,647,617	-	10,647,617	-	
Other payables	1,219,674	533,695	1,219,674	533,695	
Beacon Offshore Ltd.					
Investment in associate (see Note 10)	-	52,268,154	-	60,000,000	
Investment in Bill of Exchange	17,387,941	19,886,695	17,387,941	19,886,695	
Related companies					
Under common directors					
Thanh Cong Securities Company J.S.C.					
Investment in ordinary shares - net	101,958,477	92,597,089	101,958,477	92,597,089	
Other receivable	11,040	30,155	11,040	30,155	
Under joint control					
Phra kanong Land Co., Ltd					
Investment in Bill of Exchange	479,641,096	-	479,641,096	-	
Investment in Preferred stock	5,000	-	5,000	-	

Significant transactions with related parties for the years ended December 31, 2015 and 2014 are as follows:

	CONSOLIDATED		CED A	RATE	Pricing policy	
				STATEMENTS		
	2015	2014	2015	2014		
	Baht	Baht	Baht	Baht		
Subsidiary	Duit	Dunt	Dunit	Duni		
Solaris Asset Management Co., Ltd.						
Investment in ordinary shares Investment in private fund	-	-	-	9,900,000	2014 : 1.8 million shares at 5.50 Baht	
manage by subsidiary Withdrawal mutual fund managed	200,000,000	-	200,000,000	-	Investment value	
by subsidiary Withdrawal private fund	-	122,213,178	-	122,213,178	Investment value	
manage by subsidiary Investment in mutual fund	150,000,000	55,000,000	150,000,000	55,000,000	Investment value	
managed by subsidiary	-	31,197,425	-	31,197,425	Investment value	
Rental expense	-	-	-	124,050	At the rate determined under the contract of Baht 62,025 Baht per month being cancelled since March 2014 (see Note 33.3)	
Management fee of private fund	-	-	582,420	450,035	At the rate determined under the contract 0.2% of net asset value per year	
Associate						
KT ZMICO Securities Co., Ltd.						
Research paper Service expenses	2,500,000	3,000,000	2,500,000	3,000,000	At the rate determined under the contract of Baht 250,000 per month (see Note 33.4) At the rate determined under the contract	
	2 207 000		2 207 000	_	(see Note 33.1) At the rate determined under the contract	
Other fee expenses	2,297,090	-	2,297,090	-		
Other expenses	22,470	-	22,470	-	Actual expense incurred	
Commission expense for securities Beacon Offshore Ltd.	545,698	-	545,698	-	At the rate determined under the contract	
Interest received from Bill of exchange	2,885,722	4,811,041	2,885,722	4,811,041	At the rate determined under the contract	
Withdrawal from Bill of exchange	25,990,000	64,000,000	25,990,000	64,000,000	Investment value	
Investment in Bill of exchange	23,850,137	83,330,000	23,850,137	83,330,000	Investment value	
Related companies Under common directors Evolution Capital Plc.						
Purchase interest in subsidiary Under joint control	-	6,748,424	-	6,748,424	4.55 million share at Baht 1.48317 per share	
Phra kanong Land Co., Ltd Interest income from Bill of Exchange	18,902,287	-	18,902,287	-	At the rate determined under the contract(see Note 2.2)	
Investment in Bill of Exchange	960,738,809	-	960,738,809	-	Investment value	
Withdrawal in Bill of Exchange	500,000,000	-	500,000,000	-	Investment value	

	CONSOLIDATED FINANCIAL STATEMENTS		SEPARATE FINANCIAL STATEMENTS		Pricing policy
	2015	2014	2015	2014	
	Baht	Baht	Baht	Baht	
Related with subsidiary and associate					
Rental income	366,300	305,250	366,300	305,250	At the rate determined under the contract
					Baht 30,525 per month as from March 2014 onwards
Selling agent fee expense	1,473,959	966,476	1,473,959	966,476	At the rate determined under the contract
Service fee expenses	799,200	591,200	799,200	591,200	At the rate determined under the contract
					From January 2013 to May 2014, Baht 25,000
					per month and Baht 66,000 as from June
					2014 onwards
Private fund management fee income	135,436	1,002,519	135,436	1,002,519	At the rate determined under the contract at 0.5% of net asset
					value per year
Commission expense for securities	5,694	-	5,694	-	At the rate determined under
trading					the contract

For the years ended December 31, 2015 and 2014, compensations paid to key management personnel under TAS 24 (Revised 2014) "Related Party Disclosures" are as follows:

	CONSOLII FINANCIAL ST For the yea Decembe	ATEMENTS rs ended	SEPARATE FINANCIAL STATEMENTS For the years ended December 31,	
	2015	2014	2015	2014
	Baht	Baht	Baht	Baht
Short-term employee benefits	6,797,196	6,325,474	3,661,033	3,498,333
Post-employment benefits	638,936	635,883	545,287	579,227
Total	7,436,132	6,961,357	4,206,320	4,077,560

33. COMMITMENTS

Transactions with related parties

33.1 On May 28, 2009, the Company entered into the agreement with KT ZMICO Securities Co., Ltd. for management service of accounting, operating, information technology including information system development and technical support, compliance, human resource management, general support and general management. The term of agreement is one year and will be automatically extended one year by payment in amount of Baht 150,000 per month unless either party notifies another party for the cancellation in written at least 30 days before the expiry date of the agreement in each time. Subsequently, on June 1, 2014, the Company made the agreement to change the fee to Baht 197,500 per month from June 1, 2014 to May 31, 2015. The agreement is automatically extended on an annual basis.

On August 1, 2013, the Company entered into agreement with KT ZMICO Securities Company Limited for providing management service of operating and corporate secretary. The term of agreement is one year. The term of agreement is from August 1, 2013 to July 31, 2014 and being extended for another three months of which the Company pays monthly fee and the rate of Baht 290,000. Subsequently on October 31, 2014 the Company extended the agreement for another 14 months starting from November 1, 2014 to December 31, 2015.

- 33.2 On October 17, 2012, the Company entered into an agreement with Solaris Asset Management Co., Ltd. which is subsidiary company. The subsidiary will manage the Company's fund for one year. Contract, which will be expired on October 17, 2013, is automatically renewed for another year. Under the agreement, the Company agreed to pay a management fee at rated of 0.2 percent per annum of the net asset value of the fund.
- 33.3 On April 1, 2013, the Company entered into the agreement with Solaris Asset Management Co., Ltd. which is subsidiary company for providing rental office at 8th Floor (No. 801A, 807), Liberty Square, in the amount of Baht 105,315 per month. The term of agreement is from April 1, 2013 to January 31, 2016. However, on August 1, 2013 the Company has amended the agreement to reduce the space and the rental fee, the rental fee amounting to Baht 62,025 per month that effective since August 1, 2013 to January 31, 2016. However, on March 1, 2014 the Company cancelled the agreement.
- 33.4 On May 1, 2013, the Company entered into agreement with KT ZMICO Securities Company Limited for providing various research papers of offshore. The term of agreement is 2-year and will be expired on April 30, 2015. The agreement is automatically extended for one year each, unless by earlier mutual termination. The Company receives a monthly fee of Baht 250,000.

Transactions with other business parties

33.5 As at December 31, 2015 and 2014, the Company and its subsidiary have the following outstanding rental and service commitments under long-term lease agreements for its office building and equipment.

		LIDATED STATEMENTS	(Unit: Million) SEPARATE FINANCIAL STATEMENTS		
	As at December 31,	As at December 31,	As at December 31,	As at December 31,	
	2015	2014	2015	2014	
Within 1 year	3.3	3.9	2.3	2.6	
Over 1 year to 5 years	7.0	0.2	4.7	0.2	
Total	10.3	4.1	7.0	2.8	

- 33.6 On April 29, 2014, the Company entered into a fee allocation agreement with Mac Capital Advisors Limited, under which the Company agreed to appoint that company as the agent to introduce its clients to the Company as a financial advisor. The agreement will be expired on December 31, 2016. The Company must pay advisory fees to that company as a percentage of the fee income earned from the introduction of that company.
- 33.7 Letter of guarantee and commitment

December 31, 2014, the Company has fixed deposit amounting Baht 50 million which has been secured as collateral for bank guarantee issued for performance bid bond to one biding project (see Note 6). For the year 2015, the Company cancelled bank guarantee from bank already.

33.8 As at December 31, 2015, the Company has commitment to invest in ordinary shares of a foreign company amounting to USD 1,000,000 which such foreign company call for partial capital of USD 400,000. The remaining of the capital commitment is USD 600,000.

34. BUSINESS/GEOGRAPHICAL SEGMENT INFORMATION

Business segment information of the Company and its subsidiary for the years ended December 31, 2015 and 2014 are as follows:

				(Ome	: Thousand Dant)		
	For the years ended December 31, 2015						
		Assets	Investment	Elimination of	Consolidated		
	Securities	Management	And others	inter-segment	Financial		
	segment	Segment	Segment	revenues	Statement		
Revenue from external customers	103,461	108,943	(47,443)	-	164,961		
Inter - segment revenues	-		-		-		
Total revenues	103,461	108,943	(47,443)	-	164,961		
Segment income (loss)	103,461	29,375	(47,443)	-	85,393		
Unallocated income and expenses :							
Interest and dividend incomes					11,590		
Gain on transfer of business to the							
associated company					57		
Other income					30,386		
Servicing and administrative expenses					(70,989)		
Income tax - benefit					3,188		
Net profit					59,625		

	For the years ended December 31, 2014					
		Assets	Investment	Elimination of	Consolidated	
	Securities	Management	And others	inter-segment	Financial	
	segment	Segment	Segment	revenues	Statement	
Revenue from external customers	152,345	56,294	27,822	-	236,461	
Inter - segment revenues	-					
Total revenues	152,345	56,294	27,822		236,461	
Segment income (loss)	152,345	4,420	27,822	-	184,587	
Unallocated income and expenses :						
Interest and dividend incomes					9,840	
Gain on transfer of business to the						
associated company					1,731	
Other income					4,998	
Servicing and administrative expenses					(49,075)	
Income tax - benefit					5,383	
Net profit					157,464	

Unit: Thousand Baht)

Assets classified by segment of the Company as at December 31, 2015 and 2014 were presented as follows:

					(Unit	: Thousand Baht)
				Non-Performing		
		Assets	Investment	Assets		Consolidated
	Securities	Management	and others	Management	Unallocated	Financial
	segment	segment	segment	segment	assets	statement
Assets by segment						
As at December 31, 2015	1,340,037	98,706	1,575,003	25,011	461,957	3,500,714
As at December 31, 2014	1,457,400	61,244	558,625		562,266	2,639,535

35. RISK MANAGEMENT

35.1 Liquidity risk

The Company

Under the Notification of the Office of the Securities and Exchange Commission No. Kor Thor. 18/2549 regarding "Net Liquid Capital Ratio - NCR", securities company is required to maintain its net liquid capital at the end of working day not less than Baht 15 million and not less than 7% of general liabilities.

The Company was granted securities business licenses of derivatives agent under the Derivative Act. The Company has to maintain its net liquid capital at the end of working day at least Baht 25 million and at least 7% of general liabilities and assets held as collateral except in case the Company discontinued its derivatives agent business and notified to the Office of the Securities and Exchange Commission, the Company has to maintain its net liquid capital as mentioned in the above paragraph.



Additionally, in accordance with the regulation of Thailand Clearing House Co., Ltd. ("TCH") chapter 300 "Ordinary Members" regarding the "Qualification of Membership", the Ordinary Membership is required to have owners' equity at least Baht 100 million for membership operating especially in derivatives business.

However, as at December 31, 2015 and 2014, the Company is not required to maintain its net liquid capital and equity per those requirements as it was granted by the Office of the Securities and Exchange Commission to temporarily cease its operation on securities and derivative businesses (see Note No.1)

Also, according to the Notification of the Securities and Exchange Commission No. KorKhor. 7/2551, Re: Determination of Paid-Up Registered Capital of Securities Company, the securities company licensed to undertake securities business in the category of securities brokerage, excluding the securities company licensed to undertake securities brokerage of debt securities or investment units, shall have paid-up registered capital of not less than Baht 500 million, effective from January 1, 2012 onwards. The Company has already proceeded accordingly.

Since May 2, 2013, the Company was approved to reactivate its investment advisory service, the Company is required to maintain its net liquid capital according to the Notification of the Securities and Exchange Commission No. Kor Thor. 4/2557 regarding "Ongoing capital adequacy of some specific intermediaries".

However, as at December 31, 2015, the Company is able to maintain its net liquid capital more than the condition.

Subsidiary

Under the Notification of the Office of the Securities and Exchange Commission No. KorNor. 20/2552, regarding "The Capital Adequacy of Management Company", the asset management company has to maintain owners' equity at least Baht 20 million for mutual fund management business, at least Baht 20 million for private fund management business with provident fund and at least Baht 10 million for private fund management business without provident fund management. Under the Notification of the Office of the Securities and Exchange Commission No. ThorNor. 42/2552, regarding "The Responsibility Insurance of Management Company and the Notification for Capital Adequacy of Management Company", the warning level at Baht 30 million for mutual fund management business, the warning level at Baht 30 million for private fund management business with provident fund and the warning level at Baht 15 million for private fund management business without provident fund management. In case the Company cannot maintain the capital adequacy over the warning level, the Company has to report to the Office of the Securities and Exchange Commission including the plan to recover its owners' equity to the warning level.

As at December 31, 2015, the subsidiary's financial statements showed owners' equity amounting of Baht 86.89 million, which is in accordance with the SEC's regulations.

The periods of time from the end of reporting period to the maturity dates of financial instruments as of December 31, 2015 and 2014 are as follows:

	(Unit: Million Baht) CONSOLIDATED FINANCIAL STATEMENTS As at December 31, 2015 Outstanding balances of net financial instruments									
	At call	Within 1 year	1 - 5 years	Over 5 years	Not limit	Non- performing receivables	Total			
Financial assets										
Cash and cash equivalents	405	-	-	-	-	-	405			
Deposit at financial institution	-	26	52	-	-	-	78			
Securities business receivables	-	8	-	-	-	63	71			
Investments - net	-	1,035	84	27	429	-	1,575			
Total	405	1,069	136	27	429	63	2,129			
Financial liabilities										
Securities business payable	-	8	-	-	-	-	8			
Other borrowing	-	970	-	-	-	-	970			
Total	-	978	-	-	-	-	978			

(Unit: Million Baht)

	CONSOLIDATED FINANCIAL STATEMENTS As at December 31, 2014 Outstanding balances of net financial instruments										
	At call	Within 1 year	1 - 5 years	Over 5 years	Not limit	Non- performing receivables	Total				
Financial assets											
Cash and cash equivalents	295	8	-	-	-	-	303				
Deposit at financial institution	-	62	-	-	-	-	62				
Securities business receivables	-	3	-	-	-	63	66				
Investments - net	-	335	-	26	145	-	506				
Total	295	408	-	26	145	63	937				
Financial liabilities											
Securities business payable	-	4	-	-	-	-	4				
Total	-	4	-	-	-	-	4				

(Unit: Million Baht)

SEPARATE FINANCIAL STATEMENTS As at December, 2015

Outstanding balances of ne	t financial instruments

	At call	Within 1 year	1 - 5 years	Over 5 years	Not limit	Non- performing receivables	Total
Financial assets							
Cash and cash equivalents	344	-	-	-	-	-	344
Deposit at financial institution	-	-	52	-	-	-	52
Securities business receivables	-	8	-	-	-	63	71
Investments - net	-	1,035	84	27	426		1,572
Total	344	1,043	136	27	426	63	2,039
Financial liabilities							
Securities business payable	-	8	-	-	-	-	8
Other borrowing	-	970	-	-	-	-	970
Total	-	978	-	-	-	-	978

	As at December, 2014								
	Outstanding balances of net financial instruments								
	At call	Within 1 year	1 - 5 years	Over 5 years	Not limit	Non- performing receivables	Total		
Financial assets									
Cash and cash equivalents	282	-	-	-	-	-	282		
Deposit at financial institution	-	50	-	-	-	-	50		
Securities business receivables	-	3	-	-	-	63	66		
Investments - net	-	335	-	26	145	-	506		
Total	282	388	-	26	145	63	904		
Financial Liabilities									
Securities business payable	-	4	-	-	-	-	4		
Total	-	4	-	-	-	-	4		

(Unit: Million Baht) SEPARATE FINANCIAL STATEMENTS

35.2 Significant financial instruments risk

As at December 31, 2015 and 2014, the Company and its subsidiary have not speculated in or engaged in trading of any off-financial position financial derivatives instruments.

35.2.1 Interest rate risk

Interest rate risk is the risk that the value of a financial instrument will fluctuate due to changes in market interest rates and it will affect the operation results of the Company and its subsidiary and their cash flows:

									(Unit :	: Million Baht)
CONSOLIDATED FINANCIAL STATEMENTS										
As at December 31, 2015										
Outstanding balances of net financial instruments										
Reprising or maturity dates										
	Floating					Non-			Interest ra	te (Percent)
	interest		Within		Over	performing	No		Floating	Fixed
	rate	At call	1 year	1-5 years	5 years	receivables	interest	Total	rate	rate
Financial assets										
Cash and cash equivalents	368	-	-	-	-	-	37	405	0.38 - 1.10	-
Deposit at financial institution	-	-	26	52	-	-	-	78	-	0.90 - 13.00
Securities business receivables	-	-	8	-	-	63	-	71	-	-
Investments - net		-	1,035	84	27		429	1,575	-	-
Total	368	-	1,069	136	27	63	466	2,129		
Financial liabilities										
Securities business payable	-	-	8	-	-	-	-	8	-	-
Other borrowing			970	_	-			970	-	3.40 - 3.60
Total		-	978	_	_	-		978		

CONSOLIDATED FINANCIAL STATEMENTS

As at December 31, 2014

Outstanding balances of net financial instruments

		Uu		-		anciai mstrun	ients			
			1	Reprising o	r maturit	•			.	
	Floating interest		Within		Over	Non- performing	No			te (Percent) Fixed
	rate	At call		1 5 years		receivables	interest	Total	Floating rate	rate
Financial assets	Tate	Attai	i yeai	1-5 years	5 years	receivables	interest	Totai	Tate	Tate
Cash and cash equivalents	280	_	8	_	_	_	15	303	0.60 - 2.25	2.50
Deposit at financial institution	-	_	62	_	_	_	-	62	-	1.25 - 2.75
Securities business receivables		-	3	-	-	63	-	66	-	-
Investments - net	-	-	335	-	26	-	145	506	-	-
Total	280	-	408	-	26	63	160	937		
Financial liabilities										
Securities business payable	-	-	4	-	-	-	-	4	-	-
Total	-	-	4	-	-	-	-	4		
									(Unit :	Million Baht)
			SEPARA	TE FINA	NCIAL S	STATEMENT	S			
				As at Dec	ember 31	, 2015				
		Ou	tstanding	g balances	of net fin:	ancial instrum	ents			
				Repricing o						
	Floating		-	tep:reing o		Non-			Interest ra	te (Percent)
	interest		Within		Over	performing	No		Floating	Fixed
	rate	At call		1-5 years		receivables		Total	rate	rate
Financial assets										
Cash and cash equivalents	315	-	-	-	-	-	29	344	0.38 - 1.10	-
Deposit at financial institution	-	-	-	52	-	-	-	52	-	0.90 - 13.0
Securities business										
receivables	-	-	8	-	-	63	-	71	-	-
Investments - net	-	-	1,035	84	27	_	426	1,572	-	-
Total	315	-	1,043	136	27	63	455	2,039		
Total			1,045							
E I.F. 1 . F. /										
Financial liabilities										
Securities business payable	-	-	8	-	-	-	-	8	-	-
	-	-	8 970	-	-	-		8 970	-	- 3.40 - 3.60

(Unit : Million Baht)

SEPARATE FINANCIAL STATEMENTS

As at December 31, 2014

Repricing or maturity dates

			1	cepticing o	i maturi	ly uales				
	Floating					Non-			Interest rat	e (Percent)
	interest		Within		Over	performing	No		Floating	Fixed
	rate	At call	1 year	1-5 years	5 years	receivables	interest	Total	rate	rate
Financial assets										
Cash and cash equivalents	268	-	-	-	-	-	14	282	0.60 - 2.25	-
Deposit at financial institution	-	-	50	-	-	-	-	50	-	1.25
Securities business										
receivables	-	-	3	-	-	63	-	66	-	-
Investments - net	-	-	335	-	26	-	145	506	-	-
Total	268		388		26	63	159	904		
Financial liabilities										
Securities business payable			4					4	-	-
Total	-		4					4		
Securities business receivables Investments - net Total Financial liabilities Securities business payable	-		3 335 388 4	- 			- 145	66 506 904 4		-

The average yield on average financial asset balances for interests bearing financial instruments are presented in the following table:

			(Unit : Baht)
	CONSOLIDA	TED FINANCIAL ST.	ATEMENTS
		at December 31, 201	5
Financial Instruments	Average balance	Interest income	Average yield
			(Percent)
Financial assets	225 (5(5(2	1 0 50 005	0.02
Cash and cash equivalents	225,656,562	1,859,297	0.82
Deposit at financial institution	85,654,955	4,659,397	5.44
Investment in debt	804,460,190	51,395,648	6.39
Securities business receivables	15,044,156	-	-
Financial liabilities			
Securities business payable	7,573,284	-	-
Other borrowing	496,250,000	16,825,845	3.39
C C			(Unit : Baht)
	CONSOLIDA	TED FINANCIAL ST.	
	As	at December 31, 201	4
Financial Instruments	Average balance	Interest income	Average yield
			(Percent)
Financial assets			
Cash and cash equivalents	325,633,983	6,904,679	2.12
Deposit at financial institution	19,182,768	249,900	1.30
Investment in debt	276,018,865	12,162,192	4.41
Securities business receivables	17,901,638	-	-
Financial liabilities			
Securities business payable	14,446,288	-	-
Securites busiless puyuble	11,110,200		
			(Unit : Baht)
	SEDADAT	E FINANCIAL STAT	EMENTO
	As	at December 31, 201	5
Financial Instruments			5 Average yield
	As	at December 31, 201	5
Financial assets	As Average balance	at December 31, 201 Interest income	5 Average yield (Percent)
Financial assets Cash and cash equivalents	As Average balance 172,788,782	at December 31, 201 Interest income 1,738,317	5 Average yield (Percent) 1.01
Financial assets Cash and cash equivalents Deposit at financial institution	As Average balance 172,788,782 63,816,069	at December 31, 201 Interest income 1,738,317 4,110,505	5 Average yield (Percent) 1.01 6.44
Financial assets Cash and cash equivalents Deposit at financial institution Investment in debt	As Average balance 172,788,782 63,816,069 804,460,190	at December 31, 201 Interest income 1,738,317 4,110,505 51,395,648	5 Average yield (Percent) 1.01 6.44 6.39
Financial assets Cash and cash equivalents Deposit at financial institution	As Average balance 172,788,782 63,816,069	at December 31, 201 Interest income 1,738,317 4,110,505	5 Average yield (Percent) 1.01 6.44
Financial assets Cash and cash equivalents Deposit at financial institution Investment in debt	As Average balance 172,788,782 63,816,069 804,460,190	at December 31, 201 Interest income 1,738,317 4,110,505 51,395,648	5 Average yield (Percent) 1.01 6.44 6.39
Financial assets Cash and cash equivalents Deposit at financial institution Investment in debt Securities business receivables	As Average balance 172,788,782 63,816,069 804,460,190	at December 31, 201 Interest income 1,738,317 4,110,505 51,395,648	5 Average yield (Percent) 1.01 6.44 6.39
Financial assets Cash and cash equivalents Deposit at financial institution Investment in debt Securities business receivables Financial liabilities	As Average balance 172,788,782 63,816,069 804,460,190 15,044,156	at December 31, 201 Interest income 1,738,317 4,110,505 51,395,648	5 Average yield (Percent) 1.01 6.44 6.39
Financial assets Cash and cash equivalents Deposit at financial institution Investment in debt Securities business receivables Financial liabilities Securities business payable	As Average balance 172,788,782 63,816,069 804,460,190 15,044,156 7,573,284	at December 31, 201 Interest income 1,738,317 4,110,505 51,395,648 -	Average yield (Percent) 1.01 6.44 6.39 - - 3.39
Financial assets Cash and cash equivalents Deposit at financial institution Investment in debt Securities business receivables Financial liabilities Securities business payable	As Average balance 172,788,782 63,816,069 804,460,190 15,044,156 7,573,284 496,250,000	at December 31, 201 Interest income 1,738,317 4,110,505 51,395,648 - - 16,825,845	5 Average yield (Percent) 1.01 6.44 6.39 - - 3.39 (Unit : Baht)
Financial assets Cash and cash equivalents Deposit at financial institution Investment in debt Securities business receivables Financial liabilities Securities business payable	As Average balance 172,788,782 63,816,069 804,460,190 15,044,156 7,573,284 496,250,000 SEPARAT	at December 31, 201 Interest income 1,738,317 4,110,505 51,395,648 - - 16,825,845 E FINANCIAL STAT	5 Average yield (Percent) 1.01 6.44 6.39 - 3.39 (Unit : Baht) EMENTS
Financial assets Cash and cash equivalents Deposit at financial institution Investment in debt Securities business receivables Financial liabilities Securities business payable Other borrowing	As Average balance 172,788,782 63,816,069 804,460,190 15,044,156 7,573,284 496,250,000 SEPARATI As	at December 31, 201 Interest income 1,738,317 4,110,505 51,395,648 - 16,825,845 E FINANCIAL STAT at December 31, 201	5 Average yield (Percent) 1.01 6.44 6.39 - - 3.39 (Unit : Baht) EMENTS 4
Financial assets Cash and cash equivalents Deposit at financial institution Investment in debt Securities business receivables Financial liabilities Securities business payable	As Average balance 172,788,782 63,816,069 804,460,190 15,044,156 7,573,284 496,250,000 SEPARAT	at December 31, 201 Interest income 1,738,317 4,110,505 51,395,648 - - 16,825,845 E FINANCIAL STAT	5 Average yield (Percent) 1.01 6.44 6.39 - 3.39 (Unit : Baht) EMENTS 4 Average yield
Financial assets Cash and cash equivalents Deposit at financial institution Investment in debt Securities business receivables Financial liabilities Securities business payable Other borrowing	As Average balance 172,788,782 63,816,069 804,460,190 15,044,156 7,573,284 496,250,000 SEPARATI As	at December 31, 201 Interest income 1,738,317 4,110,505 51,395,648 - 16,825,845 E FINANCIAL STAT at December 31, 201	5 Average yield (Percent) 1.01 6.44 6.39 - - 3.39 (Unit : Baht) EMENTS 4
Financial assets Cash and cash equivalents Deposit at financial institution Investment in debt Securities business receivables Financial liabilities Securities business payable Other borrowing Financial Instruments	As Average balance 172,788,782 63,816,069 804,460,190 15,044,156 7,573,284 496,250,000 SEPARATI As Average balance	at December 31, 201 Interest income 1,738,317 4,110,505 51,395,648 - 16,825,845 E FINANCIAL STATI at December 31, 201 Interest income	5 Average yield (Percent) 1.01 6.44 6.39 - - 3.39 (Unit : Baht) EMENTS 4 Average yield (Percent)
Financial assets Cash and cash equivalents Deposit at financial institution Investment in debt Securities business receivables Financial liabilities Securities business payable Other borrowing Financial Instruments Financial assets Cash and cash equivalents	As Average balance 172,788,782 63,816,069 804,460,190 15,044,156 7,573,284 496,250,000 SEPARATI As Average balance 305,508,926	at December 31, 201 Interest income 1,738,317 4,110,505 51,395,648 - - 16,825,845 E FINANCIAL STATE at December 31, 201 Interest income 6,494,279	5 Average yield (Percent) 1.01 6.44 6.39 - 3.39 (Unit : Baht) EMENTS 4 Average yield (Percent) 2.13
Financial assets Cash and cash equivalents Deposit at financial institution Investment in debt Securities business receivables Financial liabilities Securities business payable Other borrowing Financial Instruments	As Average balance 172,788,782 63,816,069 804,460,190 15,044,156 7,573,284 496,250,000 SEPARATE As Average balance 305,508,926 16,679,652	at December 31, 201 Interest income 1,738,317 4,110,505 51,395,648 - 16,825,845 E FINANCIAL STATE at December 31, 201 Interest income 6,494,279 186,740	5 Average yield (Percent) 1.01 6.44 6.39 - - 3.39 (Unit : Baht) EMENTS 4 Average yield (Percent)
Financial assets Cash and cash equivalents Deposit at financial institution Investment in debt Securities business receivables Financial liabilities Securities business payable Other borrowing Financial Instruments Financial assets Cash and cash equivalents Deposit at financial institution Investment in debt	As Average balance	at December 31, 201 Interest income 1,738,317 4,110,505 51,395,648 - - 16,825,845 E FINANCIAL STATE at December 31, 201 Interest income 6,494,279	5 Average yield (Percent) 1.01 6.44 6.39 - 3.39 (Unit : Baht) EMENTS 4 Average yield (Percent) 2.13 1.12
 Financial assets Cash and cash equivalents Deposit at financial institution Investment in debt Securities business receivables Financial liabilities Securities business payable Other borrowing Financial Instruments Financial assets Cash and cash equivalents Deposit at financial institution Investment in debt Securities business receivables 	As Average balance 172,788,782 63,816,069 804,460,190 15,044,156 7,573,284 496,250,000 SEPARATE As Average balance 305,508,926 16,679,652	at December 31, 201 Interest income 1,738,317 4,110,505 51,395,648 - 16,825,845 E FINANCIAL STATE at December 31, 201 Interest income 6,494,279 186,740	5 Average yield (Percent) 1.01 6.44 6.39 - 3.39 (Unit : Baht) EMENTS 4 Average yield (Percent) 2.13 1.12 4.41
Financial assets Cash and cash equivalents Deposit at financial institution Investment in debt Securities business receivables Financial liabilities Securities business payable Other borrowing Financial Instruments Financial assets Cash and cash equivalents Deposit at financial institution Investment in debt Securities business receivables	As Average balance 172,788,782 63,816,069 804,460,190 15,044,156 7,573,284 496,250,000 SEPARATI As Average balance 305,508,926 16,679,652 276,018,865 17,901,638	at December 31, 201 Interest income 1,738,317 4,110,505 51,395,648 - 16,825,845 E FINANCIAL STATE at December 31, 201 Interest income 6,494,279 186,740	5 Average yield (Percent) 1.01 6.44 6.39 - 3.39 (Unit : Baht) EMENTS 4 Average yield (Percent) 2.13 1.12 4.41
 Financial assets Cash and cash equivalents Deposit at financial institution Investment in debt Securities business receivables Financial liabilities Securities business payable Other borrowing Financial Instruments Financial assets Cash and cash equivalents Deposit at financial institution Investment in debt Securities business receivables 	As Average balance	at December 31, 201 Interest income 1,738,317 4,110,505 51,395,648 - 16,825,845 E FINANCIAL STATE at December 31, 201 Interest income 6,494,279 186,740	5 Average yield (Percent) 1.01 6.44 6.39 - 3.39 (Unit : Baht) EMENTS 4 Average yield (Percent) 2.13 1.12 4.41

35.2.2 Credit risk

SEAMICO

Credit risk is the risk that the party to a financial instrument will fail to fulfill an obligation causing the Company and its subsidiary to incur a financial loss. The financial assets of the Company and its subsidiary are not subject to significant concentration of credit risk. The maximum credit risk exposure is the carrying amount of the financial assets, less provision for losses, as stated in the statements of financial position.

35.2.3 Foreign exchange risk

Foreign currency risk is the risk that the value of a financial instrument will fluctuate because of changes in foreign exchange rates.

The Company expects that there may be an effect from changes in exchange rates resulting from a portion of assets in foreign currencies which are not hedged.

As at December 31, 2015, the Company had un hedged foreign currency - denominated assets as follows:

Asset	Foreign currency		Amount	Exchange rate
			('000)	(Baht per foreign exchange rate) as at December 31, 2015
Certificate of deposit Ordinary shares	Vietnamese	VND	32,000,000	0.0016
EDL-GEN	Lao People's Republic	Democratic LAK	8,325,774	0.0044
AMC III	United States	USD	400	35.9233

35.2.4 Market situation risk

The Company's exposure to market situation risk is the risk that volatility on the Stock Exchange of Thailand and The Thailand Futures Exchange will substantially reduce the value of the Company's investments. However, the Company manages such risk at acceptable levels through risk management policies as well as a risk monitoring function.

35.2.5 Fair value

The fair value disclosures, considerable judgement is necessarily required in estimation of fair value. Accordingly, the estimated fair value presented here in is not necessarily indicative of the amount that could be realized in a current market exchange. The use of different market assumptions and/or estimation methodologies may have a material effect on the estimated fair value. The following methods and assumptions were used by the Company in estimating fair values of financial instruments.



35.2.5.1 Certain financial assets and financial liabilities of the Company are measured at fair value at the end of reporting period. The following table gives information about how the fair values of these financial assets and financial liabilities and determined.

Unit : Baht

Financial assets/	Financial assets/ Fair valu		Fair	Valuation techniques and key inputs
Financial liabilities			value	
	2015	2014	hierarchy	
Financial Assets				
Investments - Net				
Trading securities				
Listed securities	91,221,379	52,397,518	Level 1	Latest bid prices of the last working day
				of the reporting period as quoted on the
	1 005 104 001	221 005 000	T 10	Stock Exchange of Thailand
Debt securities - Bill of exchange	1,035,136,881	331,895,908	Level 2	Discount cash flow by future cash flows
C				are estimated based on forward interest rate
				at the end of the reporting period
Debt securities - Corporate bond	110,951,859	25,980,817	Level 2	Yield rates of the last working day of the
Corporate bond				reporting period as quoted by the Thai
				Bond Market Association
Unit trust	-	2,870,775	Level 2	Net asset value of the last working day of
				the reporting period as announced by the
				Asset Management Company
Available-for-sale securit	ties			
Equity securities	61,607,128	-	Level 1	Latest bid prices of the last working day
				of the reporting period as quoted on the
				Stock Exchange of Thailand and foreign
				stock exchange

Seamico Securities Public Company Limited

Unit : Baht

Financial assets/	Fair value		Fair	Valuation techniques and key inputs	
Financial liabilities	December 31,	December	value		
	2015	31, 2014	hierarchy		
Financial Assets					
Investments - Net					
Trading securities					
Listed securities	87,790,879	52,397,518	Level 1	Latest bid prices of the last working day of the reporting period as quoted on the Stock Exchange of Thailand	
Debt securities - Bill	1,035,136,881	331,895,908	Level 2	Discount cash flow by future cash flows	
of exchange	1,000,100,001	221,020,200	201012	are estimated based on forward interest rate	
				at the end of the reporting period	
Debt securities -	110,951,859	25,980,817	Level 2	Yield rates of the last working day of the	
Corporate bond	,,	,,		reporting period as quoted by the Thai	
				Bond Market Association	
Unit trust	-	2,870,775	Level 2	Net asset value of the last working day of	
		_,,		the reporting period as announced by the	
				Asset Management Company	
Available-for-sale securiti	es			i isooo maaagemeni oo mpany	
Equity securities	61,607,128	-	Level 1	Latest bid prices of the last working day	
Equity securities	01,007,120		201011	of the reporting period as quoted on the	
				Stock Exchange of Thailand and foreign	
				stock exchange	

SEPARATE FINANCIAL STATEMENTS

35.2.5.2 Financial instruments not measured at fair value

Fair value of financial instruments which are not measured at fair value and their fair value hierarchy level classification is summarized as follows:

				Unit : Baht	
	CONSOLIDATED FINANCIAL STATEMENTS				
	As at Decem	ber 31, 2015	Fair value	Valuation techniques	
	Carrying Amount	Fair Value	hierarchy	and key inputs	
	Baht	Baht			
Financial assets					
Cash and cash equivalents	404,702,084	404,702,084	3	Net present value of expected cash inflow	
Deposit at financial	77,631,063	77,490,406			
institution			3	Net present value of expected cash inflow	
Securities and derivatives					
business receivables - net	11,570,101	11,570,101	3	Net present value of expected cash inflow	
General Investment					
Equity securities	276,085,876	276,085,876	3	Net asset value of invested company	
Financial liabilities					
Loan from financial					
institutions	969,504,592	969,504,592	3	Net present value of expected cash outflow	
Securities and derivatives				Net present value of expected	
business payables - net	8,493,954	8,493,954	3	cash outflow	

Unit : Baht

	CONSOLIDATED FINANCIAL STATEMENTS				
	As at Decemb	oer 31, 2014	Fair value	Valuation techniques	
	Carrying	Fair Value	Hierarchy	and key inputs	
	Amount Baht	Baht			
Financial assets					
Cash and cash equivalents	302,602,464	302,602,464	3	Net present value of expected cash inflow	
Deposit at financial					
institution	62,193,218	62,193,218	3	Net present value of expected cash inflow	
Securities and derivatives					
business receivables - net	10,102,377	10,102,377	3	Net present value of expected cash inflow	
General Investment					
Equity securities	93,211,707	93,211,707	3	Net asset value of invested company	
Financial liabilities				1 2	
Securities and derivatives					
business payables - net	4,425,775	4,425,775	3	Net present value of expected cash outflow	

Unit : Baht

	SEPARATE FINANCIAL STATEMENTS			
	As at December 31, 2015		Fair value	Valuation techniques
	Carrying Amount	Fair Value	hierarchy	and key inputs
	Baht	Baht		
Financial assets				
Cash and cash equivalents	343,844,697	343,844,697	3	Net present value of expected cash inflow
Deposit at financial				
institution	52,074,041	51,933,384	3	Net present value of expected cash inflow
Securities and derivatives				
business receivables - net	11,570,101	11,570,101	3	Net present value of expected cash inflow
General Investment				
Equity securities	276,085,876	276,085,876	3	Net asset value of invested company
Financial liabilities				
Loan from financial				
institutions	969,504,592	969,504,592	3	Net present value of expected cash outflow
Securities and derivatives				Net present value of expected
business payables - net	8,493,954	8,493,954	3	cash outflow

Unit : Baht SEPARATE FINANCIAL STATEMENTS As at December 31, 2014 Fair value Valuation techniques Carrying Fair Value Hierarchy and key inputs Amount Baht Baht Financial assets Cash and cash equivalents 281,723,738 281,723,738 3 Net present value of expected cash inflow Deposit at financial institution 50,155,821 50,155,821 3 Net present value of expected cash inflow Securities and derivatives business receivables - net 10,102,377 10,102,377 Net present value of expected 3 cash inflow General Investment Equity securities 93,211,707 93,211,707 3 Net asset value of invested company Financial liabilities Securities and derivatives business payables - net 3 Net present value of expected 4,425,775 4,425,775 cash outflow

36. TRANSFER OF BUSINESS

On May 1, 2009, the Company transferred its business and margin loan accounts to KT ZMICO Securities Co., Ltd., an associated company, in accordance with a partnership plan to develop securities business with Krung Thai Bank Plc. The Company received returns from the transfer of business in the total amount of Baht 500 million. At the end of year 2011, the Company recognized the entire amount of consideration from the transfer of business of Baht 500 million as the associated company was able to generate 3-year cumulative EBITDA from 2009 - 2011 according to the criteria specified in the agreement.

The Company recognized such gain on transfer of business to an associated company as income in the consolidated financial statements according to the shareholding percentage of the third parties in the associated company. The remaining amount was presented as "unrealized gain on transfer of business to an associated company". The Company will realize such "unrealized gain on transfer of business to an associated company" as income when the Company has lower percentage of shareholding in the associated company and when the associated company calculates depreciation or sells such transferred assets to the third parties.

For the year ended December 31, 2015 and 2014, the Company recognized additional gain on transfer of business to the associated company of Baht 0.06 million and Baht 1.73 million, respectively.

As at December 31, 2015 and 2014 the remaining amount unrealized gain on transfer of business to an associated company were Baht 148.40 million and Baht 148.45 million, respectively.

37. APPROVAL OF FINANCIAL STATEMENTS

These financial statements have been approved for issuing by the audit committee and authorized director of the Company on February 26, 2016.

SEAMICO

บริษัทหลักทรัพย์ ซีมิได้ จำกัด (มหาชน) Seamico Securities Public Company Limited

เลขที่ 287 อาการสิเบอร์ตี้สแกวร์ เว้น 18 กนนสีลม เขตบางรัก กรุงเทพมหานคร 10500 โทรศัพท์ : (66-2) 624-6399 โทรสาร : (66-2) 624-6398 287 Liberty Square 18thFloor, Silom Road, Bangrak, Bangkok 10500 Tel : (66-2) 624-6399 Fax : (66-2) 624-6398